


Salina Airport Authority Board of Directors Regular Meeting

July 19, 2023



•••••

Call to order.





¥Ξ	
¥Ξ	

DETERMINE THAT A QUORUM IS PRESENT AND CONFIRM THAT THE MEETING NOTICE HAS BEEN PUBLISHED.

Tod Roberg, Chair

RECOGNITION OF GUESTS.

ADDITIONS TO THE AGENDA AND AGENDA OVERVIEW.

Approval of the minutes of the June 21, 2023 regular board meeting.

Tod Roberg, Chair

• • • • • • • • • • • •

Approval of airport activity, financial reports and ten-year trend analysis for the month ending June 30, 2023

Tim Rogers, A.A.E. Shelli Swanson, C.M.





Key Performance Indicators



For a second month running, June enplanements were down 8% on a year-over-year basis

Traffic

SLN Outbound Passenger Enplanements January 2021 to June 2023 2021 ■ 2022 ■ 2023 ● 2023 vs. 2022 Change 18,420 17,963 -31% -20% -34% -23% -8% \mathbb{N} 1,388 2032 1,903 1,109 1,859 1,967 1,739 1,900 _____1,539 |,998 1,431 45 7,636 887 914 2021 2022 2023 MAR JUN AUG SEP DEC JAN FEB APR MAY JUL OCT NOV SLN <u>Roundtrip</u> Passenger Enplanements January 2021 to June 2023 2021 ■ 2022 ■ 2023 • 2023 vs. 2022 Change 36,536 35,554 -25% -31% -20% -35% -23% -23% 4,654 • 3,888 2,640 3,967 2587 3,918 2,842 3,902 3,588 3,738 2,959 2,459 ,645 14,123 . 80 00 2021 2022 2023 **FEB** MAR APR MAY JUN JUL AUG SEP OCT DEC JAN NOV



Source: Jan 2021 – Mar 2023 – US Department of Transportation Apr - Jun 2023 – SkyWest

Page 7

Load Factor declined 6 points year-over-year on the back of Traffic a 35% decrease in capacity SLN <u>Outbound</u> Operated Capacity **SLN Load Factor** June 2023 vs. June 2022 June 2023, May 2023, June 2022 Departures Seats 62% 56% 4,550 2,950 -6 pts 91 59 -35% ■ JUNE 2022 ■ JUNE 2023 **JUNE 2022 MAY 2023 JUNE 2023**

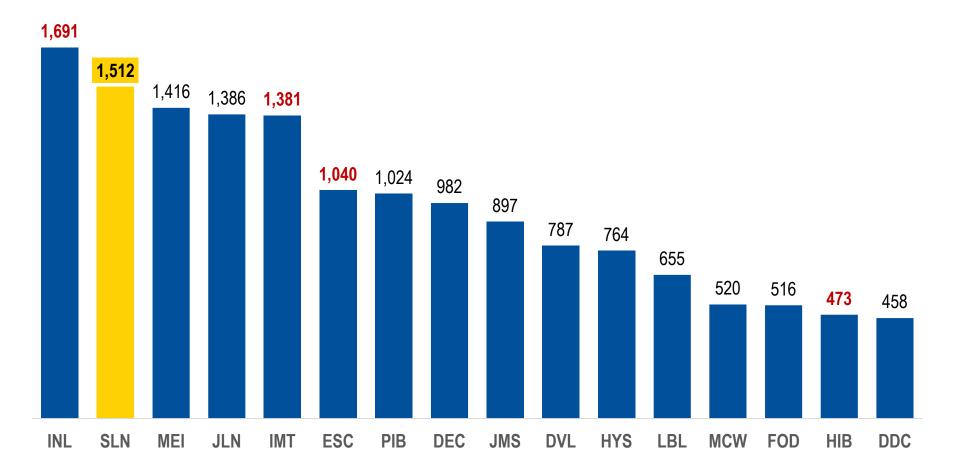


Page 8

Traffic

SLN is SkyWest's best performing tagged United Express market, and second-best performer overall

TSA Throughput in SkyWest Tagged Prorate Markets June 04 through July 01, 2023 (Latest Four Weeks of Data)



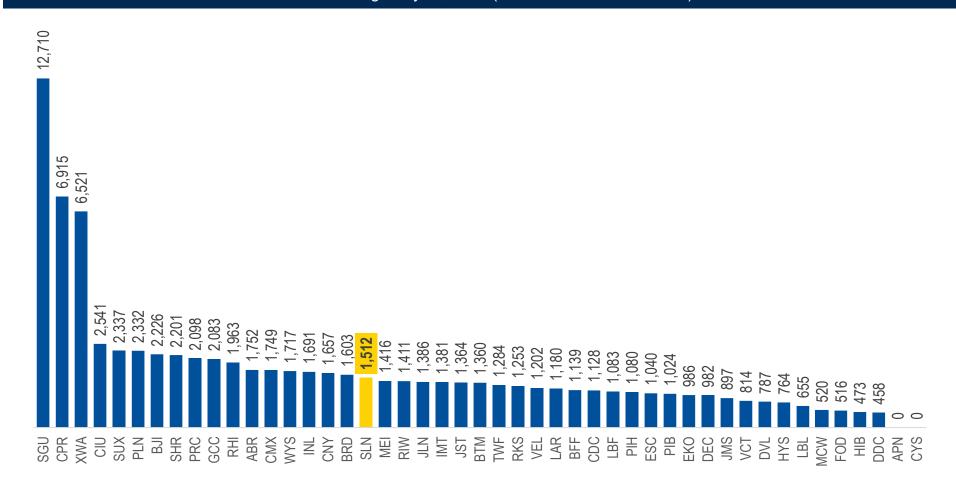
ArkS[×]ar

Page 9

Traffic

Viewed against all prorate markets in the four-week period shown, SLN recorded 1,512 TSA screenings, placing it 18th of the 47 prorate markets, or in the second quartile

TSA Throughput in SkyWest Prorate Markets June 04 through July 01, 2023 (Latest Four Weeks of Data)





Traffic

Despite the tag, SLN is up 13% vs. the same four weeks in pre-pandemic 2019, making it one of just 16 SkyWest prorate markets that showed improvement

Change in TSA Throughput in SkyWest Prorate Markets June 04 through July 01, 2023 (Latest Four Weeks of Data) vs. Same Four Weeks in 2019

	63 52.6 38.3° 38.3° 38.3° 38.3° 38.3° 20.9% 17.7% 13.0% 17.7% 15.7%		410.0%	134.0% 100 0%	8%	%	%	%	%																																						
--	--	--	--------	------------------	----	---	---	---	---	--	--	--	--	--	--	--	--	--	--	--	--	--	--	--	--	--	--	--	--	--	--	--	--	--	--	--	--	--	--	--	--	--	--	--	--	--	--



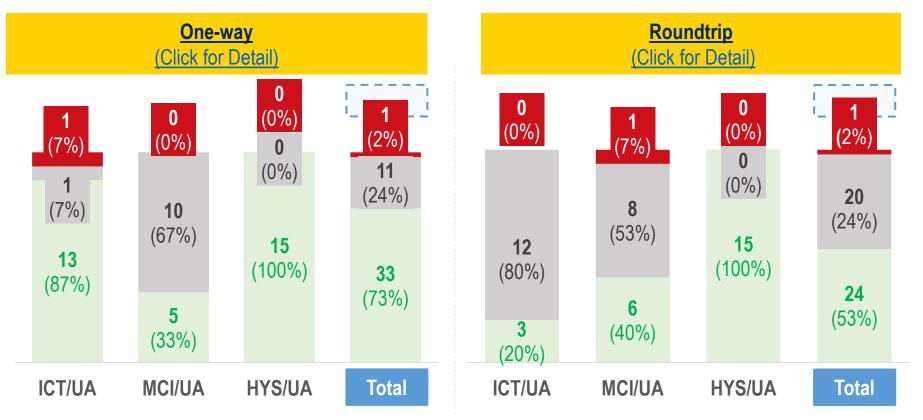
73% of the one-way fares and 53% of roundtrip fares were lower from SLN when compared to UA at ICT, MCI and HYS

Top Market Fares Differential Summary Comparisons to Wichita, Kansas City and Hays Airports

Number of Fares Lower from SLN

Number of Fares Within \$75 Each Way of SLN

Number of Fares More than \$75 Each Way of SLN





Fares

SLN to DEN Roundtrip Fare Calendar September 2023 as of July 06, 2023

		<	Sep 1 - 30, 202	3 >		Flexible calendar	+/- 3-day matrix
	Sun	Mon	Tue	Wed	Thu	Fri	Sat
27		28	29	30	31	1 from \$180 Lowest	2 from \$180 Lowest
3	from \$180 Lowest	4 from \$180 Lowest	5 from \$180 Lowest	6 from \$180 Lowest	7 from \$180 Lowest	8 from \$180 Lowest	9 from \$180 Lowest
10	from \$180 Lowest	11 from \$180 Lowest	12 from \$180 Lowest	13 from \$180 Lowest	14 from \$180 Lowest	15 from \$180 Lowest	16 from \$180 Lowest
17	from \$180 Lowest	18 from \$180 Lowest	19 from \$180 Lowest	20 from \$180 Lowest	²¹ from \$201	22 from \$180 Lowest	23 from \$180 Lowest
24	from \$180 Lowest	25 from \$180 Lowest	26 from \$180 Lowest	27 from \$180 Lowest	28 from \$180 Lowest	29 from \$180 Lowest	30 from \$180 Lowest



Fares

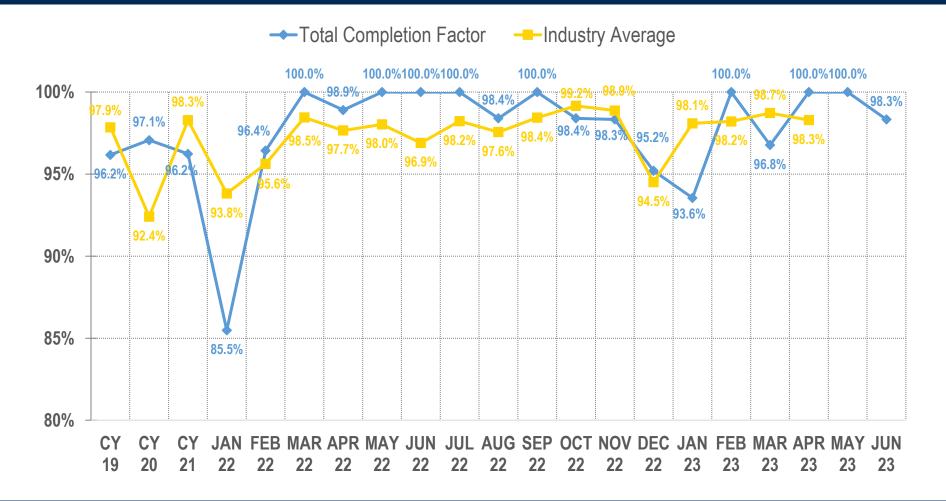
SLN to ORD Roundtrip Fare Calendar September 2023 as of July 06, 2023

		<	Sep 1 - 30, 20)23 >		Flexible calendar	+/- 3-day matrix
	Sun	Mon	Tue	Wed	Thu	Fri	Sat
27		28	29	30	31	1 from \$209	2 from \$180 Lowest
3	from \$202	4 from \$209	5 from \$180 Lowest	6 from \$180 Lowest	7 from \$180 Lowest	8 from \$180 Lowest	9 from \$180 Lowest
10	from \$180 Lowest	11 from \$180 Lowest	12 from \$180 Lowest	13 from \$180 Lowest	14 from \$180 Lowest	15 from \$180 Lowest	16 from \$180 Lowest
17	from \$180 Lowest	18 from \$180 Lowest	19 from \$180 Lowest	20 from \$180 Lowest	21 from \$180 Lowest	22 from \$180 Lowest	23 from \$180 Lowest
24	from \$180 Lowest	25 from \$180 Lowest	26 from \$180 Lowest	27 from \$180 Lowest	28 from \$180 Lowest	²⁹ from \$202	30 from \$180 Lowest





Total Completion Factor (Including Weather) at SLN



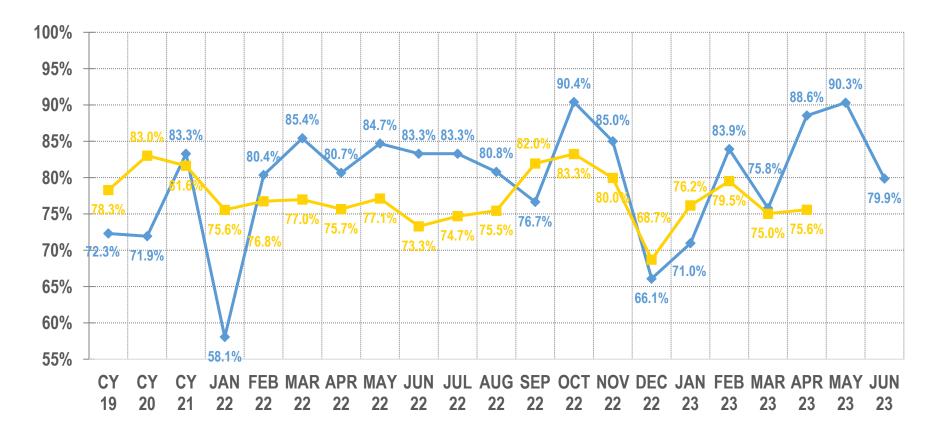


Operations

80% of arrivals were within 14 minutes of the schedule in June

On-Time Arrivals at SLN (within 14 Minutes)







Schedule Correction

Comparison of **Connecting Pairs** Old Schedule, New Schedule Before "Fix", and New Schedule After "Fix"

Working with United, ArkStar has increased the connect window from 4 to 6 hours for travel involving SLN and HYS. As a result, the new schedule with earlier departure to DEN now connects to 12 more unique pairs than the old schedule. The issue with connectivity specifically West Coast markets has been rectified with the exception of Santa Ana, CA (SNA)

New Sc (Before		
Window		
Total L		
Ра		
9	3	
ABE	ICT	
ALB	IND	
ATL	JAX	
ATW	LBF	
AUS	LEX	
AVL	LGA	
AVP	LIT	
BDL	LNK	
BHM	MBS	
BNA	MCI	
BOS	MCO	
BTV	MDT	
BUF	MEM	
BWI	MKE	
CAE	MLI	
CAK	MSN	
CHA	MSP	
CHS	MSY	
CID	OKC	
CLE	OMA	
CLT	ORD	
CMH	ORF	
CMX COS	PHL PIA	
CPR CRW	PIT PVD	
CVG	PWM	
DAY	RAP	
DAT	RDU	
DEN	RIC	
DEN	ROA	
DLH	SAT	1
DSM	SBN	
DTW	SCE	
EWR	SDF	
FAR	SGF	
FNT	SLC	1
FSD	STL	1
FWA	SYR	
GRB	TPA	1
GRR	TUL	1
GSO	TYS	1
GSP	XNA	
HNL	YOW	
HSV	YUL	
IAD	YYZ	
IAH		

New	Sche	dule			
(Afi	ter Conr	lect		Old Sc	hedule
Wind	dow Cha	inge)			
Tota	al Uni	aue		Total L	Jnique
	Pairs	1			irs
	112			1(
	-			-	
ABE	FRA	PDX		FAR	GSP ORF
ALB	FSD	PHL		LHR SFO	PHL
ATL	FWA	PHX		SGF	CAE
ATW	GEG	PIA		COS	RSW
AUS	GRB	PIT		ASE	ABE
AVL	GRR	PVD		SAT	RIC
AVP	GRU	PWM		SGU	SYR
BDL	GSO	RAP		OKC SLC	MDT BUF
BHM	GSP	RDU		TUL	CHS
BNA	HNL	RIC		PDX	CLE
BOS	HSV	RNO		LAS	CLT
	IAD	-		RAP	PWM
BTV		ROA		DFW	ATW
BUF	IAH	ROC		AUS	FRA
BWI	ICT	RSW		ICT	YOW
CAE	IND	SAN		MCI SAN	RDU
CAK	JAX	SAT		DSM	ALB BOS
CHA	LAS	SBN		MSP	BDL
CHS	LAX	SCE		OMA	BWI
CID	LBF	SDF	1	STL	CAK
CLE	LEX	SEA	1	SEA	ATL
CLT	LGA	SFO	1	IAH	PIT
СМН	LHR	SGF		ORD LAX	YYZ SCE
CMX	LIT	SLC		XWA	CMX
COS	LNK	SMF		SMF	LIT
CPR	MBS	STL		BHM	YVR
CRW	MCI	SYR		DTW	TYS
	-			IND	LNK
CVG	мсо	TLV		LGA	DLH
DAY	MDT	TPA		TPA BTV	JAX SDF
DCA	MEM	TUL		DAY	MEM
DEN	MKE	TVC		PVD	AVL
DFW	MLI	TYS		YUL	CID
DLH	MSN	XNA		DEN	XNA
DSM	MSP	YOW		HPN	CHA
DTW	MSY	YUL	1	GRR	PHX
EWR	ОКС	YVR	1	ROA GSO	MSY MLI
FAR	OMA	YYZ	1	DCA	PIA
FAT	ORD			IAD	FNT
FNT	ORF			SBN	GRB
FINI	UKF	I		AVP	SNA
				MCO	FAT
				BNA	FSD
				CMH	HSV

CVG

MBS

EWR

MKE

MSN

	Sum	mary	
Gained Unique	Maint	ained	Lost Unique
Pairs	Uniqu	e Pairs	Pairs
12		00	5
CPR	ABE	LGA	ASE
CRW	ALB	LHR	SGU
FWA	ATL	LIT	XWA
GEG	ATW	LNK	HPN
GRU	AUS	MBS	SNA
HNL	AVL	MCI	
LBF	AVP	MCO	
LEX	BDL	MDT	
RNO	BHM	MEM	
ROC	BNA	MKE	
TLV	BOS	MLI	
TVC	BTV	MSN	
	BUF	MSP	
	BWI	MSY	
	CAE	OKC	
	CAK	OMA	
	CHA	ORD	
	CHS	ORF	
	CID	PDX	
	CLE	PHL	
	CLT	PHX	
	CMH	PIA	
	CMX	PIT	
	COS	PVD	
	CVG	PWM	
	DAY	RAP	
	DCA	RDU	
	DEN	RIC	
	DFW	ROA	
	DLH	RSW	
	DSM	SAN	
	DTW	SAT	
	EWR	SBN	
	FAR	SCE	
	FAT	SDF	
	FNT	SEA	
	FRA	SFO	
	FSD	SGF	
	GRB	SLC	
	GRR	SMF	
	GSO	STL	
	GSP	SYR	
	HSV	TPA	
	IAD	TUL	
	IAH	TYS	
	ICT	XNA	
	IND	YOW	
	JAX	YUL	
	LAS	YVR	
	LAS LAX	YVR YYZ	



JUNE 2023

FINANCIAL STATEMENTS



JUNE 2023

FINANCIAL STATEMENTS

<u>Moody's Credit Opinion -</u> Salina Airport Authority, KS / <u>8 May 2023</u>

Salina Airport Authority Statement of Net Position Prev Year Comparison

As of June 30, 2023

	Jun 30, 23	May 31, 23	\$ Change	Jun 30, 22	\$ Change	% Change
ASSETS						
Current Assets						
Total Checking/Savings	13,982,588	4,894,692	9,087,896	6,132,201	7,850,387	128%
Total Accounts Receivable	119,459	116,390	3,069	222,672	-103,213	-46%
Total Other Current Assets	1,396,290	1,413,152	-16,862	1, 4 99,825	-103,535	-7%
Total Current Assets	15,498,337	6,424,234	9,074,103	7,854,698	7,643,639	97%
Total Fixed Assets	48,529,232	48,549,282	-20,050	44,078,279	4,450,953	10%
Total Other Assets TOTAL ASSETS	4,157,749 68,185,318	4,157,749 59,131,265	0 9,054,053	4,416,660 56,349,637	-258,911 11,835,681	-6% 21%
LIABILITIES & EQUITY						
Liabilities						
Total Current Liabilities	376,487	10,821,884	-10,445,397	3,554,576	-3,178,089	-89%
Total Long Term Liabilities	41,168,163	21,543,943	19,624,220	28,955,451	12,212,712	42%
Total Liabilities	41,544,650	32,365,827	9,178,823	32,510,027	9,034,623	28%
Total Equity	26,640,667	26,765,438	-124,771	23,839,610	2,801,057	12%
TOTAL LIABILITIES & EQUITY	68,185,317	59, <mark>131,2</mark> 65	9,054,052	56,349,637	11,835,680	21%

07/14/2023

Salina Airport Authority Profit & Loss Prev Year Comparison

12:37 PM

07/14/2023

January through June 2023

Accrual Basis

	Jan - Jun 23	Jan - Jun 22	\$ Change	% Change
Ordinary Income/Expense				
Income				
Total Airfield revenue	667,363	683,764	-16,401	-2%
Total Building and land rent	921,469	871,768	49,701	6%
Total Other revenue	59,226	69,134	-9,908	-14%
Total Income	1,648,058	1,624,666	23,392	1%
Gross Income	1,648,058	1,624,666	23,392	1%
Expense				
Total Administrative expenses	916,449	893,745	22,704	3%
Total Maintenance expenses	514,036	574,724	-60,688	-11%
Total Expense	1,430,485	1,468,469	-37,984	-3%
Net Ordinary Income	217,573	156,197	61,376	39%
Other Income/Expense				
Total Other Income	1,742,142	2,538,914	-796,772	-31%
Total Other Expense	1,928,096	1,777,366	150,730	8%
Net Other Income	-185,954	761,548	-947,502	-124%
Income	31,619	917,745	-886,126	-97%

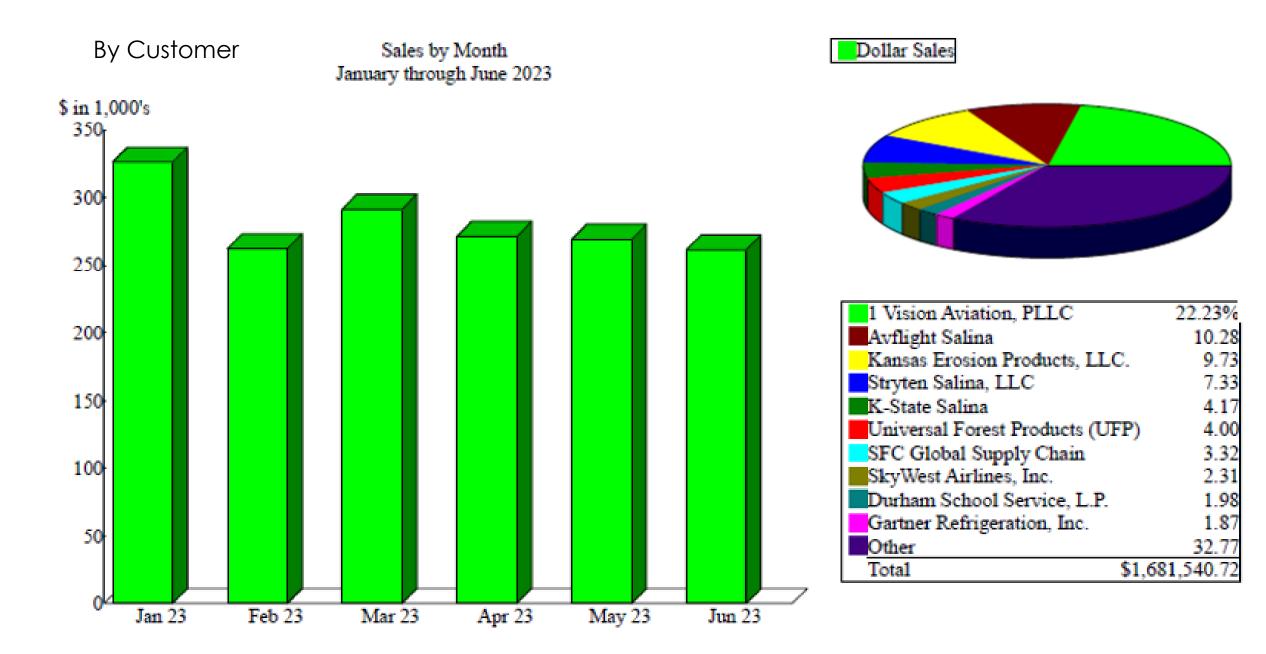
Salina Airport Authority Capital Additions Budget vs. Actual

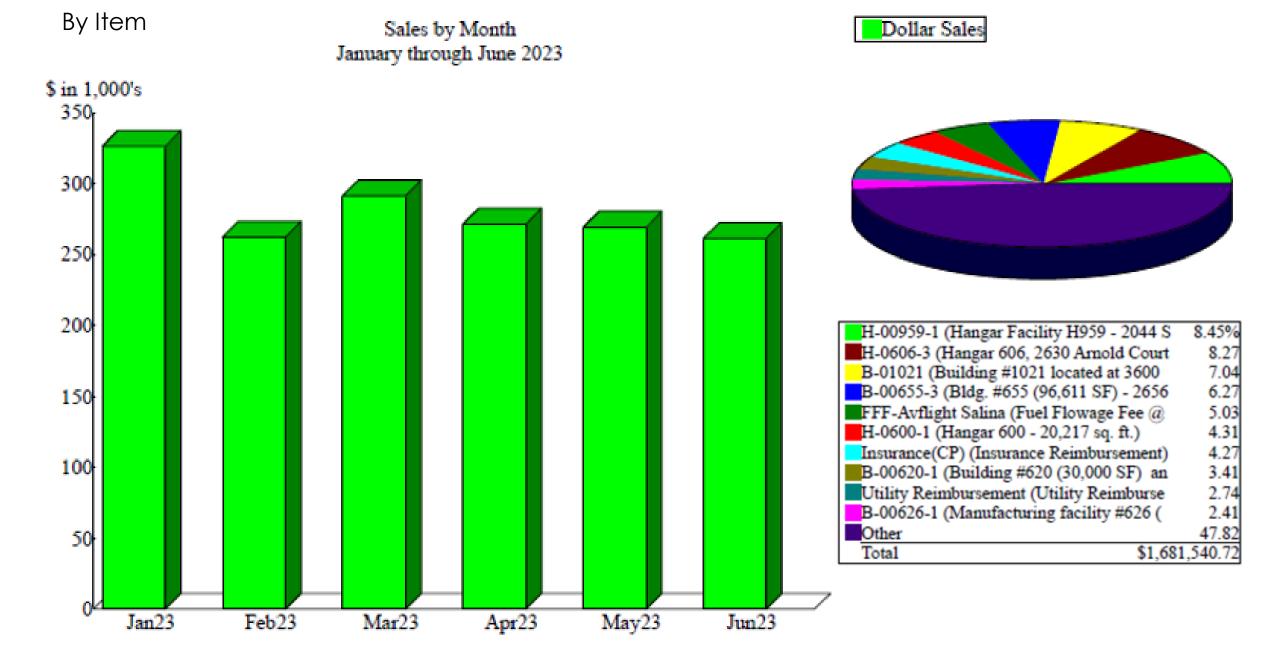
As of June 30, 2023

1:05 PM 07/14/2023

Accrual Basis

	June 23	Jan - June 23	Annual Budget	+/- Annual Budget	% of Annual Budget
ASSETS					
Fixed Assets					
Fixed assets at cost					
Total Airfeld	83,030	640,231	14,535,804	-13,895,573	4%
Total Buildings & Improvements	145,189	772,614	5,315,000	-4,542,386	15%
Total Equipment	1,732	10,782	147,500	-136,718	7%
Total Land	0	1,955	35,000	-33,045	6%
Total Fixed assets at cost	229,951	1,425,582	20,033,304	-18,607,722	7%





Review and consideration of air carrier, Essential Air Service (EAS) Program proposals submitted to the USDOT

Tim Rogers, A.A.E.

- ★ Safety
- ★ Trust
- ★ Adaptability
- ★ Rooted in Community
- ★ Success





SALINA CITY COMMISSION REGULAR MEETING AGENDA CITY-COUNTY BUILDING, 300 W. ASH, ROOM 107 SALINA, KANSAS JULY 17, 2023 4:00 P.M.

- 1. CALL TO ORDER a. Mayor request staff confirmation that the Kansas Open Meeting Act required notice has been properly provided.
 - b. Roll call.
- 2. PLEDGE OF ALLEGIANCE AND MOMENT OF SILENCE
- 3. AWARDS AND PROCLAMATIONS
- 4. PUBLIC HEARINGS AND ITEMS SCHEDULED FOR A CERTAIN TIME
- 5. CONSENT AGENDA
 - (5.1) Approve the minutes of the meeting of July 10, 2023.
 - (5.2) Award the bid for project number 23018A, 2023 Minor Concrete Pavement Repair for \$96,428.90 with a 5% (\$4,821.45) construction contingency for a total project authorization not to exceed \$101,250.35 and authorizing the City Manager to execute a contract with Morgan Brothers Construction of La Crosse, Kansas, upon fulfillment of all prerequisites under the bid documents.

6. ADMINISTRATION

- (6.1) Approve Ordinance No. 23-11162, on second reading, changing the zoning district classification of a 12.64 acre tract of land located on the east side of North Ohio Street from C-7 (Highway Commercial) and A-1 (Agricultural) to I-2 (Light Industrial) to allow a utility company/contractor to relocate to the former Harley-Davidson dealership site.
- (6.2) Authorize publication of the Notice of Budget Hearing for the 2024 budget which sets August 28, 2023 as the date for public hearing to exceed the Revenue Neutral Rate and the date for public hearing on the 2024 budget, and establishes the maximum limits of the 2024 budget.
- (6.3) Consider bids received for project number 23006, 2023 Broadway Medians.
- (6.4) USDOT Essential Air Service Request for Proposals Response Community Comment Letter Authorization.
- 7. DEVELOPMENT BUSINESS
- 8. OTHER BUSINESS
- 9. CITIZENS FORUM
- 10. ADJOURNMENT

CITY OF SALINA REQUEST FOR CITY COMMISSION ACTION



CITY OF SALINA

REQUEST FOR CITY COMMISSION ACTION

DATE	TIME
17/2023	4:00 P.M.

AGENDA SECTION	6	ORIGINATING DEPARTMENT: City Manager's Office	FISCAL APPROVAL: BY:
TEM NO: Page 1	4	BY: Mike Schrage, City Manager	FINAL APPROVAL:

ITEM: USDOT Essential Air Service Request for Proposals Response Community Comment Letter Authorization

BACKGROUND:

The following background information has been provided by Tim Rogers, Salina Airport Authority Executive Director. Mr. Rogers will be in attendance at the City Commission meeting to make a presentation and respond to questions from the City Commission and the public.

Scheduled air service for Salina and Saline County is partially funded by the USDOT Essential Air Service (EAS) Program. EAS Program funding meets an airline's gap between revenue and expenses at a community. The EAS Program does not require a local match. Salina has been eligible for EAS Program subsidy since the early 1980s. An EAS Program subsidy contract is between the USDOT and the selected air carrier. An air carrier selection is the result of airline responses to an RFP issued by the USDOT. Air carrier proposals received by the USDOT are shared with the community and each community has an opportunity to comment on the proposals. USDOT takes community comments into consideration before making an air carrier selection. Funding for an EAS contract comes directly from the USDOT to the selected air carrier per a contract between the USDOT and the airline.

SkyWest Airlines has been providing scheduled, United Express air service at the Salina Regional Airport since April 2018. The airline's current contract with the USDOT is for daily flights to/from Denver and Chicago at an annual subsidy rate of \$3,310,166. The current, multi-year contract is scheduled to expire on September 30, 2023.

It is worth noting that the USDOT and EAS Program air carriers have had difficulty with the airline proposal process due to the ongoing, national pilot shortage. For several EAS communities, the USDOT has not received proposals for either continued service or replacement service due to lack of pilots.

In advance of the expiration of the SkyWest contract the USDOT requested proposals from interested air carriers for a new Salina EAS program contract. Air carrier proposals were due on July 6, 2023. The USDOT received proposals from SkyWest Charter (a new SkyWest airlines subsidiary) and Denver Air Connection. The proposals are attached.

The USDOT indicated that both the SkyWest Charter and the Denver Air Connection proposals are not acceptable as presented. The SkyWest Charter proposal is not acceptable since the SkyWest subsidiary has yet to receive a final air carrier fitness determination by the USDOT. The SkyWest Charter application for operating authority is expected to be approved by the end of this calendar year. Other than the lack of final USDOT operating authority, the SkyWest Charter proposal meets community needs and requirements for scheduled air service.

AGENDA SECTION	ORIGINATING DEPARTMENT:	FISCAL APPROVAL
NO:		BY:
ITEM	City Manager's Office	FINAL APPROVAL:
NO: Page 2	BY: Mike Schrage, City Manager	BY:

The Denver Air Connection proposal is not acceptable since it is contingent on a July 1, 2024, start date. A replacement air carrier is expected to start service with 3 months after selection. Also, the Denver Air Connection per passenger subsidy would be \$380 which would be greater than the statutory, eligibility limit of \$200 per passenger.

Since the proposals received are not viable, the USDOT will schedule a new date for Salina proposals. The new proposal due date will probably be in January 2024. In the meantime, SkyWest will continue to operate daily United Express flights per a contract extension.

As you may recall, The City, County and Airport Authority have approved funding to establish a SkyWest Charter overnight maintenance hub at the Salina Airport. The local incentive is contingent on SkyWest Charter being selected for the next multi-year USDOT EAS contract to serve Salina.

The enclosed draft of a community comment letter is an appropriate response to the recently completed proposal process. Community comments from the city commission is a key component in the USDOT's air carrier selection process. The community response has been coordinated with the USDOT EAS Program staff and is consistent with their assessment of the proposals.

FISCAL NOTE:

There is not direct fiscal impact to the City of Salina related to this action item.

COMMISSION ACTION OR RECOMMENDED ACTION:

Staff has identified the following options for the City Commission's consideration:

- 1.) Authorize the Mayor to execute the attached community comment letter as presented. 2.) Authorize the Mayor to execute the attached community comment letter with amendments as the City Commission deems appropriate.
- 3.) Postpone consideration of the attached community comment letter to a specified date and time and provide staff direction regarding additional information, amendments or public comment processes the City Commission would like to request for their further consideration.
- 4.) Take no action resulting in a community comment letter not being submitted by the City of Salina on behalf of the community.

Staff recommends Option #1.

CC: Tim Rogers, Salina Airport Authority Executive Director



SNC

July 6, 2023

Michael Martin United States Department of Transportation Office of Aviation Analysis 1200 New Jersey Ave SE Washington, DC 20590

SkyWest Charter's Essential Air Service Proposal for Salina, KS Docket DOT-OST-2002-11376

Dear Mr. Martin:

SkyWest Charter, LLC (SWC) welcomes the opportunity to provide subsidized essential air service to the Salina (SLN) community for a two-year term contingent upon the approval of SWC's Commuter Authority application which is currently pending before USDOT.

Service will be provided on 30-seat CRJ200 jet aircraft and conducted as 14 CFR Part 380 public charters with 6 weekly round trips serving Denver International Airport (DEN) and 6 weekly round trips serving Chicago O'Hare (ORD). Flights will be operated under an agreement with United Airlines. All flights will be timed to depart and arrive DEN and ORD to facilitate seamless connections to United's network.

SWC will work closely with USDOT and the community on the necessary EAS waivers for the implementation of SWC service as described above.

Thank you for your consideration.

Brad Link Director of Operations SkyWest Charter, LLC

SNC						
SkyWest Charter						
Essential Air Service Bid						
7/6/2023						
		ORD		DEN		SLN
		SLN		SLN		
Number of round trips per week		6		6		12
Aircraft type		CRJ-30 Seat	CI	RJ-30 Seat	0	RJ-30 Sea
Passenger Revenue						
Passengers		15,912		15,912		31,824
Average fare		110.00	\$	106.00	\$	108.00
Revenue	s	1,750,320	\$ 1,	686,672	\$ 3,	436,992
Block Time						
Trip block time (minutes)		114		90		102
Total scheduled block time		1.186		936		2.122
Total completed block time		1.150		908		2,058
RPMS						
Passengers		15,912		15,912		31,824
Stage length	_	559		383		471
Total RPMs		8,894,808	6,	094,296	14,	989,104
ASMs						
Scheduled departures		624		624		1,248
Competed departures		605		605		1,211
Stage length		559		383		471
Available Seats		30		30		30
Total ASMs		10,464,480	7,	169,760	17,	634,240
Revenue	s					
Revenue	5	1,750,320	\$ 1,	586,672	\$ 3,	436,992
Marketing Costs	s	10,000	\$	10,000	\$	20,000
Direct operating expenses	\$	3,297,737	\$ 2,1	548,552	\$ 5,	946,290
Departure related	\$	1,497,771	\$ 1,	497,771	\$ 2,	995,543
ASM related	\$	97,529	\$	66,822	\$	164,351
Total expenses	\$	4,903,038	\$ 4,	223,146	\$ 9,	126,184
Operating income (loss)	s	(3.152.718)	612	536.474)	0.00	,689,192)
operating income (ross)	5	(3,132,710)	\$ (z,	330,474)	2(3	,069,192)
5% profit margin	5	245,152	\$	211,157	s	456,309
Annual subsidy requirement	\$	3,397,870	\$ 2,	747,631	\$ 6,	145,501
Masthe fabrick anto an						
Effective Subsidy rate per unit Subsidy per trip	s	5.614	s	4.530		6.033
	ş		s	4,539	s	5,077
Subsidy per passenger		214	2	173	5	193

July 17, 2023

Mr. Michael Martin United States Department of Transportation Essential Air Service (EAS) Program 1200 New Jersey Avenue, SE Washington, DC 20590 Via: Email to <u>Michael.F.Martin@dot.gov</u>

Re: DOT-OST-2002-11376, Salina Community Comments Concerning Air Carrier Proposals

Dear Mr. Martin:

The Salina City Commission has reviewed the July 6, 2023, EAS Program proposals submitted by SkyWest Charter (SWC) and Denver Air Connection (DAC) to the USDOT for subsidized air service at the Salina Regional Airport (SLN). The community appreciates the interest that both air carriers expressed in serving Salina, but both proposals are determined to be not viable.

The Denver Air Connection proposal states that the airline would not be able to start service until July 1, 2024. Delaying the start of DAC flights until July 1, 2024, is an unreasonable contingency and indicates that the air carrier lacks the resources currently to start new EAS contract flights.

An additional community concern is the fact that a DAC EAS contract at \$9.475M would result in a per passenger subsidy rate of \$380. The current statutory per passenger subsidy cap for SLN is \$200 per passenger. The community is not willing to recommend the selection of an air carrier that would place Salina at risk of losing EAS Program eligibility.

The SkyWest Charter proposal is not viable since the airline has yet to receive USDOT, Part 135 commuter authority. The SWC proposal does meet Salina, Saline County and North Central Kansas air service needs. If SWC had the required USDOT fitness operating authority the community preference would be for the SWC proposal.

Since both the DAC and SWC proposals are not viable for further consideration, the Salina community requests that the USDOT schedule a new date for air carrier proposals. The community further recommends that the current contract with SkyWest Airlines operating as United Express be extended through the next request for SLN proposals.

Respectively submitted,

DenverAir

July 6, 2023

Todd M. Homan, Director United States Department of Transportation Office of Aviation Analysis 1200 New Jersey Ave SE Washington, D.C. 20590

> Re: Response to Order 2022-3-8/Proposal to Provide Essential Air Service at Salina, Kansas Via e-mail to: EAS@dot.gov and Kevin.Schlemmer@dot.gov

Dear Mr. Homan,

Attached is Denver Air Connection's proposal to provide air service at Salina, Kansas to Denver International Airport (DEN) and Chicago O'Hare International Airport (ORD) or Dallas Fort Worth International Airport (DFW).

If we are selected, we will provide vital support to the regional economy with scheduled passenger service on our safe and reliable 30-seat Dornier Jet and 50-seat Embrare EMB-145 aircraft with service and schedules tailored to the community's needs.

Our reliable service will provide the Salina region with options to access the world's most comprehensive route network of United Airlines, American Airlines, and other major carries through Denver International and Chicago O'Hate International or Dallis Fort Worth International. Our service is dedicated to the community to ensure seat availability and direct flights to and from Denver with an option to include Chicago or Dallas. The communities we service praise our excellent completion rates and on-time performance rate.

As directed by the RFP, we will offer the Salina community 12 non-stop round-trip flights per week for a new 2 term with a 4 year option. Service scheduled to begin on July 1, 2024. We will work closely with local leadership to set a schedule that balances operationa and regulatory needs with community desires and connectivity to the national transportation system. Deriver Air Connection believes this proposal meets the needs of the community and provides the best overall option for air service to the Salina community with reliable connectivity at Deriver, Colorado and Chicago, Illinois or Dallas, Texas.

Thank you for your consideration.

Marcus Hesting, Director of Finance

Director of Finance Denver Air Connection 13252 E. Control Tower KI / Englewood Colorado 80112 / O: 303.768.9626 / M: 720.635.5903 mhesting@keyelimeair.com / denverairconnection.com

l is for a two-year term with a four-ye	ar option.	
Denver Air Connection	Option 1	Option 2
Essential Air Service Bid	DEN	DEN-6, ORD or DFW-6
ERJ145 / 328Jet round trips / week	12	12 (6 RT Each)
Aircraft Data	ERJ145/328Jet	ERU145/328Jet
Nock Hours	1.753	2.003
Available Seats	62,400	62,400
Load Factor	37%	40%
Passenger Revenue		
Passengers	23.088	24,960
Average Fare	99.00	99.00
Revenue	2,285,712	2,471,040
Expenses		
Aircraft Lease	858,000	858.000
Crew Cost	1,900,734	1,900,734
Maintenance	997.521	1,136,173
Insurance	667,200	667,200
Overhead Facilities/Supplies/Staff	1.152.000	1,152,000
DEN Operating Expense	444,818	296,505
ORD/DFW Operating Expense		636.316
SLN Operating Expense	444,044	444,044
Deice, Catering and Misc.	163,440	172,800
Marketing	20,000	20,000
Set-Up	20,000	20,000
Fuel Cost	3,564,288	4,073,472
Total Expense	10,232,045	11,377,244
Annual Subsidy Requirement		
Operating Income	(7,946,333)	(8,906,204)
Profit (5%)	511,602	568,862
Total Subsidy	8,457,935	9,475,066
Effective Subsidy Rates		
Subsidy per Trip (97% completion)	6,987	7,827
Subsidy per Passenger	366	380
6% Annual subsidy increase		

2022 Annual Comprehensive Financial Report Presentation

Shelli Swanson, C.M.

- ★ Safety
- ★ Trust
- ★ Adaptability
- ★ Rooted in Community
- ★ Success




COMPREHENSIVE ANNUAL FINANCIAL REPORT

SALINA AIRPORT AUTHORITY A Component Unit of the City of Salina, Kansas For the Fis cal Years Ended December 31, 2022 and 2021

> Prepared by the Management of the Salina Airport Authority www.salinaairport.com

> > CUSIP #794760XXX

3237 Arnold | Salina, KS 67401 | 785-827-3914 www.salinaairport.com | www.flysalina.com







INDEPENDENT AUDITORS' REPORT

To the Board of Directors Salina Airport Authority Salina, Kansas

Report on the Audit of the Financial Statements

Opinion

We have audited the accompanying financial statements of the business-type activities of Salina Airport Authority, a component unit of the City of Salina, Kansas, as of and for the years ended December 31, 2022 and 2021, and the related notes to the financial statements, which collectively comprise the Authority's basic financial statements as listed in the table of contents.

In our opinion, the financial statements referred to above present fairly, in all material respects, the respective financial position of the business-type activities of Salina Airport Authority as of December 31, 2022 and 2021, and the respective changes in financial position and, where applicable, cash flows thereof for the years then ended in accordance with accounting principles generally accepted in the United States of America.

Basis for Opinion

We conducted our audit in accordance with auditing standards generally accepted in the United States of America (GAAS), the Kansas Municipal Audit and Accounting Guide, and the standards applicable to financial audits contained in Government Auditing Standards, issued by the Comptroller General of the United States. Our responsibilities under those standards are further described in the Auditors' Responsibilities for the Audit of the Financial Statements section of our report. We are required to be independent of Salina Airport Authority, and to meet our other ethical responsibilities, in accordance with the relevant ethical requirements relating to our audit. We believe that the audit evidence we have obtained is sufficient and appropriate to provide a basis for our audit opinion.

Responsibilities of Management for the Financial Statements

Management is responsible for the preparation and fair presentation of the financial statements in accordance with accounting principles generally accepted in the United States of America, and for the design, implementation, and maintenance of internal control relevant to the preparation and fair presentation of financial statements that are free from material misstatement, whether due to fraud or error.

In preparing the financial statements, management is required to evaluate whether there are conditions or events, considered in the aggregate, that raise substantial doubt about the Authority's ability to continue as a going concern for twelve months beyond the financial statement date, including any currently known information that may raise substantial doubt shortly thereafter.

> above+beyond AdamsBrown, LLC

2024 G.O. Bond Debt Schedule and Mill Requirements *for G.O. bond debt payments*

Shelli Swanson, C.M.

- ★ Safety
- ★ Trust
- \star Adaptability
- \star Rooted in Community
- ★ Success



Bond and Interest Fund Mill Levy Projection

Salina Airport Authority

Debt Service and Levy Requirements

-			1	Annual Del	bt Service Pa	yments									
		O	utstanding Bo	nds and No	tes				I	Reductions to	Levy Amount	1			
	Bonds	Bonds	Bonds	Bonds	Bonds		Series	Aggregate	Other	GA Box	Motor		Net Debt		
	Series	Series	Series	Series	Series	Total	2023-A,B,C	Debt	Operating	Hangar	Vehicle	Total	Service to	Assessed	
Year	2015-A	2017-A	2017-B	2019-A	2021-A	Outstanding	Bonds	Service	Revenues (1)	Revenues	Taxes (2)	Reductions	Levy	Valuation (3)	Mill Levy
2023													1,982,031	496,759,566	3.990
2024	91,043	1,705,600	165,550	77,043	175,305	2,214,540	847,994	3,062,534	(85,000)		(265,500)	(350,500)	2,712,034	499,243,364	5.432
2025	93,195	1,703,160	164,800	80,385	179,580	2,221,120	687,562	2,908,682	(85,000)	(75,000)	(341,591)	(501,591)	2,407,092	501,739,581	4.797
2026		1,522,598	449,050	78,530	178,455	2,228,633	687,562	2,916,195	(85,000)	(75,000)	(310,920)	(470,920)	2,445,275	504,248,279	4.849
2027		1,248,883	714,750	76,605	176,955	2,217,193	687,562	2,904,755	(85,000)	(76,875)	(315,145)	(477,020)	2,427,735	506,769,520	4.791
2028		1,245,333	717,200	79,575	175,305	2,217,413	687,562	2,904,975	(85,000)	(76,875)	(313,681)	(475,556)	2,429,419	509,303,368	4.770
2029		1,244,738	719,050	77,325	178,355	2,219,468	687,562	2,907,030	(85,000)	(78,797)	(314,181)	(477,978)	2,429,052	511,849,884	4.746
2030		1,291,875	675,300		176,030	2,143,205	687,562	2,830,767	(85,000)	(78,797)	(314,473)	(478,270)	2,352,498	514,409,134	4.573
2031			1,967,300		178,705	2,146,005	687,562	2,833,567	(85,000)	(80,767)	(306,965)	(472,732)	2,360,835	516,981,179	4.567
2032					175,985	175,985	1,787,562	1,963,547	(85,000)	(80,767)	(308,149)	(473,916)	1,489,631	519,566,085	2.867
2033					178,265	178,265	1,784,313	1,962,578	(85,000)	(82,786)	(217,976)	(385,762)	1,576,815	522,163,916	3.020
2034					180,130	180,130	1,784,200	1,964,330	(85,000)	(82,786)	(227,447)	(395,233)	1,569,097	524,774,735	2.990
2035					176,900	176,900	1,786,000	1,962,900	(85,000)	(84,856)	(226,946)	(396,802)	1,566,098	527,398,609	2.969
2036					178,500	178,500	1,785,800	1,964,300	(85,000)	(84,856)	(226,942)	(396,797)	1,567,503	530,035,602	2.957
2037						-	1,783,600	1,783,600	(85,000)	(86,977)	(227,401)	(399,378)	1,384,222	532,685,780	2.599
2038						-	1,784,400	1,784,400	(85,000)	(86,977)	(208,398)	(380,375)	1,404,025	535,349,209	2.623
2039						-	1,788,000	1,788,000	(85,000)	(89,151)	(210,801)	(384,952)	1,403,048	538,025,955	2.608
2040						-	1,784,200	1,784,200	(85,000)	(89,151)	(211,010)	(385,161)	1,399,039	540,716,085	2.587
2041						-	1,788,200	1,788,200	(85,000)	(91,380)	(210,900)	(387,280)	1,400,920	543,419,665	2.578
2042						-	1,784,600	1,784,600	(85,000)	(91,380)	(211,414)	(387,794)	1,396,806	546,136,764	2.558
2043						-	1,783,600	1,783,600	(85,000)	(93,665)	(211,296)	(389,960)	1,393,640	548,867,447	2.539
Total	184,238	9,962,185	5,573,000	469,463	2,308,470	18,497,355	27,085,406	45,582,761	(1,700,000)	(1,586,843)	(5,181,137)	(8,467,980)	39,096,812		

Assumptions:

(1) Represents transfer of operating revenues into Bond & Interest Fund.

(2) Based on Authority's estimated share of countywide motor vehicle tax collections.

0.50%

(3) Assessed valuation grows annually at rate of:

2023 Notice of Revenue Neutral Rate Intent

Shelli Swanson, C.M.

- ★ Safety
- ★ Trust
- ★ Adaptability
- ★ Rooted in Community
- ★ Success



Saline County Clerk/Election Office

Jamie R Doss – County Clerk/Election Officer Phone: (785) 309-5820 300 W Ash St, Rm 215 FAX: (785) 309-5826 P.O. Box 5040 E-mail: dossj@salinecountyks.gov www.salinecountyks.org

Notice of Revenue Neutral Rate Intent

PURSUANT TO K.S.A 79-1460, 79-1801, 79-2024, 79-2925c

THE GOVERNING BODY OF <u>Salina Airport Authority</u>, HEREBY NOTIFIES THE SALINE COUNTY CLERK THE REVENUE NEUTRAL RATE INTENT;

- X
 Yes, we intend to exceed the Revenue Neutral Rate and our proposed mill levy rate is ______. The date of our hearing is August 30, 2023 at 4:00 PM AM/PM and will be held at H600, Rm 100, 2720 Arrold Ct. address in Salna ______, Kansas.
 - _ No, we do not plan to exceed the Revenue Neutral Rate and will submit our budget to the County Clerk on or before August 25, 2023.

WITNESS my hand and official seal on _____, 2023.

2023 Mill Levy Analysis for Calculation (Funding 2024 Budget)		2023		2022	+/-	
Revised - 07/14/2023		Mill Levy \$	Mills	Mills Certified	Mill	%
July 1, 2023 Estimated Assessed Valuation (Less TIF & Pending Exemptions) 2024 GO Bond P&I Payments Less other operating revenue Less MV Tax Est. Collections Total Mill Levy \$ for 2023 Debt Service Fund Federal / State Grant Match	511,302,867 3,062,534 (85,000) (265,500)	2,712,034 511,303	5.304	3.9900 0.9780	0.0220	32.94% 2.25%
TOTAL Estimated Mill Levy	Plus estimated MV Tax Collections Total anticipated mill levy receipts	\$ 3,223,337 265,500.00 \$ 3,488,837				
	Total Mills		6.3042	4.968	1.34	26.90%

Total Mills - Final Certified

2_____4. _____

(Seal)

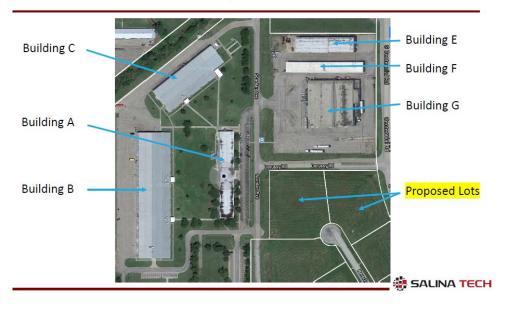
Approval of the transfer of Lot 9, Block 4, Schilling Subdivision No. 5, City of Salina (1.72 acres) to the Salina Area Technical College

Tim Rogers, A.A.E.

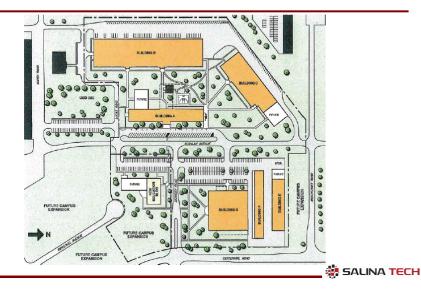
- ★ Safety
- ★ Trust
- ★ Adaptability
- ★ Rooted in Community
- ★ Success



Campus View



Campus Vision for the Future



MINUTES OF THE SPECIAL MEETING OF THE BOARD OF DIRECTORS OF THE SALINA AIRPORT AUTHORITY MARCH 10, 2021 HANGAR 600, ROOM 100

Call to Order

The meeting was called to order at 8:00 AM by Chairman Alan Eichelberger. Chairman Eichelberger confirmed that a quorum was present. Windhorst noted the board meeting notice was published and distributed on Friday, March 5, 2021.

Salina Area Technical College (SATC) Request to Acquire SAA Property

Rogers presented five options regarding the acquisition of the Airport Authority's property located adjacent to the SATC campus. The property of interest is Lots 8 (1.57 acres) and 9 (1.72 acres), Block 4, Subdivision No. 5, Schilling Subdivision. The acquisition of the SAA's two lots totaling 3.29 acres would permit SATC to proceed with fund raising efforts to construct a new education building for health care and childcare education/training programs. The board consensus is to consider option #4, to donate lots 8 and 9 at no cost with development to occur within three (3) years. SATC will provide additional plans for Bldg. G. Director Gunn moved to approve the acceptance of option #4, to donate lots 8 and 9 to SATC. Director Buer seconded. Motion passed unanimously.

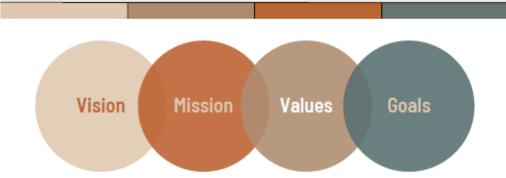
Strategic Planning

2024 Goals by Core Values (STARS)

Tim Rogers A.A.E. Lindsey Dreiling



Salina Airport Authority Strategic Planning



We continue to strategically plan for the future, creating a map to success. With input from our SAA Board, SAA Employees, SAA Leadership, and trusted partners, we set our vision, mission and values to provide clarity and strategic alignment between our purpose, values and goals. These provide a framework for decision-making, prioritization, organizational growth, and will assist in creating a successful future!

Vision	Mission
Charting the course for global success.	To be a trusted global leader propelling economic growth for aerospace, business, industry, and military by strengthening partnerships.
Values	Goals

DAS

SALINAAlopert

2024 TOP GOALS BY CORE VALUE

\mathbf{A}

SAFETY: Approach each day's tasks with attention and dedication to the safety of staff, airport users, tenants, and the public. Safety goals are achieved by means of planning and execution.

 Enhance Safety Measures: Implement comprehensive safety protocols and procedures to ensure the wellbeing of staff, airport users, tenants, and the public. Continuously review and improve safety practices through regular training, inspections, and evaluations.

 Schilling Air Force Base Environmental Cleanup Project: Relates to the core value of "Safety" by addressing environmental hazards and contaminants present at the former air force base, which may pose risks to human health and the environment.

 Fuel Facility Construction: Relates to the core value of "Safety" by prioritizing the safety of staff, airport users, tenants, and the public through the implementation of safer modern above ground aircraft fuel facility.

 Runway 12/30 Rehabilitation Construction & Design: Relates to the core value of "Safety" by improving the runway condition and lighting for aircraft use.



TRUST: Trust is earned by adhering to the SAA's Code of Ethics and commitment to fair and equitable treatment of all individuals, organizations, and entities.

 Promote Ethical Conduct: Uphold the SAA's Code of Ethics and ensure fair and equitable treatment of all individuals, organizations, and entities. Build a culture of trust and integrity, reinforcing ethical behavior at all levels of the organization.

 2023 Audit / CAFR: Relates to the core value of "trust" by ensuring financial accountability and transparency through a successful audit and the achievement of a certificate of achievement from the Government Finance officers Association (GFOA).



ADAPTABILITY: An important factor for economic and organizational success is the ability to adapt to fit changing local and world events. To meet the challenges of change, SAA board members and staff members are committed to make affective adjustments to goals and objectives.

7. Promote Adaptability: Embrace a proactive approach to adapt to changing local and global events. Invest in modern infrastructure and cutting-edge technology to meet the evolving needs of the aerospace, business, industry, and military sectors. Continuously assess market trends, technological advancements, and regulatory changes to make effective adjustments to goals and objectives, ensuring the airport remains competitive and responsive to evolving needs.

 SUN airfield development: Relates to the core value of "Adaptability" by making effective adjustments to goals and objectives to meet the changing needs of the aviation industry and ensure the airport remains competitive. Select New Fire Suppression System and Alarm Inspection Partner: Relates to the core value of "Adaptability" by making effective adjustments to meet the needs of SAA facilities.



ROOTED IN COMMUNITY: The SAA's goals and objectives are intended to result in a positive economic impact through partnerships that lead to business and jobs growth. The Airport Authority's partnerships also help improve the Salina community's quality of life.

10. Drive Economic Growth: Develop strategies and initiatives that attract new businesses, industries, and investments to the airport. Work closely with local and regional economic development organizations to create a conducive environment for business growth, resulting in increased job opportunities and economic prosperity.

 SLN North Ramp development: Relates to the core value of "Rooted in Community" by contributing to the economic impact through partnerships, leading to business and job growth in the community.

 Launch the Aviation Innovation & Maintenance (AIM) Center training programs: Relates to the core value of "kooted in Community" by taking ownership of the AIM Center with clear direction while partnering with stakeholders and organizations to address the aviation workforce issue, providing Salina with stable talent for years to come.

Legislative Aviation Advocacy for the Kansas Air Service Development (KASD) Fund: This incentive
program will support all commercial service airports in Kansas to maintain competitiveness by providing
Minimum Revenue Guarantees, market reports and regional development.



SUCCESS: The Airport Authority's success is measured by the success of its tenants, community partners, clients, and staff members.

14. Measure Success Through Stakeholders: Gauge the success of the Airport Authority by evaluating the success of tenants, community partners, clients, and staff members. Continuously strive to create an environment that enables the achievement of their goals and fosters professional development.

 Maintain \$1.8M operating cash / reserve fund balance: Relates to the core value of "Success" by maintaining a healthy financial position and ensuring the airport's ability to meet operational needs and unexpected challenges.



Updated 7.17.23 v2

Staff Reports

Tim Rogers A.A.E.



Directors' Forum

Tod Roberg



Visitor's Questions and Comments

Tod Roberg



Announcements

Kasey Windhorst





- Wednesday, August 16, 2023, 8:00 a.m.
- Wednesday, August 30, 2023, 4:00 p.m.
- Wednesday, September 20, 2023, 8:00 a.m.
- Wednesday, October 18, 2023, 8:00 a.m.
- Wednesday, November 15, 2023, 8:00 a.m.
- Wednesday, December 20, 2023, 8:00 a.m.

Regular Board Meeting Special Board Meeting Regular Board Meeting Regular Board Meeting Regular Board Meeting Regular Board Meeting



SMOKY HILL AIR NATIONAL GUARD RANGE OPEN HOUSE 5 AUG 2023 10 A.M. – 3 P.M. GATES OPEN AT 8 A.M.



- · Food, refreshments, and memorabilia will be available for purchase (Cash)
- Emergency team present
- Bring your lawn chair/cooler (No Alcohol)
- Ear Protection provided
- Motorcyclists must wear helmets
- Registered Service Animals ONLY
- <u>No Firearms</u>

Questions: Call: 316-759-8525 Inclement weather message: 316-759-8556

Aerial Gunnery Demonstrations Fighter and Bomber Aircraft



Industrial Center


Executive Session

Tim Rogers, A.A.E.

••••••

Signatures





ALL BOARD MEMBERS CHAIR SIGNATURE

Tim Rogers, A.A.E.

Adjournment

Tod Roberg

