Salina Airport Authority Board of Directors Regular Meeting

AUGUST 17, 2022



Call to order and determine that a quorum is present and confirm that the meeting notice has been published

KENT BUER, CHAIR

Recognition of guests

KENT BUER, CHAIR

Additions to the agenda and agenda overview

TIM ROGERS, A.A.E.

Agenda Review

- Lease Agreements
 - Garmin International
 - Avflight Salina Corporation
- 2023 AIP Priorities
- 2023 Capital Budget Priorities
- Hangar 626 Improvements

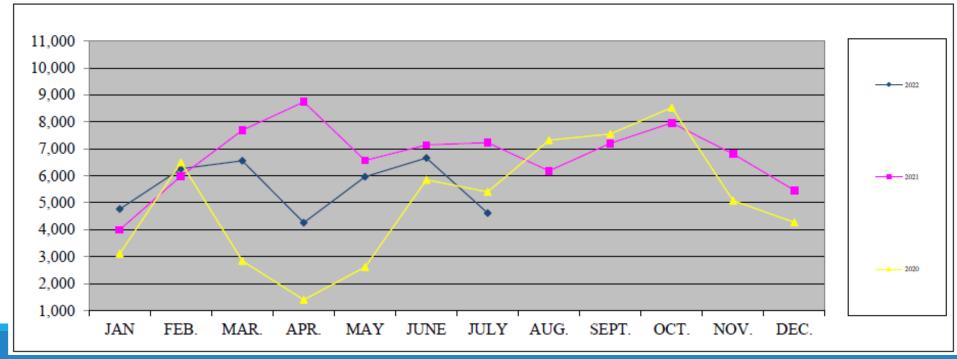
Approval of the minutes of the July 20, 2022 regular board meeting

KENT BUER, CHAIR

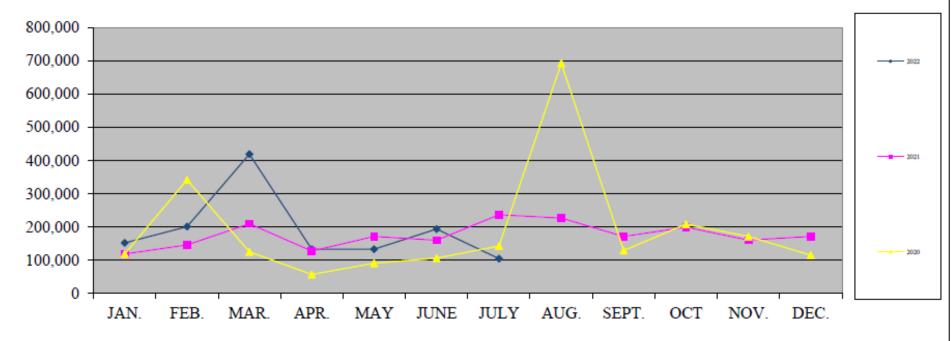
Review of Airport Activity and Financial Reports for the month ending July 31, 2022

TIM ROGERS, A.A.E.
SHELLI SWANSON, C.M.

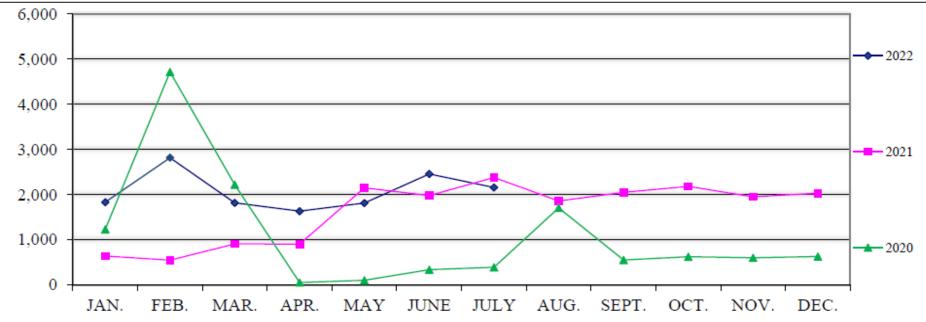






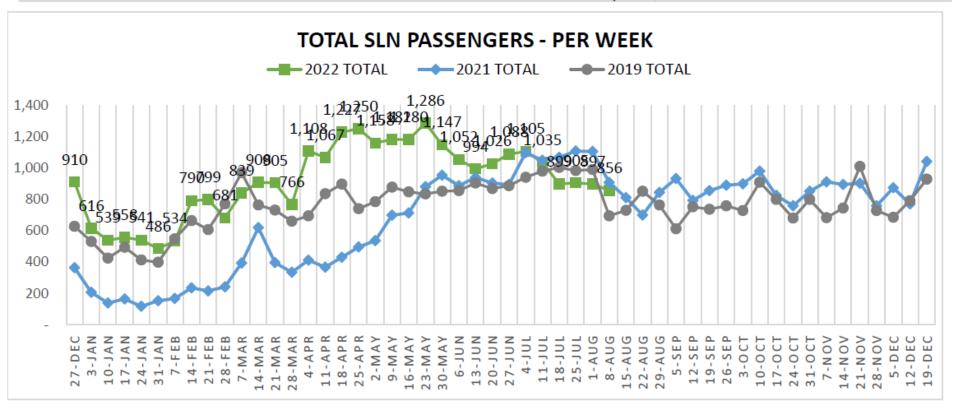






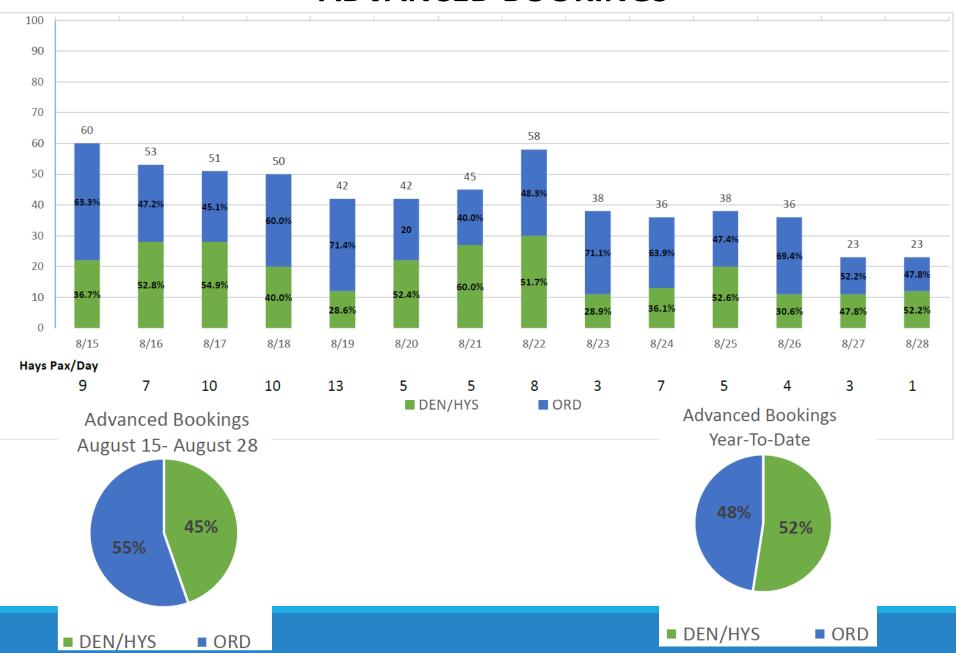
2021 - 2022 SkyWest Airlines

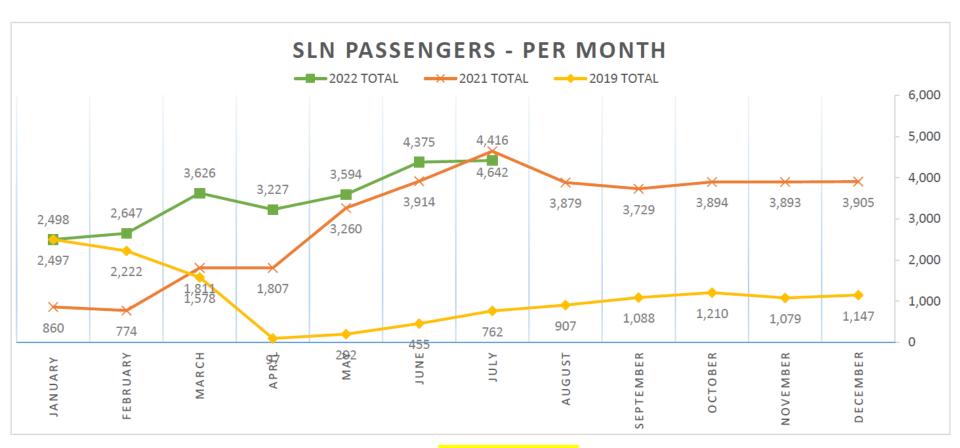
Weekly Enplane and Deplane (Monday thru Sunday)
Note: SKW EAS service at SLN started on April 9, 2018



^{*} Passenger numbers reported are unaudited by SKW and subject to change

ADVANCED BOOKINGS





* Per Pax subsidy based on prior 12 months

\$63.29

- * Total passengers the total of enplaned and deplaned passengers at SLN
- * Passenger numbers reported are unaudited by SKW and subject to change

^{*} Subsidy amount based on \$230,388/month

Financial Reports

Salina Airport Authority
Statement of Net Assets Prev Year Comparison
As of July 31, 2022

08/11/2022

	Jul 31, 22	Jun 30, 22	\$ Change	Jul 31, 21	\$ Change	% Change
ASSETS						
Current Assets						
Total Checking/Savings	7,133,099	6,132,201	1,000,898	4,408,512	2,724,587	62%
Total Accounts Receivable	64,908	224,177	-159,269	114,332	-49,424	-43%
Total Other Current Assets	523,034	542,381	-19,347	446,912	76,122	17%
Total Current Assets	7,721,041	6,898,759	822,282	4,969,756	2,751,285	55%
Total Fixed Assets	44,024,864	44,120,487	-95,623	42,152,374	1,872,490	4%
Total Other Assets	1,085,654	1,085,654	0	1,232,712	-147,058	-12%
TOTAL ASSETS	52,831,559	52,104,900	726,659	48,354,842	4,476,717	9%
LIABILITIES & EQUITY						
Liabilities						
Total Current Liabilities	3,418,300	3,554,322	-136,022	5,850,222	-2,431,922	-42%
Total Long Term Liabilities	25,733,675	24,754,241	979,434	20,665,922	5,067,753	25%
Total Liabilities	29,151,975	28,308,563	843,412	26,516,144	2,635,831	10%
Equity						
Total Equity	23,679,585	23,796,337	-116,752	21,838,700	1,840,885	8%
TOTAL LIABILITIES & EQUITY	52,831,560	52,104,900	726,660	48,354,844	4,476,716	9%

Financial Reports

Salina Airport Authority
Profit & Loss Prev Year Comparison
January through July 2022

9:11 PM 08/11/2022 Accrual Basis

	Jan - Jul 22	Jan - Jul 21	\$ Change	% Change
Ordinary Income/Expense				
Income				
Total Airfield revenue	754,326.40	599,843.14	154,483.26	25.75%
Total Building and land rent	1,016,843.82	986,174.85	30,668.97	3.11%
Total Other revenue	92,290.14	46,724.39	45,565.75	97.52%
Total Income	1,863,460.36	1,632,742.38	230,717.98	14.13%
Gross Income	1,863,460.36	1,632,742.38	230,717.98	14.13%
Expense				
Total Administrative expenses	1,050,572.68	982,244.95	68,327.73	6.96%
Total Maintenance expenses	651,577.38	684,036.54	-32,459.16	-4.75%
Total Expense	1,702,150.06	1,666,281.49	35,868.57	2.15%
Net Ordinary Income	161,310.30	-33,539.11	194,849.41	580.96%
Mill levy income	1,432,698.75	1,478,556.94	-45,858.19	-3.1%
Total Other Income	2,718,905.95	2,713,737.58	5,168.37	0.19%
Total Other Expense	2,035,262.12	2,038,681.61	-3,419.49	-0.17%
Net Other Income	683,643.83	675,055.97	8,587.86	1.27%
t Income	844,954.13	641,516.86	203,437.27	31.71%

Financial Reports

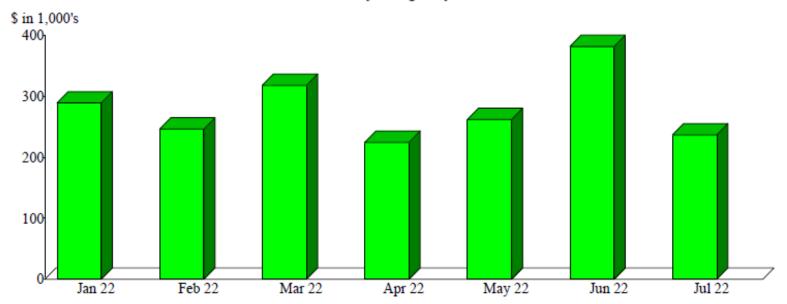
Salina Airport Authority
Capital Additions Budget vs. Actual
As of July 31, 2022

8:34 PM 08/11/2022

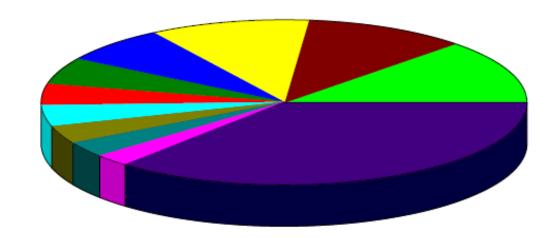
Accrual Basis

	Jul 22	Jan - Jul 22	Annual Budget	+/- Annual Budget	% of Annual Budget	
ASSETS						
Fixed Assets						
Fixed assets at cost						
Total Airfeld	21,665	1,750,619	9,278,875	-7,528,256	19%	
Total Buildings & Improvements	122,949	1,419,530	3,841,583	-2,422,053	37%	
Total Equipment	1,850	-6,195	167,500	-173,695	-4%	
Total Land	0	0	38,000	-38,000	0%	
Total Fixed assets at cost	146,464	3,163,954	13,325,958	-10,162,004	24%	

Sales by Month January through July 2022



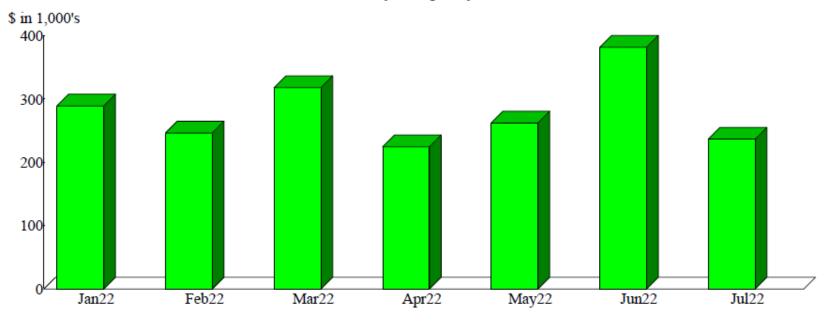
Sales Summary January through July 2022



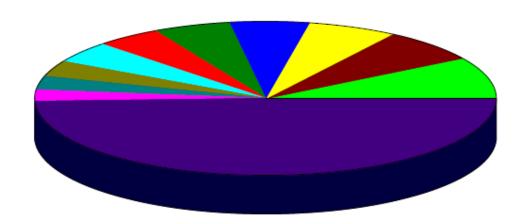
Kansas Erosion Products, LLC	. 12.72%
Avflight Salina	10.85
1 Vision Aviation, PLLC	10.71
Stryten Salina, LLC	7.25
NASA	5.32
Marine Forces Reserve MAG-	49 4.19
SFC Global Supply Chain	4.14
Universal Forest Products (UF	P) 3.58
K-State Salina	3.07
108th Aviation Regiment	2.52
Other	35.64
Tota1	\$1,959,661.34

By Customer

Sales by Month January through July 2022



Sales Summary January through July 2022

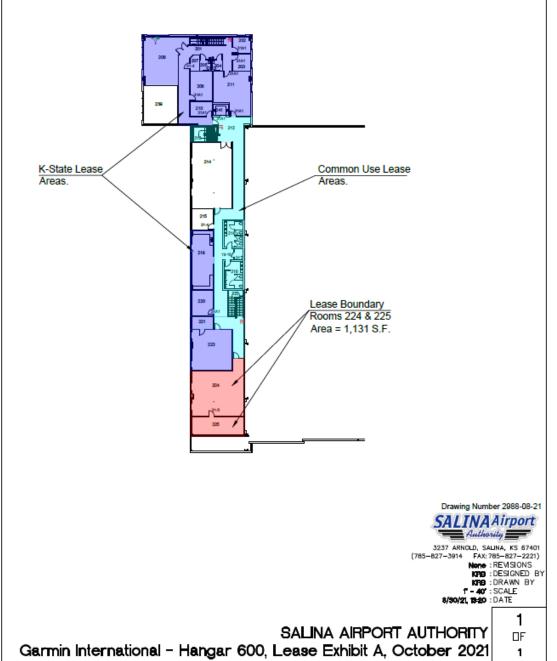


H-00959-1 (Hangar Facility H959 - 2044	4 S 8.75%
B-01021 (Building #1021 located at 360	0 7.05
B-00655-3 (Bldg. #655 (96,611 SF) - 26	56 6.28
FFF-Avflight Salina (Fuel Flowage Fee (
Utility Reimbursement (Utility Reimburs	se 5.47
H-0606-1 (Hangar 606 - 2630 Arnold Ct	. 4.72
H-0600-1 (Hangar 600 - 20,217 sq. ft.)	4.60
B-00620-1 (Building #620 (30,000 SF)	an 3.41
B-00626-1 (Manufacturing facility #626	(2.89
Insurance(CP) (Insurance Reimbursemen	nt) 2.50
Other	48.76
Total	\$1,959,661.34

Consideration of a Lease Agreement with Garmin International, Inc. for office and computer lab space at Hangar 600, 2720 Arnold Ct.

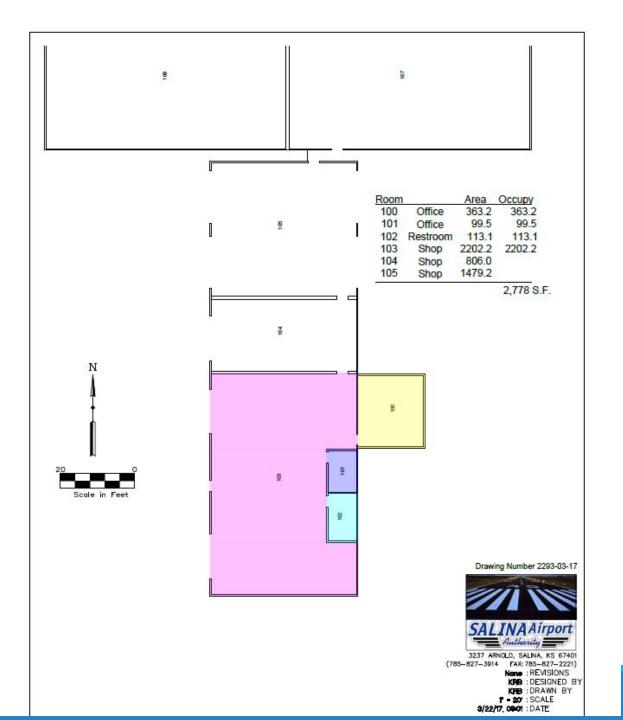
TIM ROGERS, A.A.E.

SHELLI SWANSON, C.M.



Consideration of a Lease Agreement with Avflight Salina Corporation for space at B207.

SHELLI SWANSON, C.M.



Calendar year 2023 airport improvement project priorities and available FAA grant funding

TIM ROGERS, A.A.E.
SHELLI SWANSON, C.M.

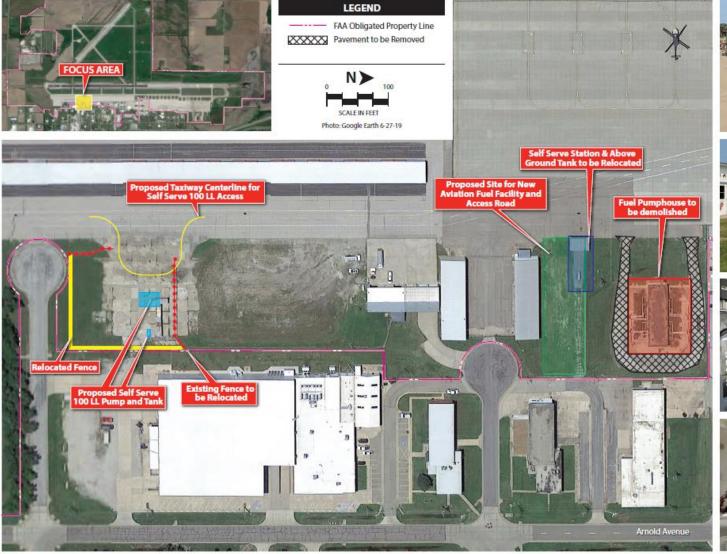
Salina Airport Authority

Summary of Funding for Airport Capital Improvement Projects and Allocation of Anticipated 2023 Mill Levy Receipts for Local Match

	Total		FAA		SAA	
Fuel Farm - (MAP)						
Design	\$	369,757	\$	332,781	\$	36,976
Construction		5,185,992		4,667,393		518,599
Total	\$	5,555,749	\$	5,000,174	\$	555,575
Runway 12/30 - (BIL & Entitlement)						
Design	\$	351,646	\$	316,481	\$	35,165
Construction		5,525,853		4,973,268		552,585
Total	\$	5,877,499	\$	5,289,749	\$	587,750
Terminal Bldg. Project (BIL)						
Building Expansion						
Design	\$	1,337,421	\$	1,203,679	\$	133,742
Construction	φ	7,221,579	•	6,499,421	•	722,158
Subtotal	_	8,559,000		7,703,100		855,900
Subtotal		0,555,000		7,705,100		055,500
Parking Lot Expansion						
Design		234,000		210,600		23,400
Construction		2,955,000		2,659,500		295,500
Subtotal		3,189,000		2,870,100		318,900
Total	\$	11,748,000	\$	10,573,200	\$	1,174,800

Estimated 2023 Mill Levy Receipts \$ 485,340 \$ (229,282) \$ Local match for design \$ (229,282) \$ Phase 1 of Fuel Farm Construction (256,058) \$ -









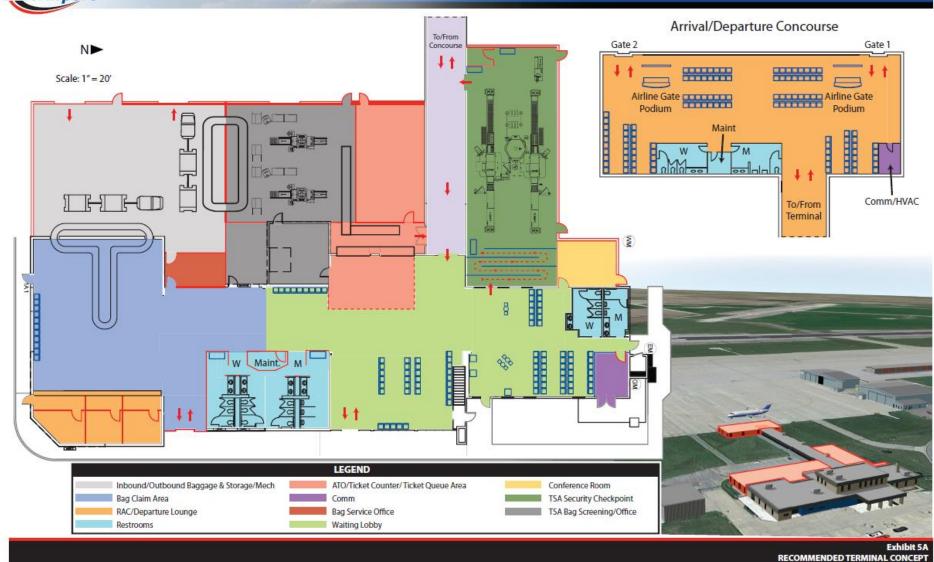




FUEL PUMPHOUSE TO BE DEMOLISHED









Recommended Concept | DRAFT FINAL



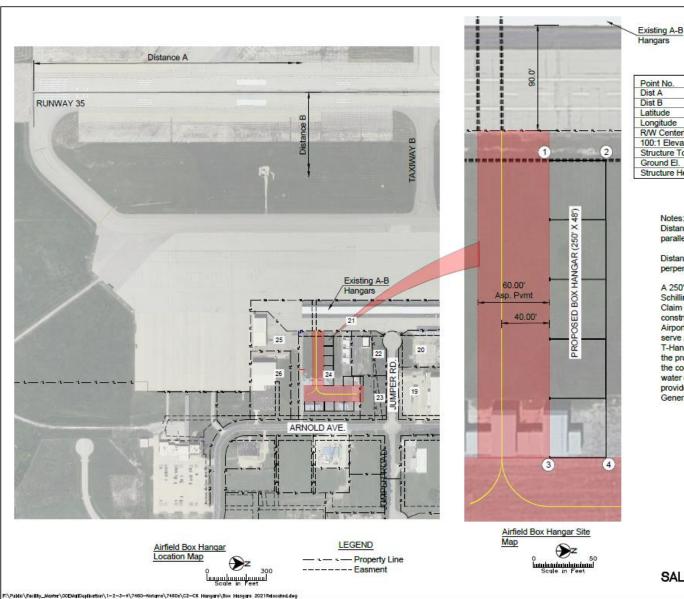
5-7

PARKING AND LOOP ROAD DEVELOPMENT STAGING

Exhibit 5B

Review of SAA's 2023 capital budget priorities not eligible for federal or state grant funding.

TIM ROGERS, A.A.E.
SHELLI SWANSON, C.M.



Point No. 1513 Dist A 1465 1465 1513 Dist B 1233 1233 1483 1483 Latitude 38-46-50.43n 38-46-50.91n 38-46-50.43n

38-46-50.91n Longitude 97-38-29.66w 97-38-29.66w 97-38-26.49w 97-38-26.49w R/W Centerline El. 1266 1266 1266 1266 100:1 Elevation 1279 1279 1281 1281 Structure Top El. 1284 1278 1284 1278 Ground El. 1262 1260 1261 1260 Structure Height 18 18

Notes:

Hangars

Distance A is from the 35 threshold to the building corner parallel with the runway.

Distance B is from the runway centerline to the building comer perpendicular to the runway

A 250'x48' hangar will be constructed in Lots 23 & 24 of Schilling Subdivision No. 5 that were acquired by a GSA Quit Claim Deed. Also a new taxilane (275'x60') will be constructed. Lots 23, & 24 are both owned by the Salina Airport Authority. The hangar will be divided into 5 units and serve ADG I aircraft for aeronautical use. The existing T-Hangars will be relocated or demolished at the east end of the project. Design was done by Hutton Builds Contractor & the construction will also be by Hutton Builds. There will be no water or sewer serving the hangar. Electrical service will be provided. The project is funded with SAA operating cash and General Obligation Bond proceeds

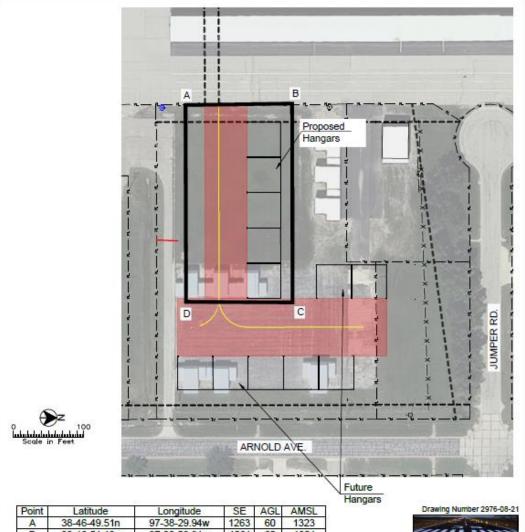


None : REVISIONS KPB : DESIGNED BY

As Shown : SCALE 9/2/21, 15-45 : DATE

SALINA AIRPORT AUTHORITY (FAA 7460) 5-Unit Box Hangar Builiding

DF



В 38-46-51.13n 97-38-29.94w 1261 60 1321 38-46-51.13n 97-38-26.43w C 1259 60 1319 38-46-49.51n 97-38-26.43w D 1260 60 1320

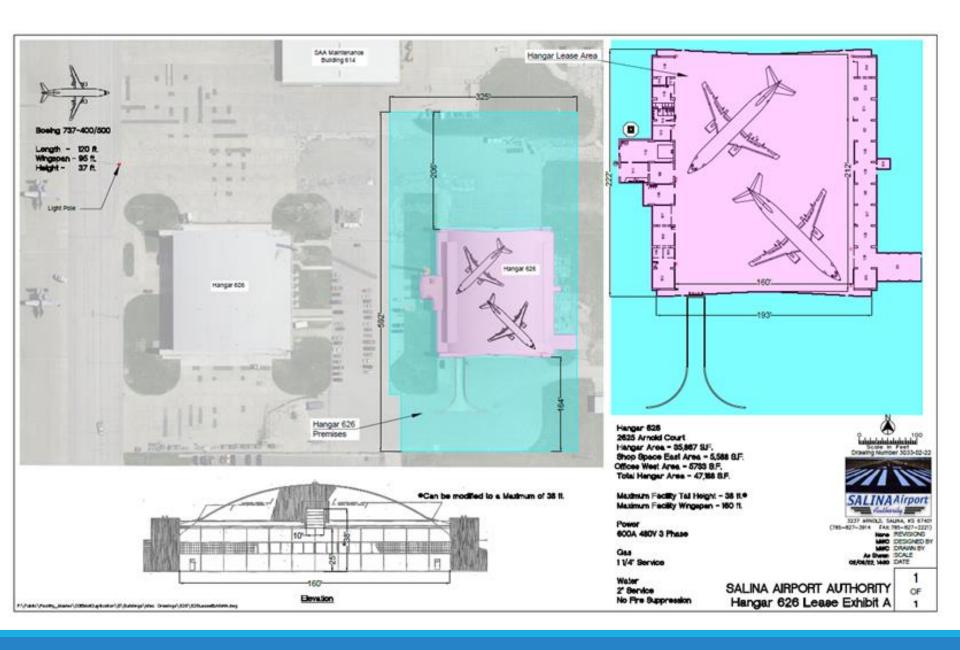


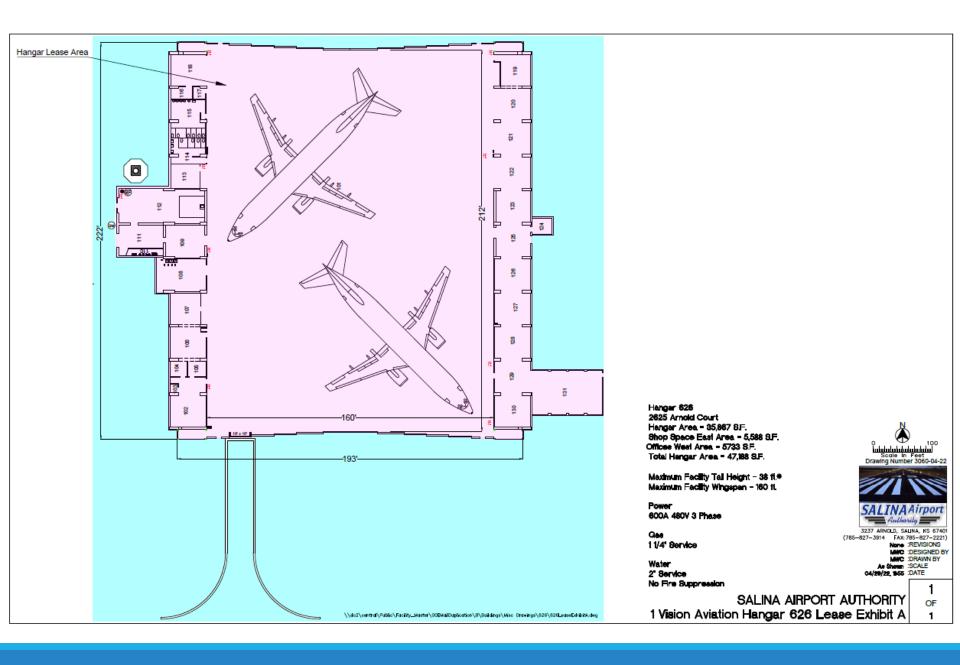
3237 ARNOLD, SALINA, KS 67401 (785-627-3914 FAX:785-827-2221) Name : REVISIONS KMB : DESIGNED BY KMB : DESIGNED BY T - 100* : SCALE 5/25/21, 1045 : DATE

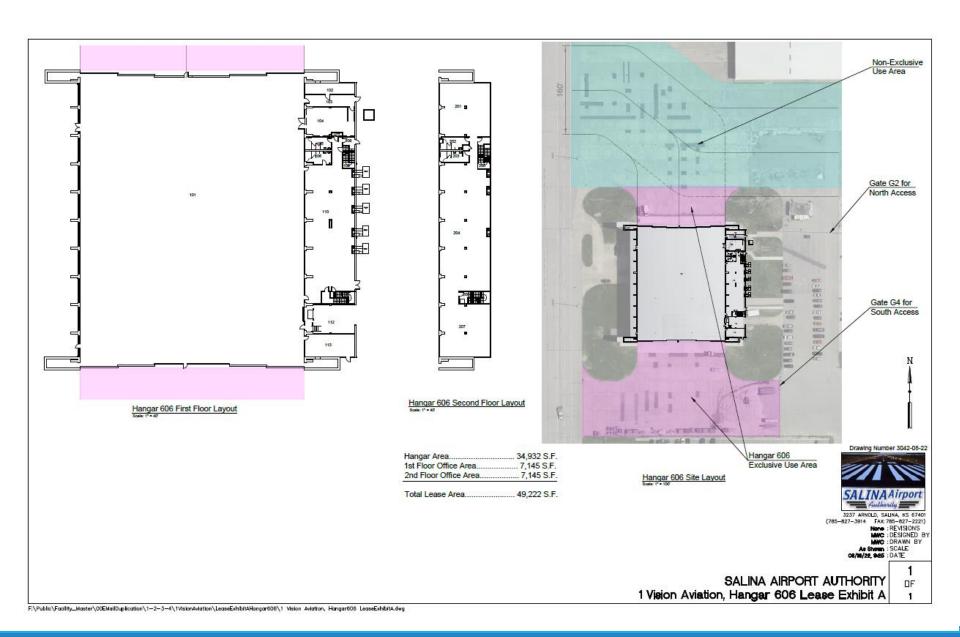
SALINA AIRPORT AUTHORITY Temp, Const. Equipment Work Area. OF 1

Review and discuss Hangar 626 design scope of work changes and consider approval of a design contract change order.

TIM ROGERS, A.A.E.
SHELLI SWANSON, C.M.







Directors' Forum

KENT BUER - CHAIR

Visitor's Questions & Comments

KENT BUER - CHAIR



Staff Reports

TIM ROGERS, A.A.E.

Announcements



Upcoming Special Board Meetings

- August 31, 2022, 4:00 P.M.
 - re: RNR Hearing and Budget Hearing (mill levy budget) to consider the resolution to exceed RNR



- September 7, 2022, 4:00 P.M.
 - re: 2023 Operating Plan & Goals; Review Mission Statement; and Mill Levy Budget Resolution



- November 2, 2022, 4:00 P.M.
 - re: Review Draft Budget Report



Adjournment