Salina Airport Authority Board of Directors Regular Meeting

MAY 18, 2022



Call to order and determine that a quorum is present and confirm that the meeting notice has been published

KENT BUER, CHAIR

Recognition of guests

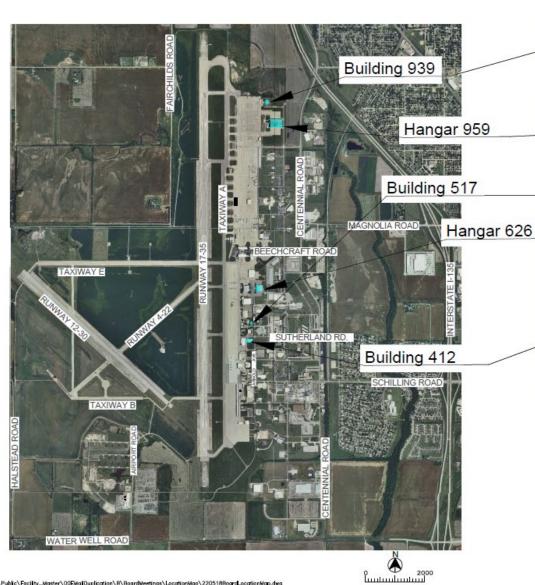
KENT BUER, CHAIR

Additions to the agenda and agenda overview

TIM ROGERS, A.A.E.

Agenda Review

- MRO business development at the Salina Regional Airport
- Air service development
- Windstorm damage recovery and FEMA assistance













3237 ARNOLD, SALINA, KS 67401 (785–827–3914 FAX.785–827–2221) None: REVISIONS IMMC: DESIGNED BY IMMC: DRAWN BY F - 2000* SCALE 08/07/22, 1168: DATE

OF

SALINA AIRPORT AUTHORITY May 2022 Board Meeting Location Map

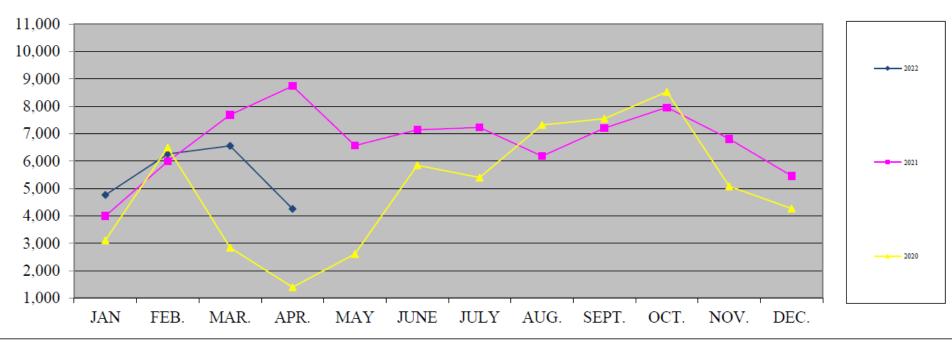
Approval of the minutes of the April 20, 2022 regular board meeting and May 5, 2022 special board meeting

KENT BUER, CHAIR

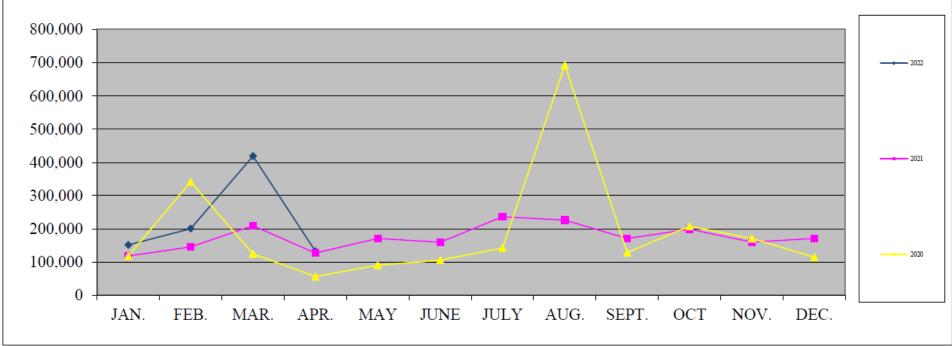
Review of Airport Activity and Financial Reports for the Month ending April 30, 2022

TIM ROGERS, A.A.E.
SHELLI SWANSON, C.M.

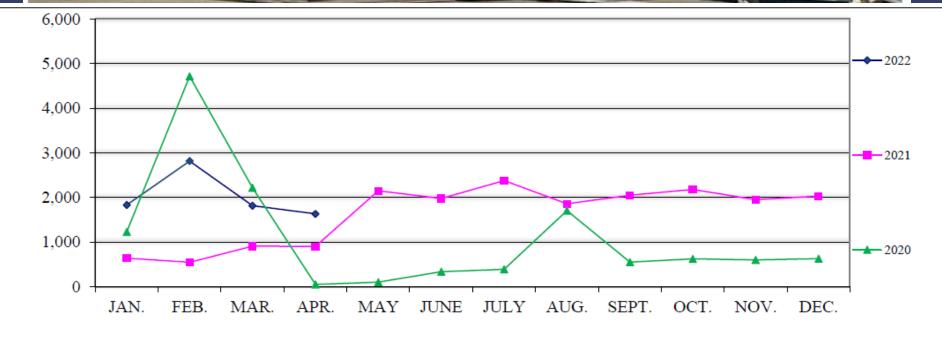














* Per Pax subsidy based on prior 12 months

\$64.12

^{*} Subsidy amount based on \$230,388/month

^{*} Total passengers - the total of enplaned and deplaned passengers at SLN

^{*} Passenger numbers reported are unaudited by SKW and subject to change

Financial Reports

Salina Airport Authority
Statement of Net Assets Prev Year Comparison

As of April 30, 2022

Apr 30, 22 Mar 31, 22 \$ Change Apr 30, 21 % Change \$ Change ASSETS **Current Assets** Total Checking/Savings 6,345,488 6,401,105 -55,617 2,743,623 3,601,865 131% Total Accounts Receivable 111,592 202,001 -90.40940,469 71,123 176% **Total Other Current Assets** 1,386,826 1,402,801 -15,9751,369,298 17,528 1% **Total Current Assets** 7,843,906 8,005,907 -162,0014,153,390 3,690,516 89% Total Fixed Assets 42,694,642 1% 42,702,683 -8.04142,351,730 342,912 **Total Other Assets** 1,102,243 1,102,243 0 1,232,712 -130,469-11% TOTAL ASSETS 51,640,791 8% 51,810,833 -170,042 47,737,832 3,902,959 LIABILITIES & EQUITY Liabilities **Total Current Liabilities** 3,991,417 4,035,744 -44,3276,108,058 -2,116,641 -35% **Total Long Term Liabilities** 24.799.809 24.799.809 0 20.630.467 4.169.342 20% **Total Liabilities** 28,791,226 28,835,553 -44,327 26,738,525 2,052,701 8% Equity 22,849,567 20,999,307 **Total Equity** 22,975,278 -125,711 1,850,260 9% 8% **TOTAL LIABILITIES & EQUITY** 51,640,793 47,737,832 51,810,831 -170,038 3,902,961

05/15/2022

Financial Reports

Salina Airport Authority
Profit & Loss Prev Year Comparison

January through April 2022

6:25 PM 05/15/2022 Accrual Basis

	Jan - Apr 22	Jan - Apr 21	\$ Change	% Change
Ordinary Income/Expense				
Income				
Total Airfield revenue	398,512.02	304,644.79	93,867.23	30.81%
Total Building and land rent	574,745.25	558,261.33	16,483.92	2.95%
Total Other revenue	38,912.11	19,462.28	19,449.83	99.94%
Total Income	1,012,169.38	882,368.40	129,800.98	14.71%
Gross Profit	1,012,169.38	882,368.40	129,800.98	14.71%
Expense				
Total Administrative expenses	570,324.00	554,989.45	15,334.55	2.76%
Total Maintenance expenses	395,857.56	464,628.96	-68,771.40	-14.8%
Total Expense	966,181.56	1,019,618.41	-53,436.85	-5.24%
Net Ordinary Income	45,987.82	-137,250.01	183,237.83	133.51%
Total Other Income	895,536.83	1,103,155.04	-207,618.21	-18.82%
Total Other Expense	1,156,950.14	1,163,780.68	-6,830.54	-0.59%
Net Other Income	-261,413.31	-60,625.64	-200,787.67	-331.19%
t Income	-215,425.49	-197,875.65	-17,549.84	-8.87%

Financial Reports

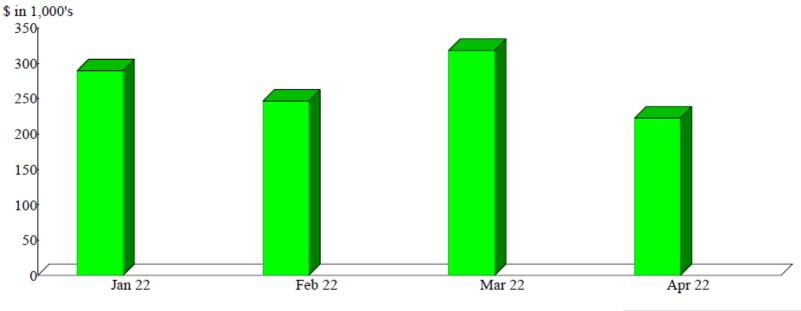
Salina Airport Authority
Capital Additions Budget vs. Actual

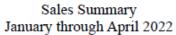
As of April 30, 2022

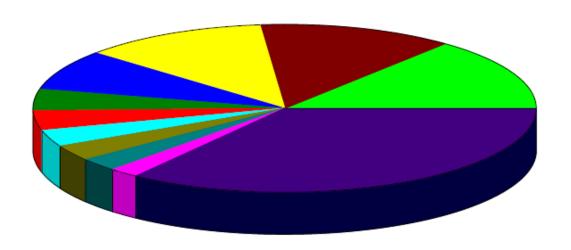
6:30 PM 05/15/2022 Accrual Basis

	Apr 22	Jan - Apr 22	Budget	\$ Over Budget	% of Budget
SSETS					
Fixed Assets					
Fixed assets at cost					
Total Airfeld	47,198	113,471	9,278,875	-9,165,404	1%
Total Buildings & Improvements	211,150	772,144	3,822,583	-3,050,439	20%
Total Equipment	1,484	-9,482	167,500	-176,982	-6%
Total Land		0	38,000	-38,000	0%
Total Fixed assets at cost	259,832	876,133	13,306,958	-12,430,825	7%

Sales by Month January through April 2022

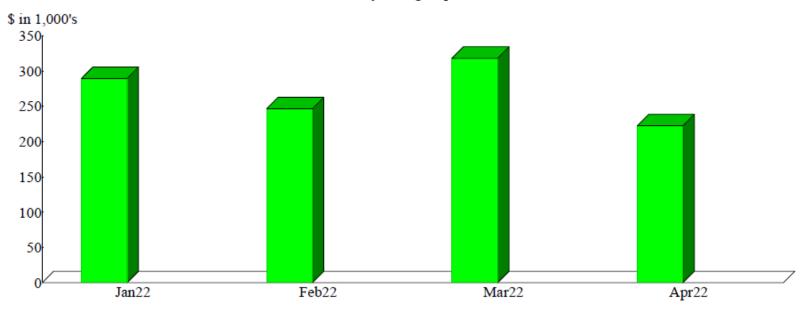


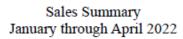


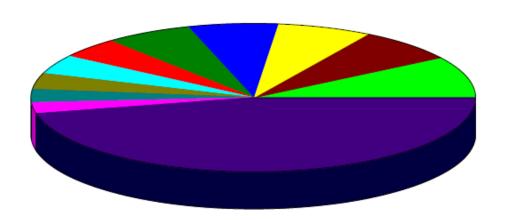


Kansas Erosion Products, LLC	c. 14.16%
Avflight Salina	12.64
1 Vision Aviation, PLLC	12.04
Stryten Salina, LLC	7.88
SFC Global Supply Chain	4.30
Universal Forest Products (UF	P) 3.86
K-State Salina	3.21
108th Aviation Regiment	3.03
Nellis AFB	2.63
Durham School Service, L.P.	2.00
Other	34.25
Total	\$1,076,362.84

Sales by Month January through April 2022







H-00959-1 (Hangar Facility H959 - 2044 S	9.11%
B-01021 (Building #1021 located at 3600	7.33
FFF-Avflight Salina (Fuel Flowage Fee @	6.92
B-00655-3 (Bldg. #655 (96,611 SF) - 2656	6.53
Utility Reimbursement (Utility Reimburse	6.37
Insurance(CP) (Insurance Reimbursement)	4.55
H-0600-1 (Hangar 600 - 20,217 sq. ft.)	4.14
B-00620-1 (Building #620 (30,000 SF) an	3.55
B-00626-1 (Manufacturing facility #626 (3.01
H-00409-1 (FBO Hangar - 2010 Rogers Ct.) 2.40
Other	46.10
Total \$	1,076,362.84

Review of replacement air carrier proposals submitted to the USDOT for scheduled EAS Program air service

TIM ROGERS, A.A.E.

GARY FOSS, ARKSTAR





Bid Proposal

The proposal is for a two-year term with a four-year option.

Denver Air Connection	Option 1	Option 2
Essential Air Service Bid	DEN-SLN	SLNDEN/SLNORD
ERJ145 / 328Jet round trips / week	12	12
EKJ145 / 328Jet round trips / Week	12	(6 RT Each)
Aircraft Data	ERJ145/328Jet	ERJ145/328Jet
Block Hours	1,753	2,003
Available Seats	62,400	62,400
Load Factor	37%	40%
Load Factor	37.0	40%
Passenger Revenue		
Passengers	23,088	24,960
Average Fare	99.00	99.00
Revenue	2,285,712	2,471,040
Expenses		
Aircraft Lease	858,000	858,000
Crew Cost	1,900,734	1,900,734
Maintenance	997,521	1,136,173
Insurance	667,200	667,200
Overhead Facilities/Supplies/Staff	1,152,000	1,152,000
DEN Operating Expense	444,818	296,505
ORD Operating Expense	-	636,316
SLN Operating Expense	444,044	444,044
Deice, Catering and Misc.	163,440	172,800
Marketing	20,000	20,000
Set-Up	20,000	20,000
Fuel Cost	3,564,288	4,073,472
Total Expense	10,232,045	11,377,244
Annual Subsidy Requirement	(7.045.333)	(0.005.554)
Operating Income	(7,946,333)	(8,906,204)
Profit (5%)	511,602	568,862
Total Subsidy	8,457,935	9,475,066
Effective Subsidy Rates		
Subsidy per Trip (97% completion)	6,987	7,827
Subsidy per Passenger	366	380
6% Annual subsidy increase		

Consideration of SAA Resolution No. 22-04 authorizing the offering for sale taxable general obligation temporary notes, Series 2022-1, in an amount not to exceed \$1,000,000.

TIM ROGERS, A.A.E.
SHELLI SWANSON, C.M.

Salina Airport Authority General Obligation Temporary Notes Series 2022-A

Revised Calendar of Events

		Activity	Responsible Party							
						- 1	Иау			
<u>May</u>	11	Draft temporary note terms sheet ("Terms Sheet") distributed for comment	MA	S	М	T	W	R	F	s
	13	Note Sale Resolution forwarded to Authority	BC	1	2	3	4	5	6	7
	18	Authority Board adopts Sale Resolution	1	8	9	10	11	12	13	14
		Comments due on draft Terms Sheet	I/BC/MA	15	16	17	18	19	20	21
		Terms Sheet distributed to potential purchasers	I/MA	22	23	24	25	26	27	28
<u>June</u>	3	Deadline to submit Terms Sheet		29	30	31				
	6	Review Terms Sheets and select Note purchaser	I/BC/MA							
	7	Draft note resolution ("Note Resolution") distributed	BC							
		Draft note purchase agreement ("Purchase Agreement") distributed	BC			J	une			
	10	Comments due on draft Note Resolution and Purchase Agreement	I/BC/MA	s	М	T	W	R	F	s
		Purchaser executes final Purchase Agreement	I/BC		П		1	2	3	4
		Final Bond Resolution forwarded to Authority	BC	5	6	7	8	9	10	11
	15	Results of offering presented to Authority Board	I/BC/MA	12	13	14	15	16	17	18
		Authority Board passes Note Resolution	1	19	20	21	22	23	24	25
		Authority Board executes Purchase Agreement	I	26	27	28	29	30	П	П
		Transcript assembly begins	BC							Τ
	29	Transcript completed and forwarded to Attorney General	BC							
		Note printing complete - Note forwarded to State Treasurer	BC			J	luly			
		Note registration instructions to State Treasurer	BC	s	М	Τ	W	R	F	s
	30	Closing arrangements distributed in writing	MA		П			\Box	1	2
<u>July</u>	1	Transcript approved		3	4	5	6	7	8	9
		Note registered and forwarded to Purchaser	I/BC	10	11	12	13	14	15	16
	7	Closing and delivery of funds	I/BC/MA	17	18	19	20	21	22	23
		-		24	25	26	27	28	29	30
				31	П		\Box	╛	╗	\neg

I = Issuer, Salina Airport Authority BC = Bond Counsel, Gilmore & Bell MA = Municipal Advisor, Stifel, Nicolaus & Company



Review and update of December 15, 2021, windstorm damage assessments, repairs completed to date, and FEMA recovery assistance

SHELLI SWANSON, C.M.
MAYNARD CUNNINGHAM

Consideration of bids received to repair windstorm damaged roofs at buildings B412, B517, and B939.

SHELLI SWANSON, C.M.
MAYNARD CUNNINGHAM

Project:	Bldg. 412 & 939 TPO Roofing			
	December 15,	2021 Storm Da	mage Repair	
Sponsor:	Salina Airport Aut	thority		
Contractor:	WebCon Inc.	Rvan Roofing	Geisler Roofing	
- Contractor.	***************************************	riguniteening	Coldion Rooming	
Bldg 412	\$ 85,886.00	\$ 80,480.00	\$ 85,417.00	
Bldg 939	\$ 62,886.00	\$ 70,658.00	\$ 109,590.91	
Total	\$ 148,772.00	\$ 151,138.00	\$ 195,007.91	
Labor Warranty (years)	5	15	15	
Material Warranty (years)	20	15	15	
Material Availability	2 weeks	90 days	30 days	

Project:	Bldg. 517 Asphalt Shingle Roofing December 15, 2021 Storm Damage Repair			
Sponsor:	Salina Airport Aut	g p		
Contractor:	Geisler Roofing	Bill's Roofing	Hall Contracting	
Bldg 517 Roofing	\$ 14,874.88	\$ 15,354.00	Bid Not Rec'd	
Bldg 517 West Addition Demo	\$ 4,100.00	\$ 7,100.00	Bid Not Rec'd	
Total	\$ 18,974.88	\$ 22,454.00	\$ -	
Labor Warranty (years)	-	10	-	
Material Warranty (years)	30	30	-	
Material Availability	2 weeks	2 weeks	-	
Recommendation	X			

Directors' Forum

KENT BUER, CHAIR

Visitor's Questions & Comments



Staff Reports

TIM ROGERS, A.A.E.

Announcements

- NASA DCOTSS (Hangar 606)
 May 16 June 30
- Bombardier Flight Testing (Hangar H409)May 16 May 20
- Lawrence Livermore National Laboratory (Hangar 600, Room 119)

 May 22 June 15
- Sierra Nevada Corp (Hangar 509) May 24 – June 17

Hangar H626 and Hangar H959 Site Visit

TIM ROGERS, A.A.E.



Adjournment