Salina Airport Authority **Board of Directors Regular Meeting**

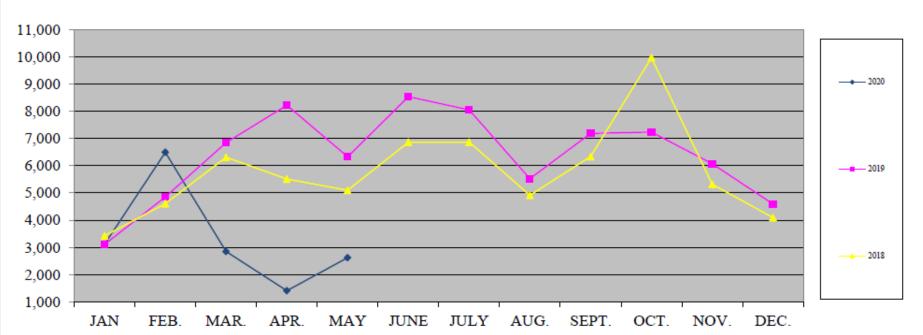
JUNE 17, 2020



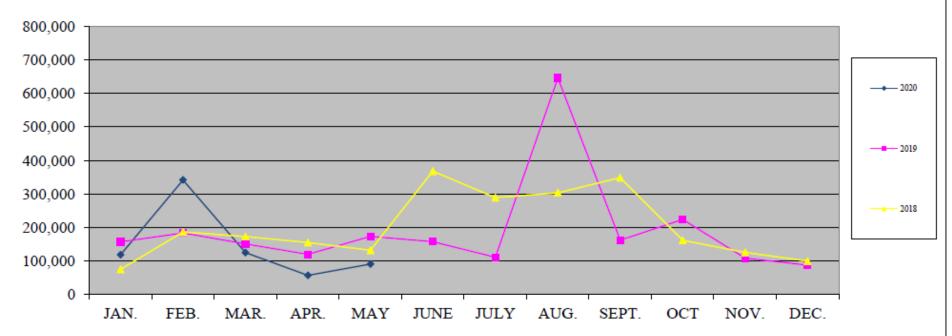
Review of Airport Activity and Financial Reports for the Month ending May 31, 2020

TIM ROGERS, A.A.E. SHELLI SWANSON, C.M.

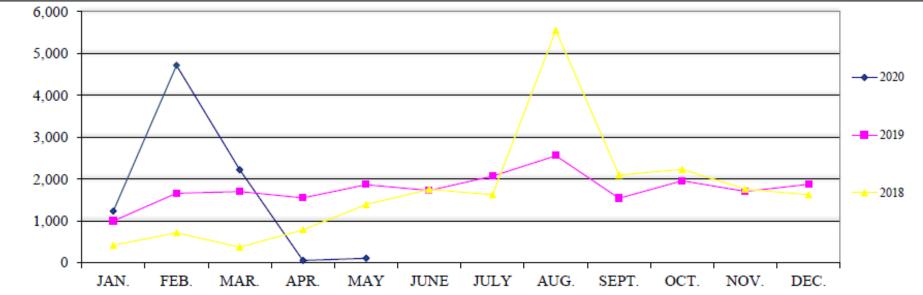


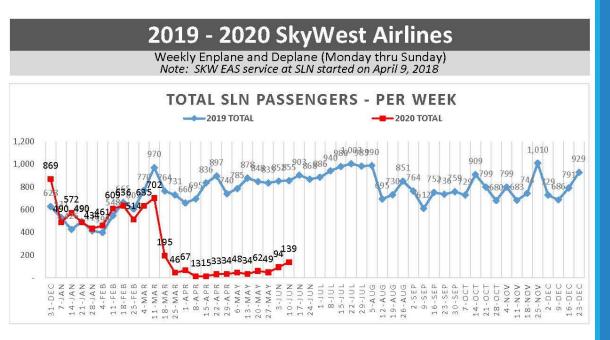




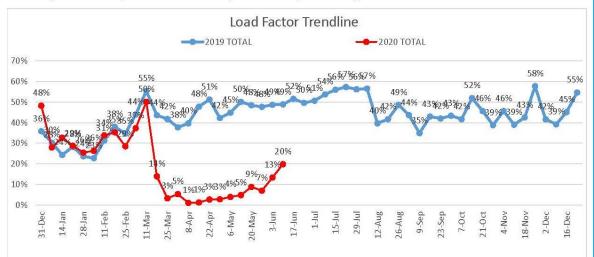








* Passenger numbers reported are unaudited by SKW and subject to change



Weekly Enplanements and Load Factor

Financial Reports

Salina Airport Authority Profit & Loss Prev Year Comparison January through May 2020

4:11 PM

06/11/2020

Accrual Basis

	Jan - May 20	Jan - May 19	\$ Change	% Change
Ordinary Income/Expense				
Income				
Total Airfield revenue	319,001.77	371,815.35	-52,813.58	-14.2%
Total Building and land rent	621,305.67	535,453.61	85,852.06	16.03%
Total Other revenue	90,445.47	49,677.55	40,767.92	82.07%
Total Income	1,030,752.91	956,946.51	73,806.40	7.71%
Gross Profit	1,030,752.91	956,946.51	73,806.40	7.71%
Expense				
Total Administrative expenses	617,532.14	642,403.43	-24,871.29	-3.87%
Total Maintenance expenses	325,587.04	391,048.90	-65,461.86	-16.74%
Total Expense	943,119.18	1,033, <mark>4</mark> 52.33	-90,333. <mark>1</mark> 5	-8.74%
Net Ordinary Income	87,633.73	-76,505.82	164,139.55	214.55%
Other Income/Expense				
Total Other Income	1,851,255.17	1,703,342.91	147,912.26	8.68%
Total Other Expense	1,428,491.25	1,415,411.00	13,080.25	0.92%
Net Other Income	422,763.92	287,931.91	134,832.01	46.83%
let Income	510,397.65	211,426.09	298,971.56	141.41%

Financial Reports

Salina Airport Authority Capital Additions Budget vs. Actual As of May 31, 2020

4:16 PM

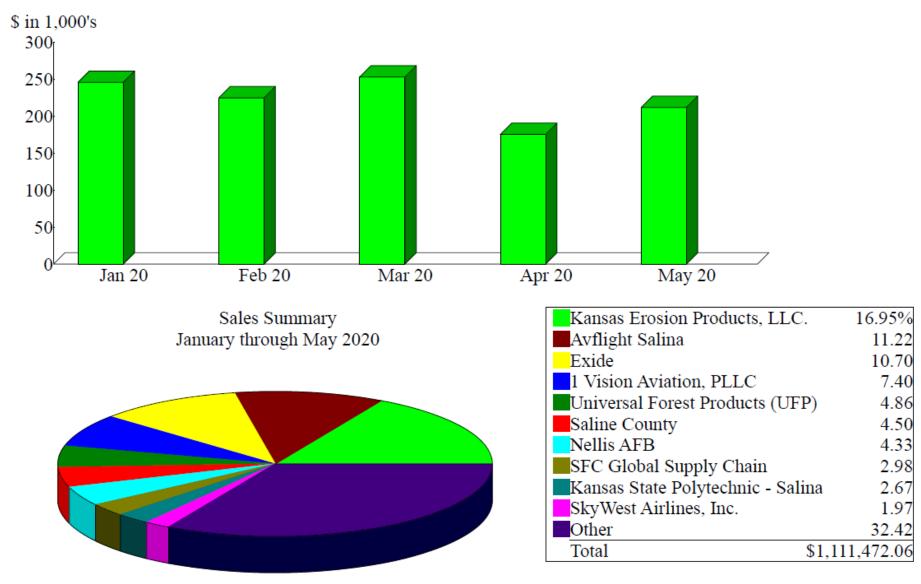
06/11/2020

Accrual Basis

	May 20	Jan - May 20	Annual Budget	+/- Annual Budget	% of Annual Budget
ASSETS					
Fixed Assets					
Fixed assets at cost					
Total Airfeld	231,317	317,223	505,000	-187,777	63%
Total Buildings & Improvements	0	50,205	245,000	-194,795	20%
Total Equipment	18,775	47,642	23,501	24,141	203%
Total Land	13,534	111,878	75,000	36,878	149%
Total Fixed assets at cost	263,626	526,948	848,501	-321,553	62%

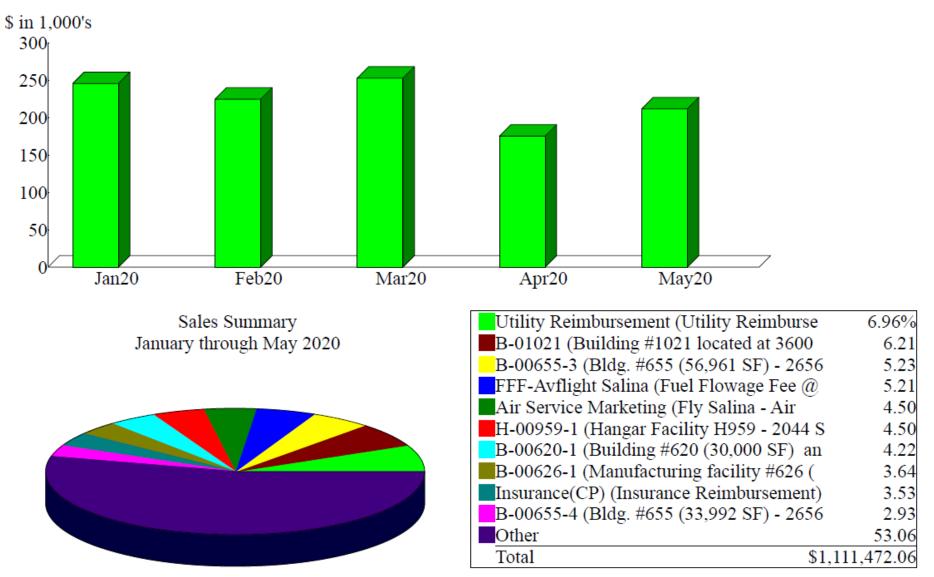
Sales by Month January through May 2020

Dollar Sales



By Customer

Sales by Month January through May 2020



Dollar Sales

By Item

2019 Comprehensive Annual Financial Report Completion Update

SHELLI SWANSON, C.M.



COMPREHENSIVE ANNUAL FINANCIAL REPORT

SALINA AIRPORT AUTHORITY A Component Unit of the City of Salina, Kansas For the Fiscal Years Ended December 31, 2019 and 2018

> Prepared by the Management of the Salina Airport Authority www.salinaairport.com

> > CUSIP #794760XXX

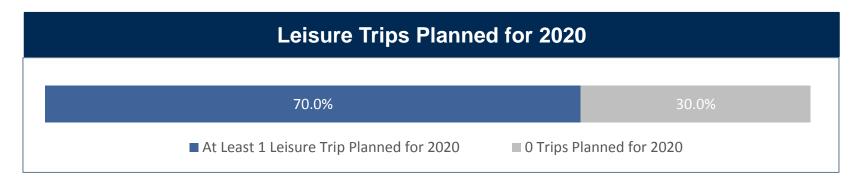
3237 Arnold | Salina, KS 67401 | 785-827-3914 www.salinaairport.com | www.flysalina.com

Airline Industry recovery status and Fly SLN marketing updates

TIM ROGERS, A.A.E.

Environment

70% of surveyed US travelers have at least one leisure trip planned for 2020



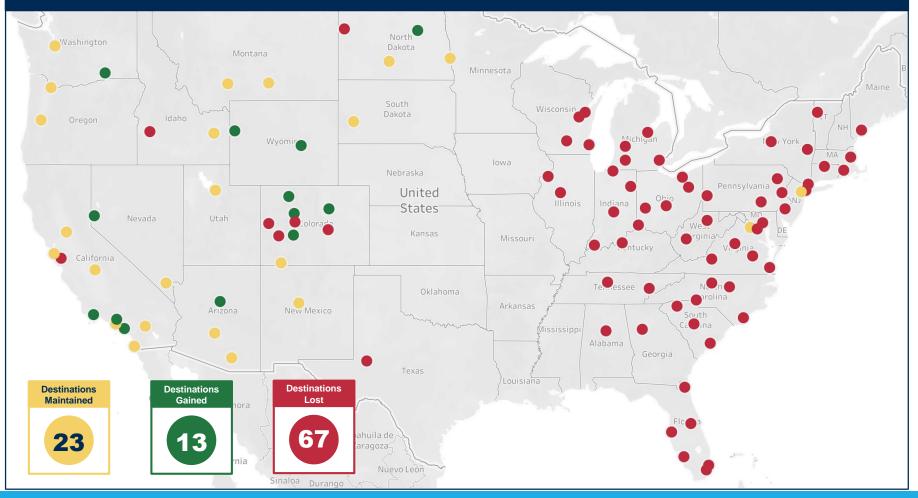
→ Beach destinations and friend/relative visits are the two most likely trip destinations



June Connections

36 roundtrip connecting markets are offered on a two-stop basis. The stop in HYS forces a "multi-city" search to be made in united.com for many city pairs

Two-Stop Round-Trip Connecting Markets Pre/Post COVID Schedule Adjustments



ArkSar

July Connections

The post-COVID schedule adjustment offers Salina 100 domestic round-trip connecting markets connecting over ORD and DEN

Round-Trip Connecting Markets Pre/Post COVID Schedule Adjustments



Media Review

Salina Regional Airport




"Be There" for Facebook and Instagram

Be There

No matter how Sharp the Picture Quality or How Strong the WIFI signal, there's no Substitute. Explore! With Low fares from Salina Regional Airport. Book Now!

Be There (Facebook #4)



"Be There" for Facebook and Instagram

Be There

It is time to Get Out of the House and Celebrate with Family and Friends. Daily Service from Salina to Denver International! Book Now!

Be There (Facebook #6)



"Make a Clean Getaway" for Digital Media

Make a Clean Getaway (Digital #1-2)



Pictures will fade in/out after "sections" as appropriate, interspersed with people from Salina in various activities

Be Here Media Campaign



"Be There" 15 Second Video

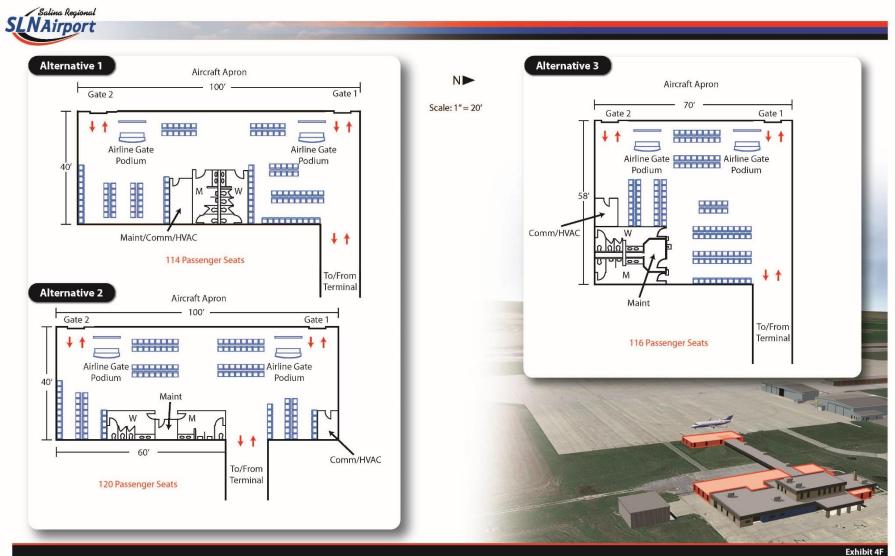
Be There! There's No Substitute... (Video #4)



Review of M.J. Kennedy Air Terminal requirements and estimated costs

TIM ROGERS, A.A.E.





Terminal Area Alternatives Analysis

ARRIVAL/DEPARTURE CONCOURSE ALTERNATIVES



Exhibit 4J
CIRCULATION AND PARKING ALTERNATIVE C



Table 4A provides a summary comparison of costs for the three options. Besides the constructions costs prepared by Hutton, Coffman Associates prepared estimates for fixtures and fittings, communications, security controls, special systems and baggage handling systems that would not be owned by the TSA, the airlines, or other tenants of terminal. Design, survey, inspection, and project administration were estimated at 18 percent. A planning level contingency of 15 percent was added to the subtotal for the estimated total development cost of each option.

As might be expected, expansion of the existing terminal resulted in the lowest terminal building cost. Site B had the lowest parking lot and access development cost, primarily because the parking and access loop would be developed entirely on old military pavement. Site B also had the lowest cost for utility extension because of its proximity to existing utilities.

Table 7A Terminal Development Cos	t Compai	ison				
	Existing Terminal		New Terminal Site A		New Terminal Site B	
Terminal Building Develo	pment					
Basic Construction	\$	5,264,000	\$	6,903,000	\$	6,905,000
Fixtures & Fittings		170,000		230,000		230,00
Comm/Special Systems		210,000		288,000		288,000
Baggage Handling Systems		125,000		125,000		125,000
Terminal Building Total	\$	5,769,000	\$	7,546,000	\$	7,548,000
Aircraft Apron Improvements	\$	0	\$	0	\$	2,612,000
Parking Lot and Access Development	\$	2,105,000	\$	3,297,000	\$	1,409,000
Site Utility Extensions	\$	248,000	\$	429,000	\$	130,000
Design/Inspection/ Administration (18%)	\$	1,462,000	\$	2,029,000	\$	2,106,000
Development Subtotal	\$	9,584,000	\$	13,301,000	\$	13,805,000
Planning Level Contingency (15%)	\$	1,438,000	\$	1,995,000	\$	2,071,000
Development Total	\$	11,022,000	\$	15,296,000	Ś	15,876,000

The existing terminal expansion as well as Site A had no significant costs for apron improvements as both use the current terminal apron ramp which will be adequate for the planning horizons. Site B, however, will require a major mill and overlay of the old military ramp it sits on as well as the taxiways that access the ramp. These apron improvement costs result in Site B being the most expensive alternative.

As shown on the table, development of the existing terminal was found to be the lowest cost, with Site A nearly 40 percent more expensive.

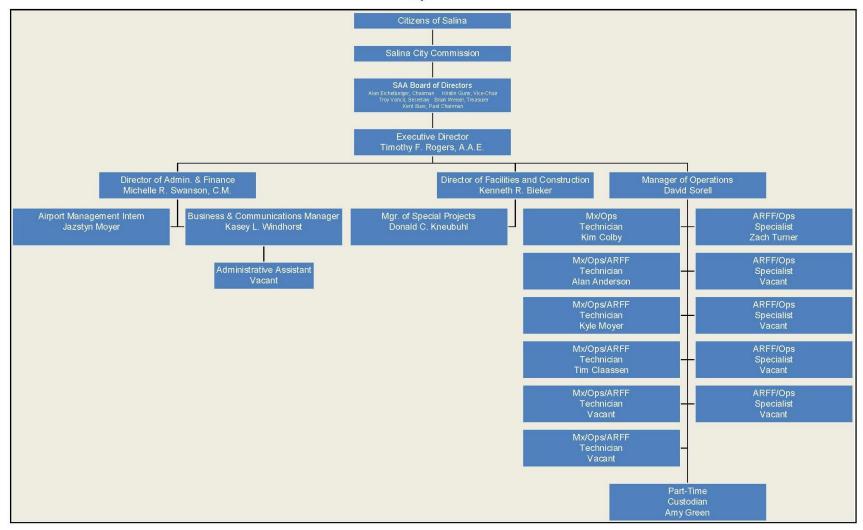
Salina Airport Authority staffing requirements and recruitment efforts

TIM ROGERS, A.A.E.

SHELLI SWANSON, C.M.



July 2020



Directors' Forum

ALAN EICHELBERGER, CHAIRMAN

Visitor's Forum

ALAN EICHELBERGER, CHAIRMAN

Staff Reports

TIM ROGERS, A.A.E.

Staff Reports

- New aircraft storage hangar construction project
- Building B824 renovation project

Announcements

KASEY WINDHORST



Adjournment