#### EXECUTIVE DIRECTOR



3237 Arnold Ave. Salina, Kansas 67401 Telephone (785) 827-3914 • FAX (785) 827-2221 • email trogers@salair.org

**DATE:** March 13, 2020

**TO:** SAA Board of Directors

**FROM:** Tim Rogers and Shelli Swanson

**SUBJECT:** March 18, 2020 SAA Annual Board Meeting

Enclosed are items for your review prior to Wednesday's meeting. Please note that the meeting will be held in the **second-floor conference room, Hangar 600, 2720 Arnold Ct**. A map showing the location of Hangar 600 is enclosed in your board meeting packet.

The meeting will be the board's annual meeting at which time reappointed board members, Kent Buer and Alan Eichelberger will accept the appointment and sign the oath of office. The board members will also elect officers for 2020 - 2021.

Wednesday's meeting will address the following 2020 Airport Authority operating plan priorities.

- Exceed budgeted operating revenue and expense amounts.
- Secure new sources for operating revenue.
- Compliance with the Kansas Open Meetings Act and Kansas Open Records Act

Please note the following agenda comments.

<u>Agenda Item #6 – Review of airport activity and financial reports for the month ending February 29, 2020</u> (Rogers and Swanson)

#### <u>Airport Activity – Air Traffic</u> (Rogers)

The Salina air traffic control tower (ATCT) recorded 6,494 operations during February 2020 which was a 34% increase as compared to the February 2019 total of 4,852. For the year-to-date, a total of 9,603 operations have occurred at the Salina Airport which is 21% more than the February 2019 YTD total of 7,954. K-State professional flight training has been the significant contributor to the higher traffic count.

#### Airport Activity - Fuel Flowage (Rogers)

February 2020 fuel flowage came in at 341,329 gallons which is 86% more than the February 2019 total of 183,334 gallons. For the year to date a total of 459,666 gallons have been delivered which is 35% more than the 2019 YTD total of 339,865 gallons. Ft. Riley charter flights were the main reason for the increase in Jet A fuel delivered.

During the remainder of 2020, YTD fuel flowage numbers are expected to increase due to deployments scheduled by NOAA, NASA, JSOC and continued Ft. Riley charter flights. There have been no cancellations as of this date.

#### <u>Airport Activity – Passenger Enplanements</u> (Rogers)

During February 2020 SkyWest enplaned 1,112 passengers, which was a 3% increase over the February 2019 total of 1,075 passengers. The February YTD total passenger count was 2,344 which was a 13% increase over the January 2019 YTD total of 2,071. February 2020 marks the point of a plateauing for passenger growth. The March 5 schedule change was designed to move beyond the February 2020 plateau and continue growing the market.

Ft. Riley charter flights accounted for an additional 3,604 passenger enplanements during February 2020.

#### Financial Reports – Comments and Notes (Swanson)

As we ended February, total operating income arrived 1% over budget or \$5,655. Revenue derived from Fort Riley APOE/D charter flights provided an early in the year boost to fuel flowage and landing fees. The short-term leasing trend continues to remain positive and we are finalizing FOL contracts for our scheduled spring and summer activities.

Administrative expenses ended up 11% under budget at the end of February while maintenance expenses arrived 6% over bringing total operating costs under budget 5% or \$19,060. YTD net operating income before depreciation equaled \$37,296.

The below table represents the disbursements from the bond proceed fund account during February.

# Salina Airport Authority Account QuickReport As of February 29, 2020 Name Memo Split

		Туре	Date	: Num :	Name	Memo	Split	Amount	Balance
	Cash in I	Bank-Bond F	unds						231,714.05
	Cash i	in Bank-KMIF	•						231,714.05
	GO	Temp Notes	Series 2019-1						231,714.05
•	Gene	eral Journal	02/28/2020	2708		Bond payment - 2019-1 Temp Notes	Accrued deb	-30,781.25	200,932.80 ◀
	Depo	sit	02/29/2020			Interest	Interest incom	228.14	201,160.94
	Tota	I GO Temp N	otes Series 2019	9-1				-30,553.11	201,160.94
	Total C	ash in Bank-	KMIP					-30,553.11	201,160.94
	Total Cas	sh in Bank-Bo	nd Funds					-30,553.11	201,160.94
	TOTAL							-30,553.11	201,160.94

#### Financial Reports – February 2020 Significant Expenditures/Payables Report Enclosed

#### Financial Reports – Accounts Receivable Past Due 31 days or more as of March 13, 2020 (Swanson)

<b>Account</b>	<b>Amount</b>	<b>Days</b>	<b>Comments</b>
Terry Belcher	\$25	>61	Finance charges
Troy Brockway	\$57	31-60	T-hangar rental
K-State Polytechnic	\$40	31-60	Gate cards
Salina Aircraft Services	\$225	31-60	Land rental

#### **Short-term Leasing Activity**

Trusted Energy, LLC, Inc. has leased Bldg. 713 Unit B (10,000 sq. ft.) for refurbishing wind turbine generators. The lease will commence March 15, 2020 at a monthly rental rate of \$5,800 plus utility costs for a term of up to 1-year with an option to renew for an additional year.

On Feb. 27, the SAA executed a 29-day contract with Nellis, AFB for the leasing of portions of Hangar 600, ramp space and equipment. This contract rental is \$34,070 and will mark the 6<sup>th</sup> return of the 34 Weapons Squadron to Salina since the Fall of 2017.

### Agenda Item #7 – Review and Consideration of a Terminal Building Concession Agreement with Mahaska Bottling Company (Swanson)

At the board's February 19, 2020 meeting staff presented the rankings of the two firms that submitted proposals for the 2020 – 2023 M.J. Kennedy Air Terminal food and beverage concession. Mahaska's proposal was ranked number one based on the company's product variety, proposed markets layouts for both the lobby and gate area, route service and proposed commission rates.

At the meeting the board will review the proposed agreement with Mahaska.

#### Agenda Item #8- Election of SAA Board of Directors Officers and Board Assignments for 2020-2021 (Weisel)

The recommended slate of officers for 2020 -2021 is as follows:

Chair	Alan Eichelberger
Vice-Chair	Kristin Gunn
Secretary	Troy Vancil
Treasurer	Brian Weisel
<b>Past Chairman</b>	Kent Buer

The recommended committee assignments for 2020 -2021 are as follows:

Salina Area Chamber of Commerce Board of Directors	Alan Eichelberger			
<b>SAA Finance and Audit Committee</b>	Brian Weisel Kent Buer			
Schilling Project CEO Working				
Group	Kristin Gunn			
Salina Community Economic Developmet Organization	Troy Vancil			

#### Agenda Item #9 - Consideration of SAA Resolution No. 20-01 (Swanson)

Enclosed is a copy of the 2020 resolution that designates the banks used by the Airport Authority. The resolution also specifies individuals authorized to sign SAA checks and defines the number of signatures required on each check.

**Recommendation:** Approval of SAA Resolution No. 20-01

#### Agenda Item #10 – Review of the SAA Board of Directors Reference Manual (Rogers and Bengtson)

The SAA board members reference manual has been revised and updated. The revisions and updates will be reviewed at Wednesday's meeting. We focus on a review of the Kansas Open Meetings Act and the Kansas Open Records Act.

#### STAFF REPORTS

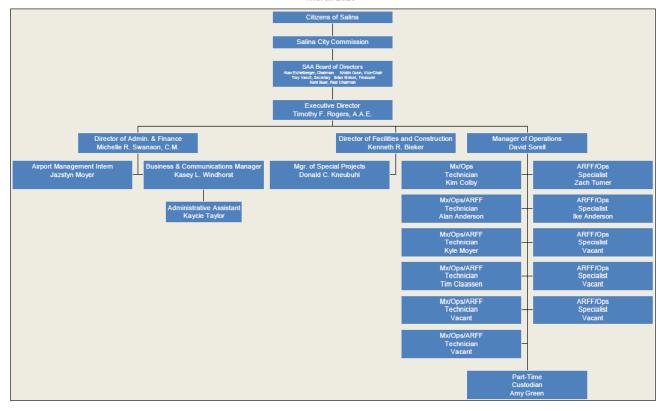
#### **SAA Staff Changes** (Windhorst)

The Salina Airport Authority is pleased to announce that Tim Claassen has accepted the full-time Maintenance, Operations and Aircraft Rescue Fire Fighting (ARFF) Technician position. Tim's previous experience with building construction and grounds maintenance will make him a great addition to the SAA team. We are excited to have him on board.

Due to two (2) recent employee resignations, applications are being accepted for a full-time Aircraft Rescue Firefighting (ARFF) and Operations Specialist positions. We will be seeking to hire three (3) ARFF specialists since we are now down to minimal staffing for FAA required ARFF services.

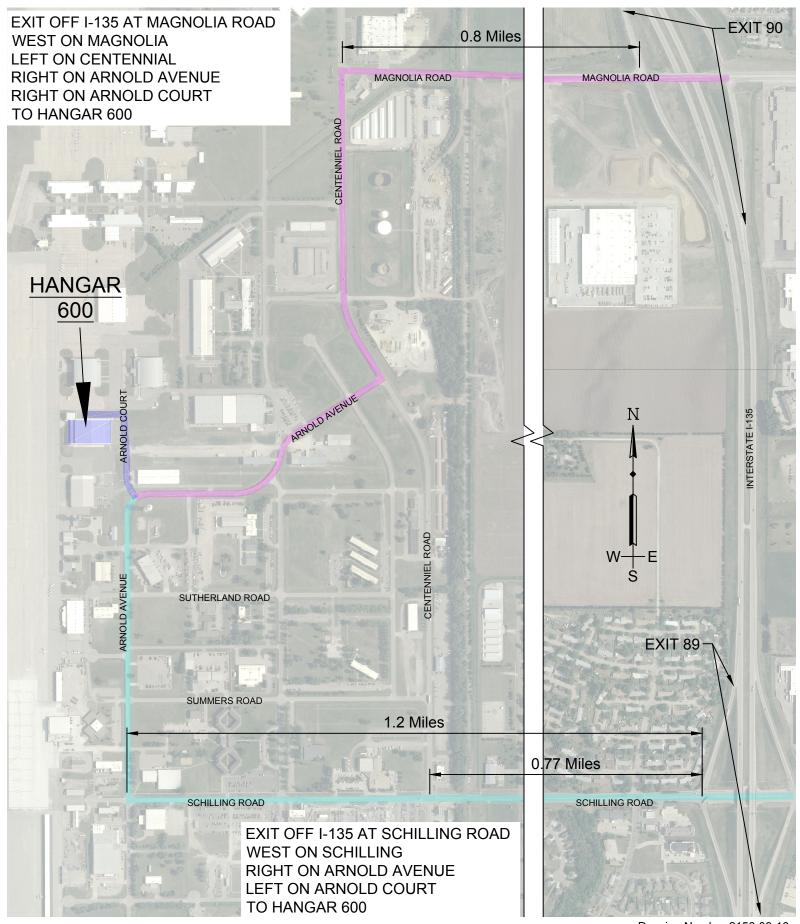
Additional information related to employment with the Salina Airport Authority can be found online at <u>salinaairport.com</u> under the public information tab.





Please contact me if you have any questions or comments.

### DIRECTIONS TO HANGAR 600 (2720 ARNOLD COURT)



#### SALINA AIRPORT AUTHORITY ANNUAL BOARD MEETING

#### Hangar H600, Second Floor Conference Room 2720 Arnold Court March 18, 2020 – 8:00 AM

#### **AGENDA**

#### **Action Items**

- 1. Call to order and determine that a quorum is present and confirm that the meeting notice has been published. (Buer)
- 2. Recognition of guests. (Buer)
- 3. Additions to the agenda and agenda overview. (Rogers)
- 4. Acceptance of Appointment and Oath and Office by Kent Buer and Alan Eichelberger. (Rogers)
- 5. Approval of the minutes of the February 19, 2020 regular board meeting. (Buer)
- 6. Review of airport activity and financial reports for the month ending February 29, 2020. (Rogers and Swanson)
- 7. Review and consideration of a terminal building concessions agreement with Mahaska Bottling Company, Salina, KS. (Swanson)
- 8. Election of officers and board member committee assignments for 2020-2021. (Buer)
- 9. Consideration of SAA Resolution 20-01 designating the various bank depositories of the Salina Airport Authority. (Swanson)
- 10. Review of the SAA board of directors' reference manual, Kansas Open Meetings Act and Kansas Open Records Act. (Rogers and Bengtson)

**Directors' Forum** (Buer)

**Visitor's Questions and Comments** (Buer)

**Staff Reports and Announcements** (Rogers)

Adjournment (Buer)







#### **ACCEPTANCE OF APPOINTMENT**

The Undersigned hereby certifies that he is qualified to accept the appointment and does hereby accept his appointment as a member of the Board of Directors of the Salina Airport Authority of the City of Salina, Kansas, for a term of three (3) years commencing on the 18<sup>th</sup> day of March, 2020 and ending on the 28<sup>th</sup> day of February, 2023 in accordance with and subject to the policies and standards governing the qualifications, appointments and conduct of the members of the aforesaid Board of Directors of the Salina Airport Authority of the City of Salina, Saline County, Kansas, all as provided for by the Ordinance of the City of Salina, Kansas, and the General Statutes of Kansas.

WITNESS my hand this 18th day of March, 2020.

	Kent Buer
OATH OF	OFFICE
STATE OF KANSAS, SALINE COUNTY, ss:	
I do solemnly swear (or I do solemnly, s support the Constitution of the United States a faithfully discharge the duties as a member o Authority. So help me God (or, and this I do und	f the Board of Directors of the Salina Airport
	Kent Buer
Subscribed and sworn (affirmed) to befor	e me this 18 <sup>th</sup> day of March, 2020.
	Notary Public
My Appointment expires	
Filed with me this day of	, A.D., 2020.
	City Clerk

#### **ACCEPTANCE OF APPOINTMENT**

The Undersigned hereby certifies that he is qualified to accept the appointment and does hereby accept his appointment as a member of the Board of Directors of the Salina Airport Authority of the City of Salina, Kansas, for a term of three (3) years commencing on the 18<sup>th</sup> day of March, 2020 and ending on the 28<sup>th</sup> day of February, 2023 in accordance with and subject to the policies and standards governing the qualifications, appointments and conduct of the members of the aforesaid Board of Directors of the Salina Airport Authority of the City of Salina, Saline County, Kansas, all as provided for by the Ordinance of the City of Salina, Kansas, and the General Statutes of Kansas.

WITNESS my hand this 18th day of March, 2020	).
Ala	n Eichelberger
OATH OF OFFI	<u>CE</u>
STATE OF KANSAS, SALINE COUNTY, ss:	
I do solemnly swear (or I do solemnly, sincere support the Constitution of the United States and the faithfully discharge the duties as a member of the I Authority. So help me God (or, and this I do under the	Constitution of the State of Kansas and Board of Directors of the Salina Airport
Ala	n Eichelberger
Subscribed and sworn (affirmed) to before me t	his 18 <sup>th</sup> day of March, 2020.
No	tary Public
My Appointment expires	
Filed with me this day of	, A.D., 2020.
City	y Clerk

#### MINUTES OF THE REGULAR MEETING OF THE BOARD OF DIRECTORS OF THE SALINA AIRPORT AUTHORITY FEBRUARY 19, 2020 HANGAR 600 SECOND FLOOR CONFERENCE ROOM

#### Call to Order

The meeting was called to order at 8:00 AM by Chairman Kent Buer. Chairman Buer confirmed that a quorum was present and that the meeting notice was published.

#### Attendance

Attendance was taken. Chairman Buer, Directors Eichelberger, Vancil, Weisel, and Gunn were present. Also present were Executive Director Tim Rogers; Director of Administration and Finance Shelli Swanson; Administrative Assistant Kaycie Taylor, and Attorney Greg Bengtson. Bob Vidricksen, Saline County Commissioner; Eric Brown, Salina Area Chamber of Commerce; LaTron North, Salina Area Chamber of Commerce; Mitch Robinson, Salina Community Economic Development Organization and Melissa Hodges, Salina City Commissioner were guests.

#### Additions to the Agenda

Chairman Buer asked if there were any additions. Executive Director Rogers stated there were no additions

#### **Minutes**

Chairman Buer asked if the board members had additions or corrections to the minutes of the January 22, 2020 regular board meeting. Director Weisel moved, seconded by Director Eichelberger to approve the minutes of the January 22, 2020 regular board meeting. Motion passed unanimously.

Chairman Buer asked if the board members had additions or corrections to the minutes of the January 29, 2020 special joint meeting. Director Weisel moved, seconded by Director Eichelberger to approve the minutes of the January 29, 2020 special joint meeting. Motion passed unanimously.

#### **Airport Activity and Financial Reports**

Executive Director Rogers reported on airport activity for the month of January 2020. The Salina Air Traffic Control Tower (ATCT) recorded 3,109 operations during January 2020 which was comparable to the January 2019 total of 3,102. Rogers noted that January air traffic is consistently low due to K-State Aviation's semester break and weather conditions. The January 2020 fuel flowage came in at 118,337 gallons, which was 24% decrease from the January 2019 total of 156,531 gallons. Rogers stated that numbers should increase significantly during the next month with deployments from Fort Riley and business jet traffic. SkyWest reported 1,232 total passengers during January 2020 which was 24% more than the January 2019 total of 996 total passengers. The airline's total passenger count was 2,497 which was a 16% increase over the January 2019 total of 2,148.

Swanson reported on the financials for the month of January 2020. Total operating income arrived \$15,348 of budget projections and is tracking 6.4% behind 2019. Total operating expenses arrived at 7% under budget and is tracking 8% less than 2019, or \$16,220, bringing net income before depreciation to \$4,722. Chairman Buer directed staff to file the financials for audit.

#### Advanced Bookings on United/SkyWest Flights

Executive Director Rogers reviewed the upcoming schedule change for United/SkyWest flights, which includes nonstop flights to Denver and an earlier departure and arrival time for Chicago. Gary Foss of The Arkstar Group stated at last month's board meeting that the schedule change would increase 2020 passenger enplanements. Rogers reviewed air service key performance indicators prepared by The Arkstar Group, showing the following three contribution factors:

- Nonstop Salina to/from Denver flights
- Earlier (12:35 P.M.) departure and arrival (2:30 P.M.) to Chicago
- A full Saturday schedule to/from Denver and to/from Chicago

Rogers noted that this schedule also comes during a time of year when passenger enplanements start to increase through the spring and summer. Initial review of advance bookings shows a significant increase for enplanements.

#### **Aviation and Aerospace Business Recruitment Update**

Executive Director Rogers reviewed the current available space (hangars H509, H600, and H606) and several prospects for each hangar. These prospects include both manned and unmanned aviation companies and are a direct result of the joint efforts of the Airport Authority, Salina Community Economic Development Organization, City of Salina, Saline County, Salina Area Chamber of Commerce, Kansas State University, Kansas Department of Commerce, Governor's Military Council, Arkstar, and Baker Donelson.

### Renewal of the Economic Development Services Agreement with the Salina Area Chamber of Commerce

Executive Director Rogers introduced Eric Brown, CEO of the Salina Area Chamber of Commerce. Brown updated the board on the successful recruitment of aviation and aerospace businesses to the Salina Airport, stating that the ability to attract these types of businesses relies on the ability to obtain, train, and retain a skilled work force. Brown reviewed the specific tasks implemented by the Chamber and included in the agreement to successfully recruit aviation workers.

Rogers noted that the 2019 agreement contracts with the Chamber on a year-to-year basis from 2019 to 2023 for aviation and aerospace workforce recruitment at a cost of \$7,500. The agreement can be renewed for 2020 at the same annual cost.

Rogers recommended approval of the renewal of the economic development services agreement with the Salina Area Chamber of Commerce.

Director Vancil moved to approve the renewal of the economic development services agreement

with the Salina Area Chamber of Commerce, seconded by Director Gunn. Motion passed unanimously.

#### **Staff Reports**

#### **Events**

Rogers reviewed the following events and FOL activity scheduled for 2020.

January 10 - January 17, 2020 303<sup>rd</sup> Fighter Squadron

February 2 - March 8, 2020 Top Aces

March 13 - April 10, 2020
April 4 - April 9, 2020
May 11 - June 15, 2020
May 28 - May 21, 2020
May 28 - May 21, 2020
May 11 - June 15, 2020
May 28 - May 21, 2020
May 28 - May 21, 2020
May 28 - May 21, 2020

May 28 – May 31, 2020 Ford Tri-Motor June 19 – July 24, 2020 NASA DCOTTS

September 11 – October 2, 2020 34<sup>th</sup> Weapons Squadron

September 17 – September 27, 2020 U.S. National Aerobatics Championships

#### **FAA Airport Certification Inspection**

Rogers notified the board that the FAA's annual airport certification inspection was completed February 3-4, 2020 and reviewed several items of correction. Rogers stated that the majority of these corrections are issues with runway and taxiway markings, due to the damage caused by snow removal during the winter. Temperatures have not been warm enough to repair the damaged areas and repairs will not occur until the weather is warmer. Rogers also noted a cracked light lens on Avflight fuel truck #3, a damaged section of perimeter fencing, water ponding on Taxiway Alpha, erosion by a concrete light base, and an issue with an in-pavement light on Runway 17/35 that will need to be corrected. The ponding on Taxiway Alpha will have a temporary correction, with the final correction occurring during the Runway 17/35 rehabilitation project.

#### Request for Proposals for Terminal Building Food and Beverage Retail Vending Services

Director of Administration and Finance, Shelli Swanson, reviewed the request for proposals for food and beverage retail vending at the terminal building. Swanson stated that two proposals were received, one from the current vendor, Premier Food Services, and another from Mahaska Bottling Company. Swanson reviewed key points from both proposals. Airport Authority staff rated each proposal and ranked Mahaska as the best and responsive proposal. Swanson reviewed the changes that Mahaska will make, including a second point-of-sale in the gate area.

#### March 18, 2020 Annual Board Meeting

Rogers informed the board of the intended agenda at the annual board meeting next month. Along with the regular annual agenda, the board will review both the Kansas Open Meetings Act and Kansas Open Records Act.

#### **Announcements**

Swanson presented Board Attorney, Greg Bengtson with a gift from Kansas State University to show their appreciation for his lecture on airport law during a recent airport management class.

Upon a motion duly made, the meeting adjourned at 9:30 A.M.	
Minutes approved at the March 18, 2020 Board Meeting.	
Secretary	
	(SEAL)

#### SALINA AIRPORT AUTHORITY AIRPORT ACTIVITY REPORT 2020

#### AIR TRAFFIC/ATCT

February, 2020 6,494 Operations

750 Instrument Operations

432 Peak Day

February, 2019 4,852 Operations

625 Instrument Operations

505 Peak Day

 January 2020 - February 2020
 9,603 Operations

 January 2019 - February 2019
 7,954 Operations

 January 2018 - February 2018
 8,019 Operations

FUEL.	.FT	OW.	ACE

TUELTLUMAGE	
February, 2020	341,329 Gallons
February, 2019	183,334 Gallons
January 2020 - February 2020	459,666 Gallons
January 2019 - February 2019	339,865 Gallons
January 2018 - February 2018	261.312 Gallons

		Avflig	ht
			Self-fuel
	Avflight	Military/Gov't	Station
KSU-S	Salina	Portion	Portion
11,194	330,135	28,465	41
6,413	176,921	61,927	425
14,173	445,493	68,132	41
9,851	330,014	134,431	847
10,280	251,032	107,193	919

**TOTAL** 

2,222

2,185

SkyWest Airlines	<b>ENPLANEMENTS</b>	DEPLANEMENTS
February, 2020	1,112 Passengers	1,110 Passengers
February, 2019	1,075 Passengers	1,110 Passengers

January 2020 - February 2020	2,344 Passengers
January 2019 - February 2019	2,071 Passengers
January 2018 - February 2018	728 Passengers

#### **ENPLANEMENTS - Charter Flights**

February, 2020	3,604 Passengers
February, 2019	584 Passengers
January 2020 - February 2020	3,604 Passengers
January 2019 - February 2019	584 Passengers
January 2018 - February 2018	401 Passengers

#### **TOTAL ENPLANEMENTS - Scheduled Flights & Charter Flights**

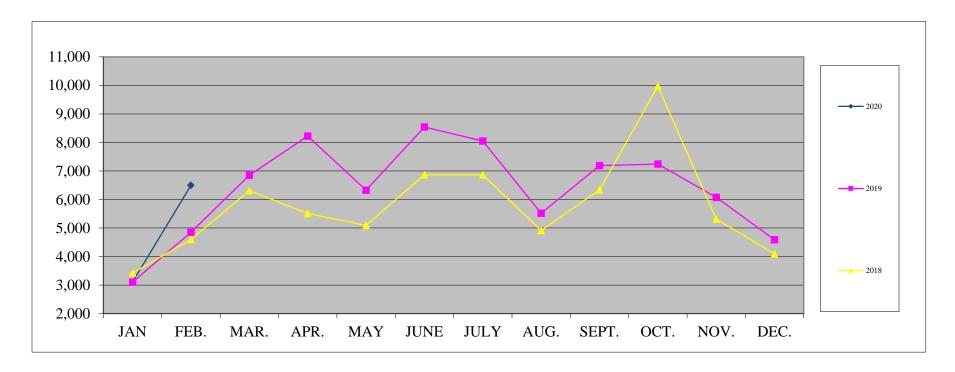
February, 2020	4,716 Passengers
February, 2019	1,659 Passengers
January 2020 - February 2020	5,948 Passengers
January 2019 - February 2019	2,655 Passengers
January 2018 - February 2018	1,129 Passengers

#### AIRPORT TRAFFIC RECORD 2019 - 2020

	IT INER ANT								
	AC	AT	GA	MI	Total Itinerant	Civil	Military	Total Local	Total Operations
2020	AC	AI	UA	IVII	1 Otal Itiliciant	CIVII	wiiitary	1 Otal Local	1 otai Operations
January, 20	134	675	488	252	1,549	1,192	368	1,560	3,109
February, 20	125	2,095	594	(nananaranarananananarananara	3,036	3,196		3,458	
March, 20									
April, 20									
May, 20	·	·····	»»		~~~~~~~~~~~~~~~~~~~~~~~~~~~~~~~~~~~~~~		·····	,,,,,,,,,,,,,,,,,,,,,,,,,,,,,,,,,,,,,,	
June, 20		3							
July, 20									
August, 20									
September, 20								,,,,,,,,,,,,,,,,,,,,,,,,,,,,,,,,,,,,,,,	
October, 20									
November, 20									
December, 20									
Totals January - February	259	2,770	1,082	474	4,585	4,388	630	5,018	9,603
2019	1								
January, 19	61	819	600	258	1,738	992	372	1,364	3,102
February, 19	104	1,553	555	,	,,,,,,,,,,,,,,,,,,,,,,,,,,,,,,,,,,,,,,	2,232	197	2,429	4,852
March, 19		}							
April, 19		}							
May, 19									
June, 19									
July, 19									
August, 19			***************************************						
September, 19		}							
October, 19									
November, 19									
December, 19									
Totals January - February	165	2,372	1,155	469	4,161	3,224	569	3,793	7,954
Difference	94	398	-73	5	424	1,164	61	1,225	1,649
YTD % Change	57%	17%	-6%	1%	10%	36%	11%	32%	21%
Legend:	AC: Air Ca	rrier		AT: Air Ta	avi				
	GA: Genera			MI: Military					

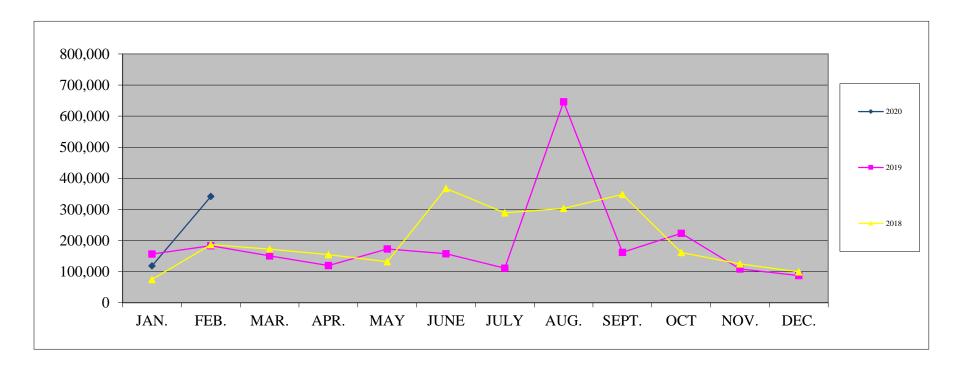
#### **AIR TRAFFIC**

	<u>JAN</u>	FEB.	MAR.	APR.	MAY	<u>JUNE</u>	<b>JULY</b>	AUG.	SEPT.	OCT.	NOV.	DEC.	<b>TOTAL</b>
2020	3,109	<u>6,494</u>											<u>9,603</u>
2019	3,102	4,852	6,848	8,225	6,328	8,541	8,051	5,520	7,187	7,240	6,072	4,587	76,553
2018	3,418	4,601	6,312	5,510	5,094	6,865	6,865	4,910	6,336	9,974	5,317	4,091	69,293
2017	3,539	6,598	5,329	5,340	4,253	4,338	3,613	4,717	7,081	6,177	6,062	4,094	61,141
2016	4,422	7,789	7,962	7,312	6,898	8,011	5,877	4,789	7,593	6,052	5,458	4,948	77,111
2015	6,918	7,133	8,557	8,870	8,022	7,268	8,089	5,426	8,846	11,367	8,753	7,101	96,350
2014	6,511	6,887	7,143	8,426	8,365	7,234	7,423	5,756	9,035	10,496	8,316	5,509	91,101
2013	5,341	7,146	7,440	7,349	7,336	8,291	6,696	6,694	8,755	10,136	7,946	7,001	90,131
2012	4,642	6,700	8,189	8,002	11,819	7,532	7,635	7,802	10,478	10,292	8,838	5,409	97,338
2011	3,088	3,880	4,632	5,671	5,418	6,379	5,639	4,804	9,355	9,249	6,138	4,954	69,207
2010	2,760	4,430	5,743	5,964	4,611	4,572	4,364	4,009	6,816	7,653	5,100	4,429	60,451



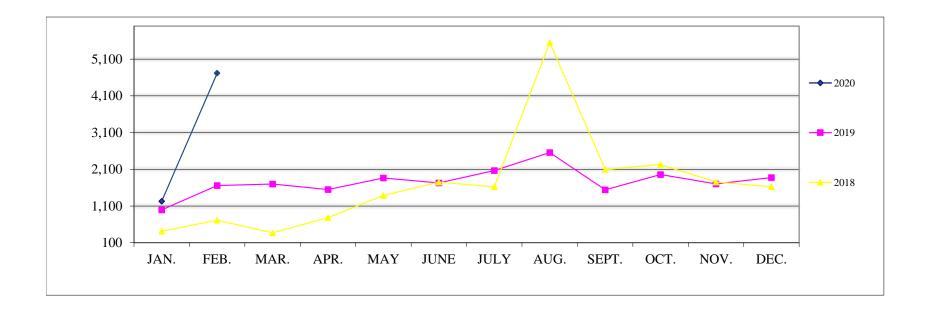
FUEL FLOWAGE
Gallons of Fuel Sold at SLN

	JAN.	FEB.	MAR.	APR.	MAY	<u>JUNE</u>	<u>JULY</u>	AUG.	SEPT.	<u>OCT</u>	NOV.	DEC.	<b>TOTAL</b>
2020	118,337	341,329											<u>459,666</u>
2019	156,531	183,334	150,881	119,745	172,835	157,376	111,147	645,834	161,888	223,382	108,525	87,182	2,278,659
2018	74,807	186,507	172,561	154,513	131,941	367,663	288,977	303,273	348,454	161,563	125,129	99,437	2,414,825
2017	115,075	588,072	203,387	149,134	143,801	211,351	160,134	126,751	418,616	172,614	200,050	133,173	2,622,158
2016	80,221	136,763	130,990	94,673	153,410	132,964	208,846	375,330	137,906	126,983	100,764	182,062	1,860,912
2015	176,746	188,406	290,470	132,543	128,100	126,428	237,782	108,581	143,816	717,601	147,853	89,277	2,487,603
2014	115,573	135,651	112,694	95,549	110,387	282,468	103,108	83,757	91,423	652,207	90,948	97,295	1,971,061
2013	139,227	165,167	138,056	121,295	120,083	282,743	134,677	137,840	126,523	134,024	151,427	106,917	1,757,981
2012	136,995	163,253	303,472	142,770	307,541	365,938	162,584	169,534	163,515	149,404	287,619	241,424	2,594,049
2011	158,199	175,703	311,254	168,490	141,986	261,097	246,687	202,390	178,133	172,586	203,684	166,461	2,386,670
2010	140,149	174,668	276,837	195,019	195,859	333,684	271,029	212,013	170,735	209,067	315,010	269,921	2,763,991



#### **ENPLANEMENTS**

													<u>FAA</u>	
	JAN.	FEB.	MAR.	APR.	MAY	<b>JUNE</b>	<b>JULY</b>	AUG.	SEPT.	OCT.	NOV.	DEC.	<b>Adjustment</b>	<b>TOTAL</b>
2020	1,232	<u>4,716</u>												<u>5,948</u>
2019	996	1,659	1,698	1,548	1,865	1,727	2,065	2,556	1,540	1,958	1,703	1,874		21,189
2018	414	715	370	783	1,387	1,751	1,623	5,553	2,095	2,230	1,756	1,622	-4,322	15,977
2017	720	1,344	731	756	761	852	793	746	3,874	946	1,229	1,207	-109	13,850
2016	36	0	0	0	0	104	372	910	637	558	574	692	84	3,967
2015	528	107	4,550	531	122	88	77	79	61	3,574	592	80	-310	10,079
2014	145	109	140	135	175	403	282	223	178	431	157	178	-158	2,398
2013	166	191	205	214	243	218	202	205	161	178	212	243	391	2,829
2012	237	249	247	216	287	213	174	198	151	187	229	335	803	3,526
2011	146	156	205	181	254	258	261	234	225	287	264	234	152	2,857
2010	81	97	139	116	668	166	162	154	178	436	234	510	203	3,144



<sup>\*\*</sup>Adjustment based on Nonscheduled/On-Demand Air Carrier Filings FAA Form 1800-31

	Feb 29, 20	Jan 31, 20	\$ Change	Feb 28, 19	\$ Change	% Change
ASSETS						
Current Assets						
Checking/Savings						
Cash in Bank-Bond Funds	210,325	240,869	-30,544	0	210,325	100%
Cash in bank-Operating Funds	65,061	176,659	-111,598	87,292	-22,231	-25%
Cash in Bank - Mill Levy	1,160,461	1,621,624	-461,163	702,133	458,328	65%
Total Checking/Savings	1 1,435,847	2,039,152	-603,305	789,425	646,422	82%
Accounts Receivable						
Accounts Receivable	<sup>2</sup> 141,278	74,275	67,003	152,147	-10,869	-7%
Total Accounts Receivable	141,278	74,275	67,003	152,147	-10,869	-7%
Other Current Assets						
Agri Land Receivable	56,000	56,000	0	56,000	0	0%
Mill Levy receivable	1,296,188	1,296,188	0	1,184,609	111,579	9%
Other current assets	3 211,409	215,471	-4,062	172,638	38,771	22%
Undeposited Funds	7,290	40,949	-33,659	4,990	2,300	46%
<b>Total Other Current Assets</b>	1,570,887	1,608,608	-37,721	1,418,237	152,650	11%
Total Current Assets	3,148,012	3,722,035	-574,023	2,359,809	788,203	33%
Fixed Assets						
Fixed assets at cost	91,679,763	91,633,439	46,324	88,457,467	3,222,296	4%
Less accumulated depreciation	-47,893,407	-47,660,721	-232,686	-44,997,472	-2,895,935	-6%
Total Fixed Assets	43,786,356	43,972,718	-186,362	43,459,995	326,361	1%
Other Assets						
<b>Deferred Outlflow of Resources</b>	1,255,554	1,255,554	0	1,381,850	-126,296	-9%
Total Other Assets	1,255,554	1,255,554	0	1,381,850	-126,296	-9%
TOTAL ASSETS	48,189,922	48,950,307	-760,385	47,201,654	988,268	2%
LIABILITIES & EQUITY						
Liabilities						
Current Liabilities						
Accounts Payable						
Accounts payable	152,257	341,599	-189,342	226,387	-74,130	-33%
Total Accounts Payable	152,257	341,599	-189,342	226,387	-74,130	-33%
Total Credit Cards	521	-20	541	1,795	-1,274	-71%
Other Current Liabilities						
Accrued debt interest payable	-7,549	280,156	-287,705	-3,603	-3,946	-110%
Debt, current portion	1,427,350	1,427,350	0	1,969,153	-541,803	-28%
Deferred Agri Land Revenue	46,667	51,333	-4,666	46,667	0	0%
Deferred Mill Levy revenue	2,222,923	2,445,216	-222,293	1,998,003	224,920	11%
Other current liabilities	192,514	240,660	-48,146	202,324	-9,810	-5%
Total Other Current Liabilities	3,881,905	4,444,715	-562,810	4,212,544	-330,639	-8%
Total Current Liabilities	4,034,683	4,786,294	-751,611	4,440,726	-406,043	-9%
Long Term Liabilities						
Debt - Long Term	22,412,102	22,412,102	0	21,369,845	1,042,257	5%
Deferred Inflows of Resources	68,366	68,366	0	68,366	0	0%
Less current portion	-1,427,350	-1,427,350	0	-1,969,153	541,803	28%
Net OPEB Liability (KPERS)	11,126	11,126	0	11,126	0	0%
Net Pension Liability	605,630	605,630	0	605,630	0	0%
Security Deposits Returnable	60,797	60,787	10	50,410	10,387	21%
Total Long Term Liabilities	21,730,671	21,730,661	10	20,136,224	1,594,447	8%
Total Liabilities	25,765,354	26,516,955	-751,601	24,576,950	1,188,404	5%
Equity						
Invested in Capital Assets net	21,374,254	21,544,781	-170,527	22,885,901	-1,511,647	-7%
Net assets, Designated	90,000	90,000	0	90,000	0	0%
Net assets, Unrestricted	270,365	99,838	170,527	-876,769	1,147,134	131%
Net Income	689,948	698,732	-8,784	525,571	164,377	31%
Total Equity	22,424,567	22,433,351	-8,784	22,624,703	-200,136	-1%
TOTAL LIABILITIES & EQUITY	48,189,921	48,950,306	-760,385	47,201,653	988,268	2%

## Salina Airport Authority Profit & Loss Budget Performance February 2020

Ordinary Income/Expense           Income           Airfield revenue           Fuel Flowage Fees         27,818         37,463         33,667         3,796         111%         202,000           Hangar rent         37,866         77,140         107,500         -30,360         72%         645,000           Landing fees         14,934         17,397         4,250         13,147         409%         25,500           Ramp rent         4,410         9,170         8,375         795         109%         50,250           Total Airfield revenue         85,028         141,170         153,792         -12,622         92%         922,750
Airfield revenue         Fuel Flowage Fees       27,818       37,463       33,667       3,796       111%       202,000         Hangar rent       37,866       77,140       107,500       -30,360       72%       645,000         Landing fees       14,934       17,397       4,250       13,147       409%       25,500         Ramp rent       4,410       9,170       8,375       795       109%       50,250
Fuel Flowage Fees         27,818         37,463         33,667         3,796         111%         202,000           Hangar rent         37,866         77,140         107,500         -30,360         72%         645,000           Landing fees         14,934         17,397         4,250         13,147         409%         25,500           Ramp rent         4,410         9,170         8,375         795         109%         50,250
Hangar rent         37,866         77,140         107,500         -30,360         72%         645,000           Landing fees         14,934         17,397         4,250         13,147         409%         25,500           Ramp rent         4,410         9,170         8,375         795         109%         50,250
Landing fees     14,934     17,397     4,250     13,147     409%     25,500       Ramp rent     4,410     9,170     8,375     795     109%     50,250
Ramp rent 4,410 9,170 8,375 795 109% 50,250
Total Airfield revenue         85,028         141,170         153,792         -12,622         92%         922,750
Building and land rent
<b>Agri land rent</b> 4,667 9,333 9,333 0 100% 56,000
Building rents - Long Term
<b>Short-term leasing</b> 25,407 50,757 50,700 57 100% 304,200
<b>Building rents - Long Term - Other</b> 67,302 135,635 132,633 3,002 102% 795,800
<b>Total Building rents - Long Term</b> 92,709 186,392 183,333 3,059 102% 1,100,000
Land rent
<b>Basic Land Rent</b> 9,485 18,903 17,782 1,121 106% 106,693
<b>Property tax - tenant share</b> 10,325 20,650 20,650 0 100% 123,900
Total Land rent 19,810 39,553 38,432 1,121 103% 230,593
<b>Tank rent</b> 1,161 2,322 1,995 327 116% 11,970
Total Building and land rent 118,347 237,600 233,093 4,507 102% 1,398,563
Other revenue
<b>Airport Marketing</b> 6,031 20,403 11,667 8,736 175% 70,000
Commissions         0         1,512         5,850         -4,338         26%         35,100
Other income         17,650         20,205         10,833         9,372         187%         65,000
Total Other revenue 23,681 42,120 28,350 13,770 149% 170,100
Total Income 227,056 420,890 415,235 5,655 101% 2,491,413
Gross Profit 4 227,056 420,890 415,235 5,655 101% 2,491,413
Expense
Administrative expenses
<b>A/E, consultants, brokers</b> 0 0 3,583 -3,583 0% 21,500
<b>Airport promotion</b> 8,099 19,573 22,500 -2,927 87% 135,000
Bad Debt Expense 0 0 1,667 -1,667 0% 10,000
Computer/Network Admin. 2,598 5,421 3,333 2,088 163% 20,000
Dues and subscriptions         1,236         3,769         4,000         -231         94%         24,000
<b>Employee retirement</b> 5,812 11,667 14,083 -2,416 83% 84,500
FICA and medicare tax expense 4,578 9,188 10,865 -1,677 85% 65,188
Industrial development 0 7,000 7,167 -167 98% 43,000
<b>Insurance , property</b> 15,498 30,996 29,896 1,100 104% 179,375
Insurance, medical 14,449 30,200 38,063 -7,863 79% 228,375
<b>Kansas unemployment tax</b> 0 0 167 -167 0% 1,000
<b>Legal and accounting</b> 1,453 3,859 5,833 -1,974 66% 35,000
<b>Office salaries</b> 36,572 73,358 84,517 -11,159 87% 507,099
<b>Office Supplies</b> 949 1,454 1,000 454 145% 6,000
Other administrative expense         871         1,902         1,813         89         105%         10,875
<b>Postage</b> 17 89 417 -328 21% 2,500
Property tax expense         13,823         27,646         27,646         0         100%         165,878
Special Events         0         0         167         -167         0%         1,000
<b>Telephone</b> 1,619 3,240 3,083 157 105% 18,500
<b>Training</b> 0 0 833 -833 0% 5,000
Travel and meetings         2,242         5,392         2,000         3,392         270%         12,000
Total Administrative expenses         5         109,816         234,754         262,633         -27,879         89%         1,575,790

	_	Feb 20	Jan - Feb 20	YTD Budget	\$ Over Budget	% of Budget	Annual Budget
Maintenance expenses							
Airfield maintenance		24,498	24,498	5,167	19,331	474%	31,000
Airport Security		24	72	667	-595	11%	4,000
Building maintenance		3,123	11,795	8,333	3,462	142%	50,000
Equipment fuel and repairs		4,456	16,681	15,083	1,598	111%	90,500
Fire Services		1,411	2,209	3,083	-874	72%	18,500
Grounds maintenance		0	0	750	-750	0%	4,500
Maintenance salaries		24,348	48,888	63,505	-14,617	77%	381,032
Other maintenance expenses		746	1,584	2,667	-1,083	59%	16,000
Snow removal expense		0	2,413	3,333	-920	72%	20,000
Utilities	_	16,641	40,700	38,333	2,367	106%	230,000
<b>Total Maintenance expenses</b>		75,247	148,840	140,921	7,919	106%	845,532
Total Expense	6	185,063	383,594	403,554	-19,960	95%	2,421,322
Net Ordinary Income	7	41,993	37,296	11,681	25,615	319%	70,091
Other Income/Expense							
Other Income							
Capital contributed		12,258	776,881	574,747	202,134	135%	3,448,484
Interest income							
Interest income on deposits	_	371	694	300	394	231%	1,800
Total Interest income		371	694	300	394	231%	1,800
Mill levy income	_	222,292	445,873	444,585	1,288	100%	2,667,508
Total Other Income		234,921	1,223,448	1,019,632	203,816	120%	6,117,792
Other Expense							
Debt interest expense net							
Interest Expense on Debt	_	53,012	106,024	106,024	0	100%	636,142
Total Debt interest expense net	_	53,012	106,024	106,024	0	100%	636,142
Depreciation expense	_	232,686	465,373	465,373	0	100%	2,792,237
Total Other Expense		285,698	571,397	571,397	0	100%	3,428,379
Net Other Income	_	-50,777	652,051	448,235	203,816	145%	2,689,413
Net Income	=	-8,784	689,347	459,916	229,431	150%	2,759,504

	Jan - Feb 20	Jan - Feb 19	\$ Change	% Change	
Ordinary Income/Expense					
Income					
Airfield revenue					
Fuel Flowage Fees	37,462.70	27,238.90	10,223.80	37.53%	
Hangar rent	77,140.00	131,912.71	-54,772.71	-41.52%	
Landing fees	17,397.35	7,091.05	10,306.30	145.34%	
Ramp rent	9,170.00	8,538.00	632.00	7.4%	
Total Airfield revenue	141,170.05	174,780.66	-33,610.61	-19.23%	
Building and land rent					
Agri land rent	9,333.34	9,333.34	0.00	0.0%	
Building rents - Long Term					
Short-term leasing	50,757.00	53,925.00	-3,168.00	-5.88%	
Building rents - Long Term - Other	135,634.56	120,234.76	15,399.80	12.81%	
Total Building rents - Long Term	186,391.56	174,159.76	12,231.80	7.02%	
Land rent	,	,	,		
Basic Land Rent	18,902.71	17,165.37	1,737.34	10.12%	
Property tax - tenant share	20,649.84	20,649.84	0.00	0.0%	
Land rent - Other	600.00	0.00	600.00	100.0%	
Total Land rent				6.18%	
Tank rent	40,152.55	37,815.21	2,337.34		
	2,322.00	2,256.00	66.00	2.93%	
Total Building and land rent	238,199.45	223,564.31	14,635.14	6.55%	
Other revenue					
Airport Marketing	20,402.50	6,033.54	14,368.96	238.15%	
Commissions	1,512.01	3,131.83	-1,619.82	-51.72%	
Other income	20,205.00	11,696.68	8,508.32	72.74%	
Total Other revenue	42,119.51	20,862.05	21,257.46	101.9%	
Total Income	421,489.01	419,207.02	2,281.99	0.54%	
Gross Profit	421,489.01	419,207.02	2,281.99	0.54%	
Expense					
Administrative expenses					
A/E, consultants, brokers	0.00	12,315.84	-12,315.84	-100.0%	
Airport promotion	19,572.97	21,430.80	-1,857.83	-8.67%	
Bad Debt Expense	0.00	0.00	0.00	0.0%	
Computer/Network Admin.	5,420.68	2,780.34	2,640.34	94.97%	
Dues and subscriptions	3,769.00	3,330.96	438.04	13.15%	
Employee retirement	11,667.07	12,561.65	-894.58	-7.12%	
FICA and medicare tax expense	9,188.21	9,502.59	-314.38	-3.31%	
Industrial development	7,000.00	8,571.43	-1,571.43	-18.33%	
Insurance , property	30,995.84	23,879.39	7,116.45	29.8%	
Insurance, medical	30,199.83	33,354.56	-3,154.73	-9.46%	
Legal and accounting	3,859.20	2,775.80	1,083.40	39.03%	
Office salaries	73,357.89	72,008.71	1,349.18	1.87%	
Office Supplies	1,454.32	1,243.15	211.17	16.99%	
Other administrative expense					
Merchant Processing Fees	1,452.19	493.95	958.24	194.0%	
Other administrative expense - Other	449.86	571.33	-121.47	-21.26%	
Total Other administrative expense	1,902.05	1,065.28	836.77	78.55%	
Postage	88.62	137.89	-49.27	-35.73%	
Property tax expense	27,646.34	27,104.16	542.18	2.0%	
Telephone	3,239.67	3,130.04	109.63	3.5%	
Travel and meetings	5,391.84	701.47	4,690.37	668.65%	
Total Administrative expenses	234,753.53	235,894.06	-1,140.53	-0.48%	

	Jan - Feb 20	Jan - Feb 19	\$ Change	% Change
Maintenance expenses				
Airfield maintenance	24,498.41	3,326.98	21,171.43	636.36%
Airport Security	71.71	704.89	-633.18	-89.83%
Building maintenance	11,794.96	15,656.49	-3,861.53	-24.66%
Equipment fuel and repairs	16,681.41	13,706.50	2,974.91	21.7%
Fire Services	2,208.88	41.80	2,167.08	5,184.4%
Grounds maintenance	0.00	235.13	-235.13	-100.0%
Maintenance salaries	48,887.64	54,366.49	-5,478.85	-10.08%
Other maintenance expenses	1,584.05	2,177.68	-593.63	-27.26%
Snow removal expense	2,413.14	18,076.21	-15,663.07	-86.65%
Utilities	40,699.60	64,854.03	-24,154.43	-37.24%
Total Maintenance expenses	148,839.80	173,146.20	-24,306.40	-14.04%
Uncategorized Expenses	0.00	0.00	0.00	0.0%
Total Expense	383,593.33	409,040.26	-25,446.93	-6.22%
Net Ordinary Income	37,895.68	10,166.76	27,728.92	272.74%
Other Income/Expense				
Other Income				
Capital contributed	776,881.00	681,823.00	95,058.00	13.94%
Interest income				
Interest income on deposits	694.30	70.09	624.21	890.58%
Total Interest income	694.30	70.09	624.21	890.58%
Mill levy income	445,873.39	399,600.50	46,272.89	11.58%
Total Other Income	1,223,448.69	1,081,493.59	141,955.10	13.13%
Other Expense				
Debt interest expense net				
Interest Expense on Debt	106,023.60	107,429.16	-1,405.56	-1.31%
Total Debt interest expense net	106,023.60	107,429.16	-1,405.56	-1.31%
Depreciation expense	465,372.90	458,660.00	6,712.90	1.46%
Total Other Expense	571,396.50	566,089.16	5,307.34	0.94%
Net Other Income	652,052.19	515,404.43	136,647.76	26.51%
Net Income	689,947.87	525,571.19	164,376.68	31.28%

# Salina Airport Authority Capital Additions Budget vs. Actual As of February 29, 2020

10:53 AM 03/13/2020 Accrual Basis

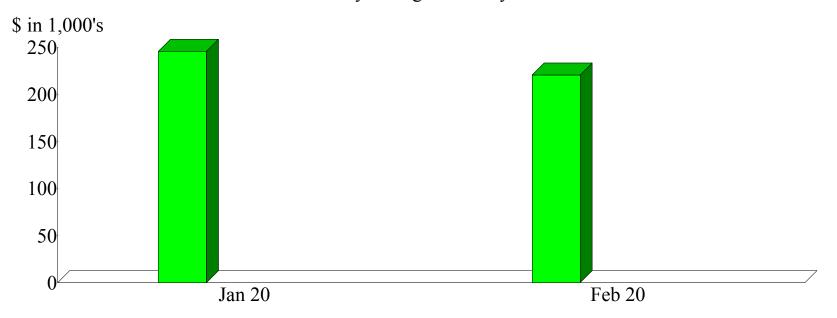
•			Annual	+/- Annual	% of Annual	
_	Feb 20	Jan - Feb 20	Budget	Budget	Budget	
ASSETS						
Fixed Assets						
Fixed assets at cost						
Airfeld						
AIP-40 Terminal Master Plan	9,049	22,668	10,000	12,668	227%	
AIP-41 Rwy 17/35 Rehab	750	1,250	225,000	-223,750	1%	
Airfield Improvements		0	20,000	-20,000	0%	
Total Airfeld	9,799	23,918	255,000	-231,082	9%	
<b>Buildings &amp; Improvements</b>						
<b>Building improvements</b>						
Bldg. Imps. Other	9,795	24,090	20,000	4,090	120%	
Hangar 504 Improvements		19,235	25,000	-5,765	77%	
Hangar 959 Rehabilitation		5,488	200,000	-194,512	3%	
Total Building improvements	9,795	48,813	245,000	-196,187	20%	
Total Buildings & Improvements	9,795	48,813	245,000	-196,187	20%	
Equipment						
Computer equipment		0	7,500	-7,500	0%	
Vehicles	24,850	24,850	1	24,849	2,485,000%	
Equipment - Other		0	16,000	-16,000	0%	
Total Equipment	24,850	24,850	23,501	1,349	106%	
Land						
Environmental						
Environmental - SAFB	1,880	43,381	75,000	-31,619	58%	
Total Environmental	1,880	43,381	75,000	-31,619	58%	
Total Land	1,880	43,381	75,000	-31,619	58%	
Total Fixed assets at cost	46,324	140,962	598,501	-457,539	24%	

# Salina Airport Authority Significant Capital Expenditures Detail February 2020

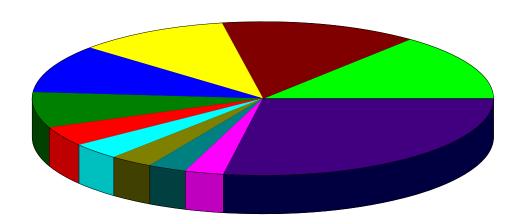
Туре	Date	Name	Memo	Amount	Balance
Fixed assets at co	st ninal Master F	Non			
Bill	02/28/2020	Coffman Associates, Inc.	Terminal Master Plan Update - February 2020	9,049.00	9,049.00
Total AIP-40	Terminal Mas	ter Plan		9,049.00	9,049.00
	17/35 Rehab				
Bill	02/28/2020	Coffman Associates, Inc.	17/35 Rehab Design - February 2020	750.00	750.00
Total AIP-41	Rwy 17/35 Re	ehab		750.00	750.00
Total Airfeld				9,799.00	9,799.00
	provements provements ps. Other				
Bill Bill	02/17/2020	Systems 4 Systems 4	H409 - Furnace Install B1021 Furnace Install	4,372.00 5,423.00	4,372.00 9,795.00
Total Blo	lg. Imps. Other	•		9,795.00	9,795.00
Total Buildin	g improvemen	ts		9,795.00	9,795.00
Total Buildings	& Improvemen	ts		9,795.00	9,795.00
Equipment					
Vehicles Bill	02/20/2020	Kansas Highway Patrol Flee	2017 Ford Explorer (Operations vehicle) - Kenny Bieker	24,850.00	24,850.00
Total Vehicle	es			24,850.00	24,850.00
Total Equipmen	t			24,850.00	24,850.00
Land Environmei Environ	ntal mental - SAFI	3			
Bill Bill	02/28/2020 02/28/2020	Stinson Leonard Street, LLP Clark, Mize & Linville	February 2020 Disbursements Env. legal fees - February 20	1,503.67 376.20	1,503.67 1,879.87
Total En	vironmental - S	SAFB		1,879.87	1,879.87
Total Enviro	nmental			1,879.87	1,879.87
Total Land				1,879.87	1,879.87
Total Fixed assets at cost			46,323.87	46,323.87	
ΓAL				46,323.87	46,323.87

### Sales by Month January through February 2020





Sales Summary January through February 2020

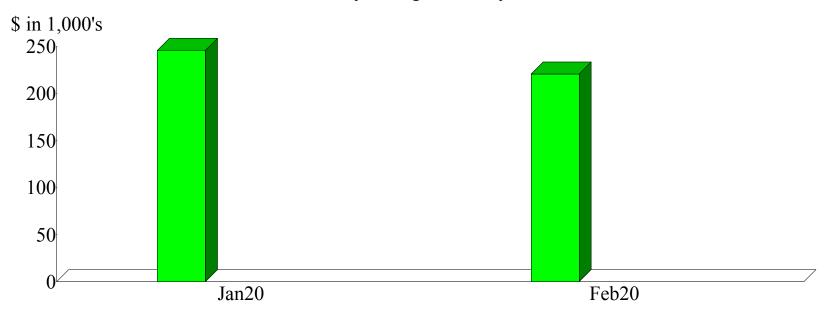


Kansas Erosion Products, LLC.	14.02%
Avflight Salina	13.92
Saline County	10.72
Exide	10.33
■1 Vision Aviation, PLLC	7.63
Universal Forest Products (UFP)	4.18
Atlas Air, Inc.	3.62
SkyWest Airlines, Inc.	3.14
SFC Global Supply Chain	2.78
Kansas State Polytechnic - Salin	a 2.72
Other	26.95
Total	\$466,607.15

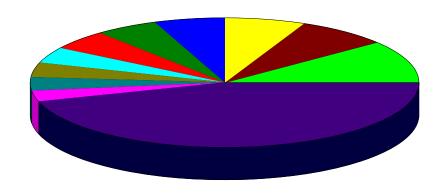
By Customer

### Sales by Month January through February 2020





Sales Summary January through February 2020



Air Service Marketing (Fly Salina - Air	10.72%
FFF-Avflight Salina (Fuel Flowage Fee @	7.78
Utility Reimbursement (Utility Reimburse	6.75
B-01021 (Building #1021 located at 3600	5.92
H-00959-1 (Hangar Facility H959 - 2044 S	5.36
B-00655-3 (Bldg. #655 (56,961 SF) - 2656	4.98
B-00620-1 (Building #620 (30,000 SF) an	4.01
LDG (Landing Fees = landings	<a>@</a> 3.73
B-00626-1 (Manufacturing facility #626 (	3.47
B-00655-4 (Bldg. #655 (33,992 SF) - 2656	2.79
Other	44.50
Total	\$466,607.15

By Item

#### SALINA AIRPORT AUTHORITY RESOLUTION 20-01

## A RESOLUTION DESIGNATING THE DEPOSITORIES FOR FUNDS OF THE SALINA AIRPORT AUTHORITY AND DESIGNATING THE INDIVIDUALS AUTHORIZED TO SIGN CHECKS ON SAID ACCOUNTS AND DIRECTING HOW SAID CHECKS ARE TO BE SIGNED:

BE IT RESOLVED, that Sunflower Bank, N.A., UMB National Bank of America, First Bank Kansas, Bank of America, N.A., and Bennington State Bank, all of Salina, Kansas and State of Kansas Municipal Investment Pool be and are hereby designated depositories of the Salina Airport Authority and that funds so deposited may be withdrawn upon a check, draft, note or other order of the Authority.

BE IT FURTHER RESOLVED, that all checks, drafts, notes or orders drawn against said accounts be signed by either the Chairman, Vice-Chairman, Secretary, Treasurer, or Past Chairman, and either the Executive Director, Director of Administration and Finance, or Director of Facilities and Construction.

Alan Eichelberger Chairman
Kristin Gunn Vice-Chairman
Troy L. Vancil Secretary
Brian Weisel Treasurer
Kent D. Buer Past Chairman
Timothy F. Rogers, A.A.E. Executive Director
Michelle R. Swanson, C.M. Director of Adminis

Michelle R. Swanson, C.M.

Director of Administration and Finance
Kenneth R. Bieker

Director of Facilities and Construction

BE IT FURTHER RESOLVED, that all of the above banks are authorized and directed to honor and charge to the account of the Authority all checks drawn against the account of the Authority which bear the actual signature of at least one of the above named persons and may bear the facsimile signatures of two of the other named persons, after specimens of such facsimile signatures have been filed with the above designated banks, unless such banks have been notified of the limitation or qualification upon the use of such specimen facsimile signatures by anyone of the aforesaid officers of the Authority.

BE IT FURTHER RESOLVED, that said banks are hereby authorized and directed to honor and pay all checks, drafts, notes or orders so drawn, whether such checks, drafts, notes or orders be payable to the order of any such person signing and/or countersigning said checks, drafts, notes or orders, or any of such persons in their individual capacities or not, and whether such checks, drafts, notes or orders are deposited to the individual credit of any of the other officers or not. This resolution shall continue in force and said banks may consider the facts concerning the holders of said office, respectively, and their signatures to be and continue as set forth in the certificate of the Secretary or Treasurer, accompanying a copy of this resolution when delivered to said banks or in any similar subsequent certificate, until written notice to the contrary is duly served on said banks.

Adopted by the Board of Directors of the Salina Airport Authority on this 18<sup>th</sup> day of March, 2020.

Alan Eichelberger, Chairman







#### CERTIFICATION OF SECRETARY

I, Troy Vancil, the duly appointed, qualified, Salina Airport Authority Secretary, Salina, Kansas, do hereby certify that the foregoing Resolution was duly adopted at a meeting of the Salina Airport Authority, Salina, Kansas held on the 18<sup>th</sup> day of March, 2020, and that said Resolution has been compared by me with the original thereof on file and of record in the office of the Airport Authority, and is a true copy of the whole of said original.

IN WITNESS WHEREOF, I have hereunto set my hand and the seal of the Salina Airport Authority, Salina, Kansas, this 18<sup>th</sup> of March, 2020.

Troy L. Vancil, Secretary	





