Salina Airport Authority Board of Directors Regular Meeting

FEBRUARY 16, 2022



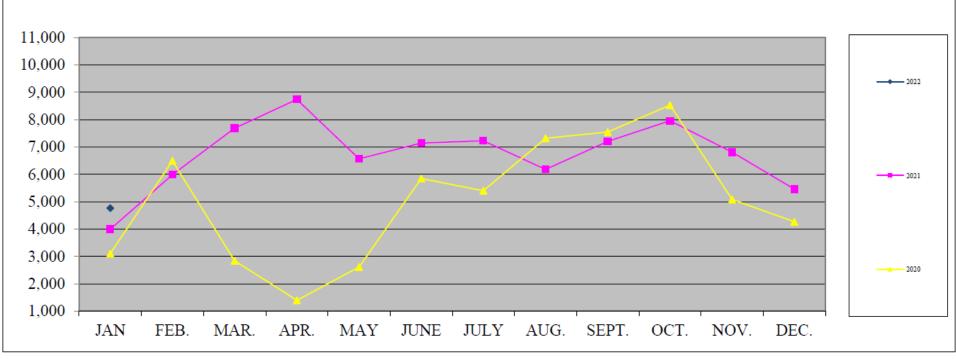
Agenda Review

- Development of a Salina Regional Airport aircraft MRO hub
- Industrial center warehouse construction

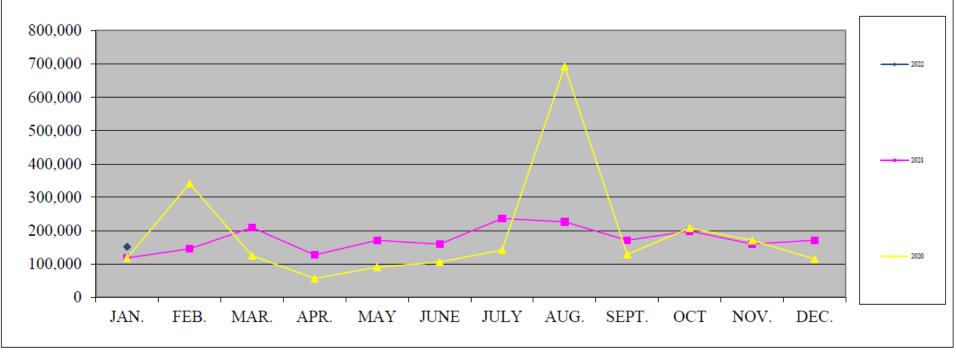
Review of Airport Activity and Financial Reports for the Month ending January 31, 2022

TIM ROGERS, A.A.E.
SHELLI SWANSON, C.M.

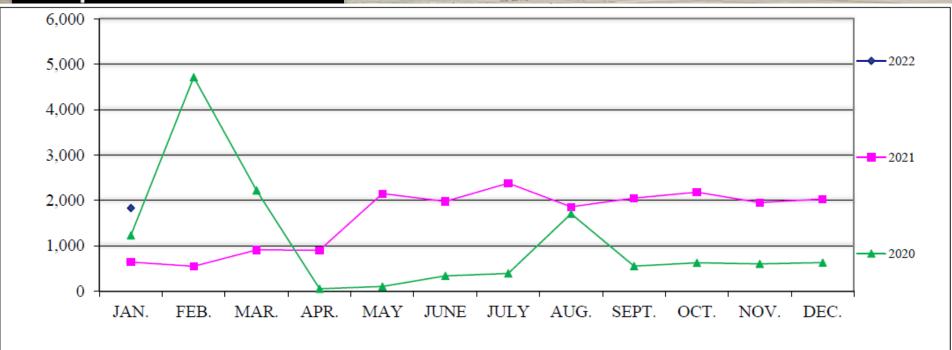


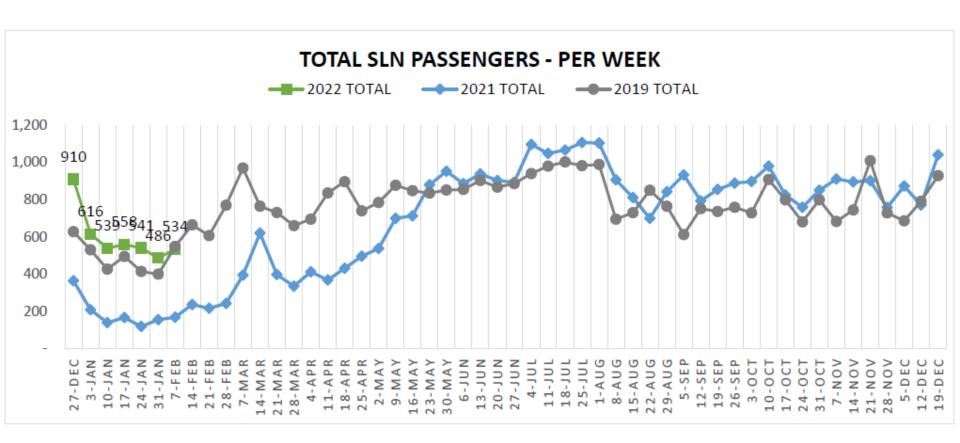






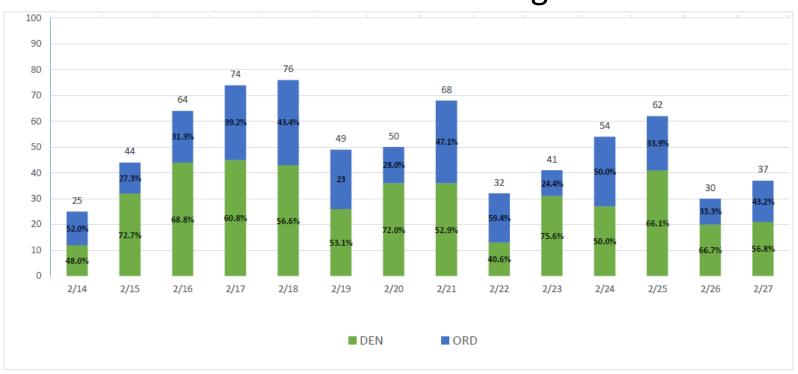


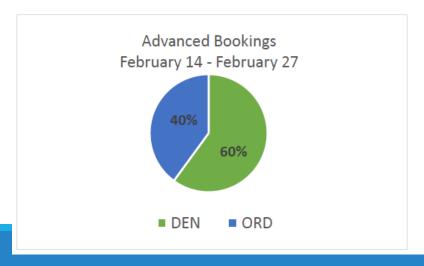


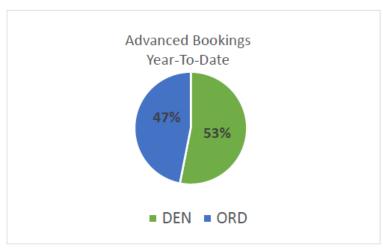


^{*} Passenger numbers reported are unaudited by SKW and subject to change

Advanced Bookings







Airport Promo	tion - 502				
Salina Airport A					
2022 Sub-Category D	etail Budget				
tem Description	200	21 Budget	2022 Budget		
Emico / Media Buys	\$	20,000	\$ 35,000		
Arkstar Consulting		60,000	66,000		
Arkstar Travel Reimbursement		1,000	2,000		
Arkstar Marketing/Ads		1,500	2,000		
Airline ticket giveaways			1,000		
Website		1,000	1,000		
Terminal Food & Beverage		1,000	500		
TPEC Sponsorship		4,000	5,500		
Apparel		500	500		
Promotion supplies (paper, cardstock)		500	500		
Terminal photos		750			
Newsletter (contract reporter)		7,500	9,500		
Terminal supplies - charging stations, banners		900			Recommend budget
Chamber Banquet & Day at the Capital		850	1,000		adjustment to \$245,000
Hangar Network		500	500		To accommodate in correction
				/	To accommodate increase in media buys by \$120,000
Total Estimated Airport Promotion Expense	\$	100,000	\$ 125,000		

Financial Reports

Salina Airport Authority
Profit & Loss Prev Year Comparison
January 2022

5:19 PM 02/11/2022 Accrual Basis

	Jan 22	Jan 21	\$ Change	% Change
Ordinary Income/Expense				
Income				
Total Airfield revenue	82,144.76	68,556.05	13,588.71	19.82%
Total Building and land rent	143,507.61	142,203.18	1,304.43	0.92%
Total Other revenue	5,275.80	3,264.32	2,011.48	61.62%
Total Income	230,928.17	214,023.55	16,904.62	7.9%
Gross Income	230,928.17	214,023.55	16,904.62	7.9%
Expense				
Total Administrative expenses	114,865.57	131,404.12	-16,538.55	-12.59%
Total Maintenance expenses	98,595.94	80,113.87	18,482.07	23.07%
Total Expense	213,461.51	211,517.99	1,943.52	0.92%
Net Ordinary Income	17,466.66	2,505.56	14,961.10	597.12%
Total Other Income	1,733,324.48	211,294.11	1,522,030.37	720.34%
Total Other Expense	289,131.16	290,945.17	-1,814.01	-0.62%
Net Other Income	1,444,193.32	-79,651.06	1,523,844.38	1,913.15%
et Income	1,461,659.98	-77,145.50	1,538,805.48	1,994.68%

Financial Reports

Salina Airport Authority
Capital Additions Budget vs. Actual

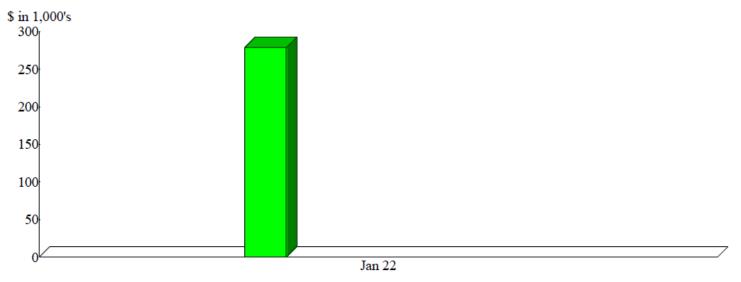
As of January 31, 2022

12:56 PM 02/15/2022 Accrual Basis

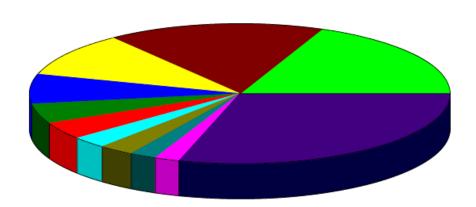
Jan 31, 22	Budget	\$ Over Budget	% of Budget
30,934	7,885,573	-7,854,639	0%
292,665	3,822,583	-3,529,918	8%
0	167,500	-167,500	0%
0	38,000	-38,000	0%
323,599	11,913,656	-11,590,057	3%
	30,934 292,665 0	30,934 7,885,573 292,665 3,822,583 0 167,500 0 38,000	30,934 7,885,573 -7,854,639 292,665 3,822,583 -3,529,918 0 167,500 -167,500 0 38,000 -38,000







Sales Summary January 2022

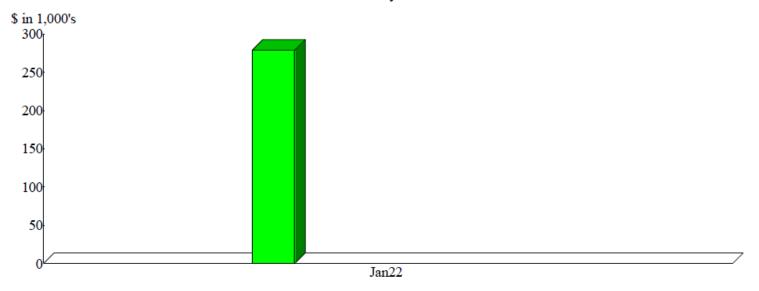


1 Vision Aviation, PLLC	18.73%
Kansas Erosion Products, LLC.	16.73
Avflight Salina	10.31
Stryten Salina, LLC	6.90
Universal Forest Products (UFP)	4.63
SFC Global Supply Chain	4.12
K-State Salina	2.84
108th Aviation Regiment	2.76
Forbes Bros. Timberline Construction, In	n 2.12
Durham School Service, L.P.	1.93
Other	28.93
Total	\$278,923.28

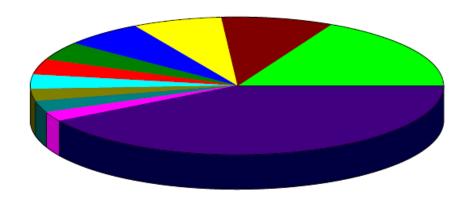
By Customer







Sales Summary January 2022

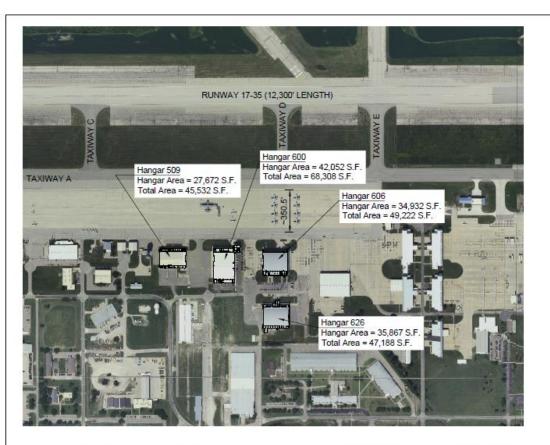


Insurance(CP) (Insurance Reimbursement)	17.56%
H-00959-1 (Hangar Facility H959 - 2044 S	8.79
B-01021 (Building #1021 located at 3600	7.07
B-00655-3 (Bldg. #655 (96,611 SF) - 2656	6.30
FFF-Avflight Salina (Fuel Flowage Fee @	4.44
Utility Reimbursement (Utility Reimburse	3.79
B-00620-1 (Building #620 (30,000 SF) an	3.42
B-00626-1 (Manufacturing facility #626 (2.90
H-0600-1 (Hangar 600 - 20,217 sq. ft.)	2.76
H-00409-1 (FBO Hangar - 2010 Rogers Ct.)	2.31
Other	40.66
Total	\$278,923.28

Consideration of SAA Resolution No. 22-02 Approving the issuance of general obligation bonds for the purpose of financing MRO hangar improvements at the Salina Regional Airport.

TIM ROGERS, A.A.E.

SHELLI SWANSON, C.M.





Scale: 1"-4000"

Hangar Areas H509 = 27,672 S.F. H600 = 42,052 S.F. H606 = 34,932 S.F. H626 = 35,867 S.F. H959 = 89,513 S.F.

Total Hangar Space 230,036 S.F. Total Facility Areas H509 = 45,532 S.F. H600 = 68,308 S.F. H606 = 49,222 S.F. H626 = 47,188 S.F. H959 = 127,734 S.F.

Total Facility Space 337,984 S.F.



 Max. Facility Tail Height
 Max. Facility Wingspan

 H509 = 23 ft. 4 in.
 H509 = 95 ft. 10 in.

 H600 = 28 ft. 0 in.
 H600 = 100 ft. 0 in.

 H606 = 34 ft. 4 in.
 H606 = 154 ft. 0 in.

 H626 = 35 ft. 0 in.
 H626 = 160 ft. 0 in.

 H959 = 58 ft. 0 in.
 H959 = 288 ft. 0 in.

Sode in Feet

Sode in Feet

Salina Airpo

Authority

3237 ARNOLD, Salina, KS

3237 ARNOLD, S4LINA, KS 67401 (785-827-3914 FAX 785-827-2221) None : REVISIONS MANC : DESIGNED BY MANC : DRAWN BY 7-300* : SCALE 01-12-22 1045 : DATE

DF

SALINA AIRPORT AUTHORITY Hangars 509, 600, 606, 626 and 959 Aerial



Hangar 626

Hangar 606

Scale: 1*-2500*

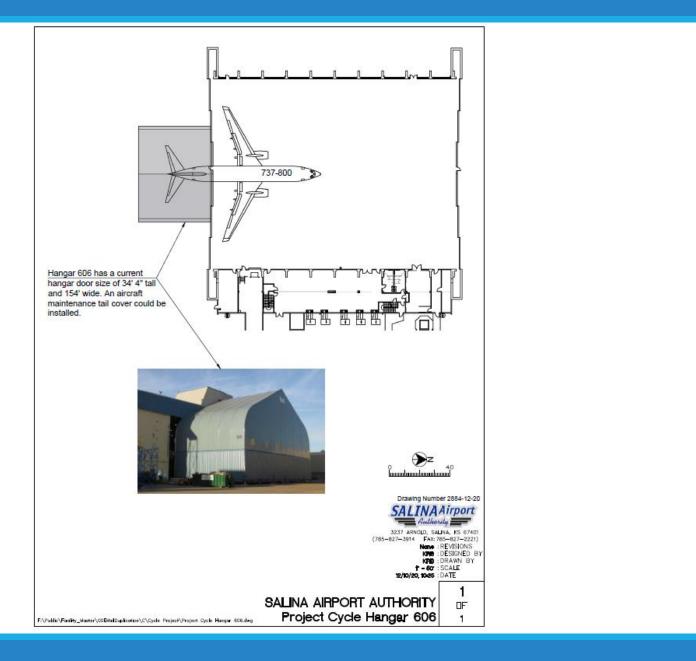
Drawing Number 3036-02-22

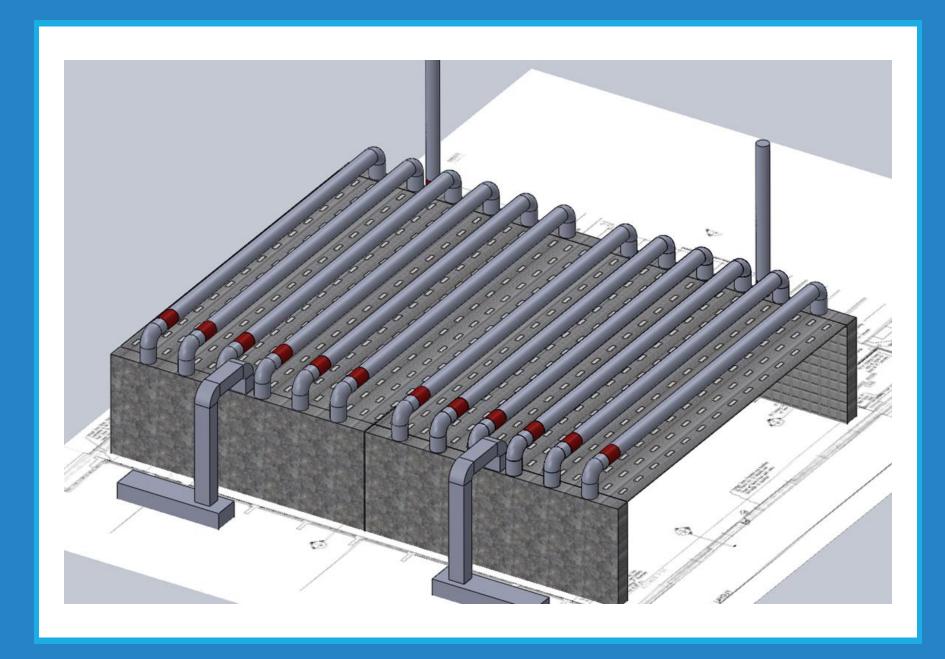


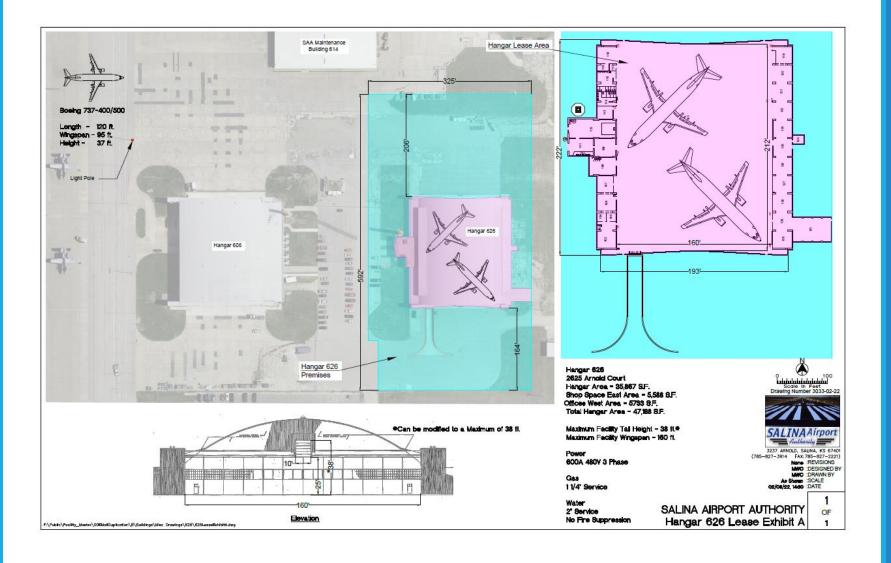
3237 ARNOLD, SALINA, KS 67401 (785–827–3914 FAX 785–827–2221) None : REVISIONS MNC : DESIGNED BY MNC : DRAWN BY 1–260 : SCALE 02-4-22 1645 : DATE

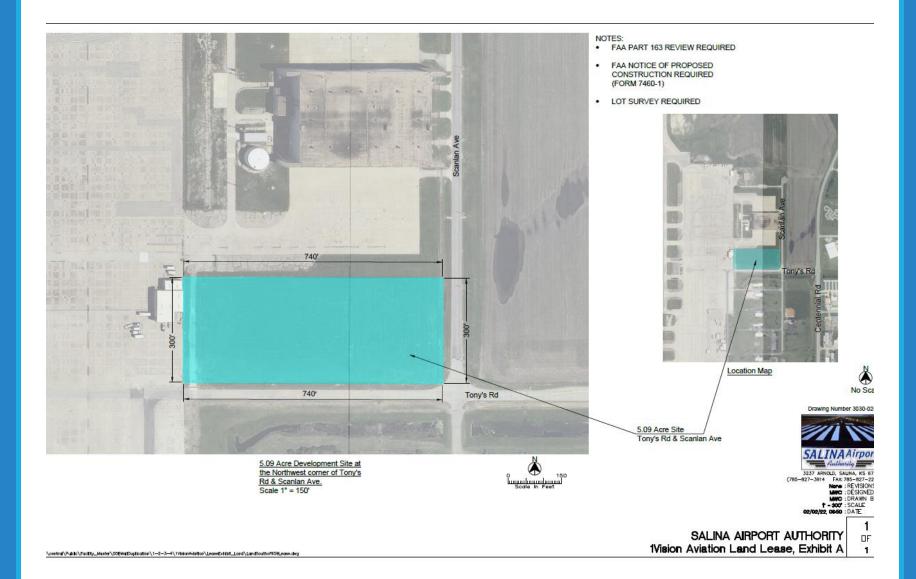
SALINA AIRPORT AUTHORITY February 2022 Board Meeting Location Map

OF















Presentation of the SAA's Public Entity Liability Insurance Policy for calendar year 2022.

SHELLI SWANSON, C.M.

Consideration of SAA Resolution No. 22-01 recognizing Brian Weisel for six years of service as a member of the Salina Airport Authority board of directors.

KRISTIN GUNN, BOARD CHAIR

Directors' Forum

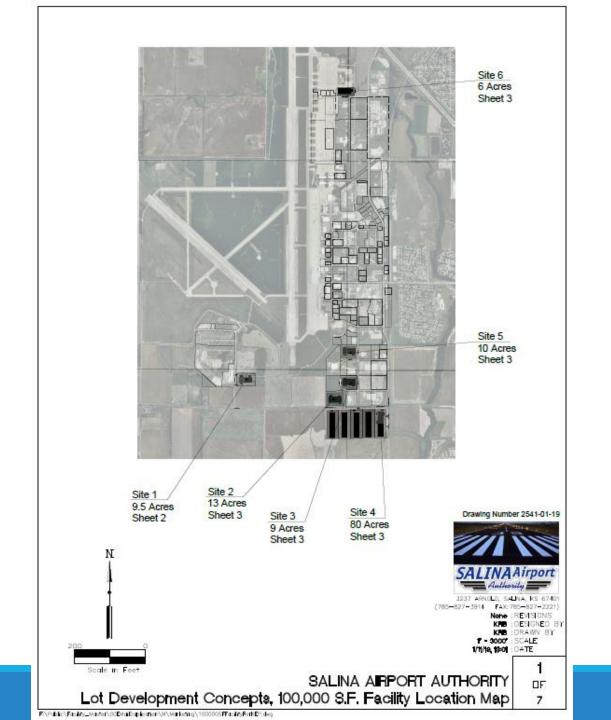
KRISTIN GUNN, CHAIR

Visitor's Questions & Comments



Staff Reports

TIM ROGERS, A.A.E.





Site 2, 13 Acres Clay Ridge Ct. 500' x 200' Building = 100,000 S.F.



3237 ARNOLD, SALINA, KS 67401 (785-827-3914 FAX: 785-827-2221)

None : REVISIONS KMB : DESIGNED BY KMB : DESIGNED BY KMB : DRAWN BY T - 200' : SCALE 1/11/19, 19:02 : DATE

SALINA AIRPORT AUTHORITY Scale In Feet Lot Development Concepts, 100,000 S.F. Facility Site 2

DΕ 7

F\Public\Facility_Master\00EMailOuplication\W\Wartening\1000005FFacilityForKEP.dwg

N



Site 3, 9 Acres Clay Ridge Ct. 500' x 200' Building = 100,000 S.F.



3237 ARNOLD, SALINA, KS 67401 (785-827-3914 FAX: 785-827-2221) Name: REMSJONS KMB: DESIGNED BY KMB: DRAWN BY T = 2007: SCALE 1/1/19, 19402: DATE

SALINA AIRPORT AUTHORITY Scale In Feet Lot Development Concepts, 100,000 S.F. Facility Site 3

4 OF

7

FI/Public\Facility_Manter\00EMailDublication\W\Marketing\1000005FFacilityForKEP.dwg

N







Site 4, 80 Acres Centennial Rd. & Water Well Rd. 1000' x 200' Building = 200,000 S.F.

3237 ARNOLD, SALINA, KS 67401 (785-827-3914 FAX: 785-827-2221)

-3914 FAX:785-827-2221)
Name : REVISIONS
KPB : DESIGNED BY
KPB : DRAWN BY
T - 500' : SCALE
1/8/19, 13-03 : DATE

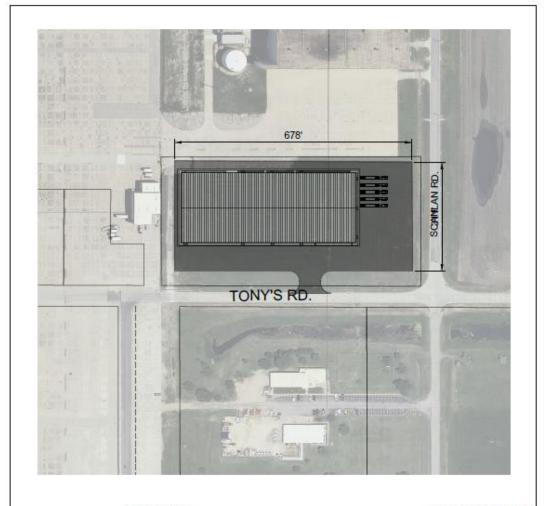
SALINA AIRPORT AUTHORITY Scale in Feet Lot Development Concepts, 100,000 S.F. Facility Site 4

OF 7

5

F\Public\Facility_Waster\00EMailDuplication\W\Warketing\1000005FFacilityForKEP.dwg

Ν



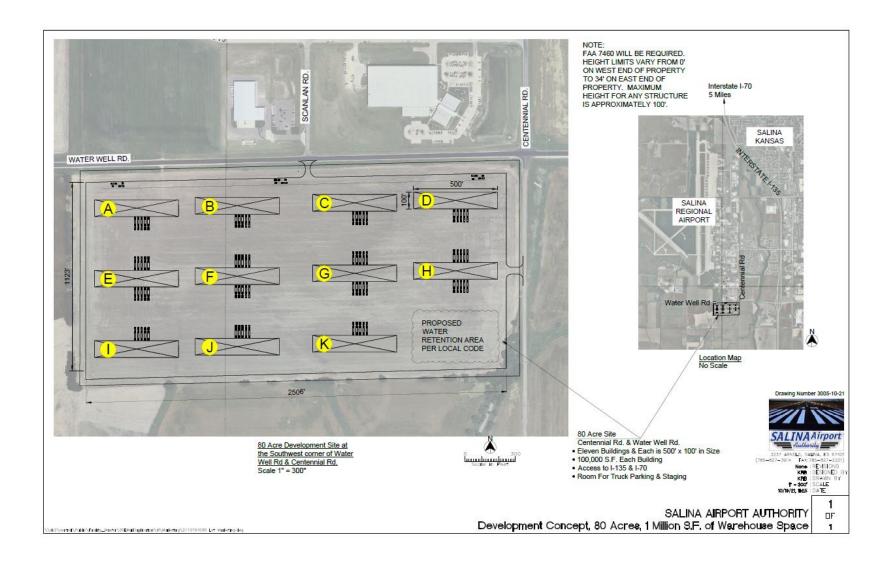
Site 6, 6 Acres Tony's Rd. & Scanlan Rd. 500' x 200' Building = 100,000 S.F.



3237 APNOLD, SALMA, KS 67401 (785-827-3914 FAX:785-827-2221) None: REMSIONS KMB: DESIGNED BY KMB: DRAWN BY T - 200': SCALE 1/WMB, 18-04: DATE

SALINA AIRPORT AUTHORITY Scale In Feet Lot Development Concepts, 100,000 S.F. Facility Site 6 ΠF 7

F:\Public\Facility_Master\00EMaiDuplication\W\Warketing\1000005FFacilityForKEP.dwg



2022 FOL Calendar

Salina Regional Airport 2/10/2022 9:38

Project Start: 1/1/2022

				Ja J	a Ja	Ja .		e Fe	Fe	Fe M	a Ma	Me M	la Ap	Ap A	р Ар	Αp	Me Me	a Ma	Ma J	u Ju	Ju	Ju J	ıl Jul	Jul	Jul J	ul Au	Au	Au A	u Se	Se	Se	Se 0	e Oe	Oe	Oe O	le No	No I	No N	lo De	De
FOL Autivity	PLAN START	PLAN END	TYPE		2 22	4	5 6	7	8	9 10	0 11	12 1	3 14	15 1	6 17	18	19 20	0 21	22 2	3 24	25	26 2	7 28	22	30 3	31 33	2 33	34 3	5 36	37	38	39 4	0 41	42	43 4	14 45	46	47 4	48 49	50
					ΠÌ	Ţ	Ţ			Ţ					Ţ	П	Ţ			Ţ	П	Ţ	Ţ			Ţ		Ţ	Ţ			Ţ	Ţ			Ţ	П	Ţ		Г
				Ш					Ш		Ш													Ш								\perp				\perp	Ш			
AASF#2 (Storage 6 UH-60s)	1/4/2022	6/30/2022	R	H500	9 - 100	1%																																		
Support Fort Riley flights to NTC	1/30/2022	2/5/2022	p			A	irfield	i																																
Support Fort Riley flights returning from NTC	3/3/2022	3/6/2022	Р		П	Т	Т	Т	П	Airfie	ld		\Box	П	Т	П	Т		П	Т	П	Т	Т	\Box		Т	\Box	Т	Т		П	\top	Т		\Box	Т	П	Т	Т	Г
34th WPS, Nellis	3/4/2022	3/27/2022	0			Ī		Ī	П	H600	Eas	t Offic	ces a	nd Po	ortion	of H	langa	r Flo	or	T	П	Ť	T	П		T			Ť			T	T	\Box		T	П	T	T	Г
Dynamic Aviation	3/7/2022	3/10/2022	0		\Box	Т	Т	H6	300 F	Room	s 214	4 & 21	15 Or	nly	Т	П	Т			Τ	П	Т	Τ	П		Τ	\Box	\top	Τ		П	\top	T	\Box	\Box	Т	П	\top	T	Г
Runway 17/35 Rehab (North 4800')	3/28/2022	4/29/2022	Х	П	П	Т	Т	Т	П	Т	П					П	Т	П	П	Т	П	Т	Т	П		Τ	П	Т	Т	П	П	Т	Т	П	П	Т	П	Т	Т	П
Blue Air Training	5/1/2022	5/6/2022	0		ΠÍ	Ť	T	Ĺ	ΠÌ	T	П	П	П	П	Т	H60	00 W	Han	gar Fl	oor	and R	loom	217	1	Ì	Ť		T	Ť	Ĺ	П	Ť	Ť	ĺΠ		Ť	П	Ť	Ť	
175th FS, SDANG	5/7/2022	5/16/2022	R	П	ΤÌ	Ť	Ť	Ĺ	ΠÌ	Ť	П			İΪ	İ	П	Need	alte	mativ	e Ha	angar	Т	Т	П	Ì	Ť		Ť	Ť	Ĺ	İΪ	Ť	Ť	İΪ		Ť	П	Ť	Ť	
442nd FS, Whiteman	5/9/2022	5/14/2022	Υ	П	ΤÌ	Ť	Ť	Ĺ	ΠÌ	Ť	П			İΪ	Ĺ	ĺΪ	1st flo	oor C	ffices	and	l Han	gar s	pac	e as	need	led (will n	eed t	to fin	d alt	ema	tive l	hang	ar)		Ť	П	Ť	Ť	
NASA (DCOTSS)	5/10/2022	6/30/2022	Υ	П	ΪÌ	İ	Ť	Ĺ	ΪÌ					İΪ	İ	İΪ	H606	- 10	0%				Т	П		Τ		Т	Τ		П	Т	Т	П		Ť	П	Ť	Ť	
Gunslinger 22	6/15/2022	6/30/2022	r	ΠÌ	ΪÌ	İ	Ť	Ĺ	ΪÌ	Ť	ΪÏ	Ϊİ	Ħ	İΪ	Ť	Ϊİ	Т	П	П	T	3D	Т	Ť	П	İ	Ť	İ	Ť	Ĺ	Ĺ	İΪ	Ť	Ť	Π	Ė	Ť	Π	Ť	Ť	
Runway 17/35 Rehab (South 7500')	7/1/2022	9/7/2022	Х	П	ΪÌ	Ť	Ť	Ĺ	ΪÌ	Ť	ΪÏ	İ	Ħ	İΪ	Ť	ΪÌ	Ť	Ĺ	Ì	Ī			Ė			ė		Ė	Ė		İΪ	Ť	Ť	Ϊİ	Ť	Ť	ΠÌ	Ť	Ť	
Jaded Thunder 22.2	9/8/2022	9/26/2022	G	Ì	ΪÌ	İ	Ť	İ	ΪÌ	Ť	ΪÏ	İ	İ	İΪ	İ	Ϊİ	İ	Ĺ	Ì	Ť	İΪ	T	Т	П	П	Т	П	Т	Н	509,	H60	0, H	606 -	100	1%	Ť	Π	Ť	İ	
34th WPS, Nellis	9/14/2022	10/1/2022	0		ΪÌ	Ť	Ť	Ĺ	ΪÌ	Ť	İΠ			İΪ	Ť	İΪ	Ť	İ		Ť	ÌΪ	Ť	Ť	П	Ì	Ť		Ť		Нв	00 E	ast (Office	es ar	nd Po	rtion	of H	anga	ar Flo	or
IAC/US Nationals	9/27/2022	10/8/2022	Y	П	ΪÌ	Ť	Ť	Ĺ	Ħ	Ť	Ħ	Ħ	Ħ	İΪ	Ť	Π	Ť	İ	Ħ	Ť	İΪ	Ť	İ	П	Ť	Ť	Ħ	Ť	Ť			H60(3 - 10	0%	and H	H508	orH	703	for g	lide
CA Forces - 410 Tactical Fighter Squadron	10/10/2022	11/5/2022	Υ	П	Τİ	Ť	Ť	Ť	Π	Ť	ΪÏ	Π	İ	İΤ	Ť	Π	Ť	Ì	İΤ	Ť	Π	Ť	Ť	П	T	Ť	İ	Ť	Ť	Ĺ	Πİ	T	Нб	306			П	T	T	Г
K-State Salina / NIFA Regional Competition	10/17/2022	10/22/2022	0	П	ΪÌ	Ť	Ť	İ	Π	Ť	İΠ		İ	İΪ	Ť	Π	Ť	Ì	İΤ	Ť	Π	Ť	Ť	П	T	Ť	İ	Ť	Ĺ	Ĺ	Π	Ť	T	H60	00 - E	East h	half	Ť	Ť	
SS 22	10/23/2022	11/5/2022	R	Πİ	ΪÌ	Ť	Ť	İ	ΪÌ	Ť	Ĺ	Πİ	İ	Ϊİ	Ì	Π	Ť	İ	Ϊİ	Ť	ΪÌ	Ť	Ť	Π	İ	Ť	İ	Ť	Ĺ	Ĺ	Π	Ť	Ť		Han	gar 5	9	Ť	Ť	
				Ħ	ΪÌ	Ť	Ť	İ	Ϊİ	Ť	Ħ	İ	İ	Ϊİ	İ	Π	Ť	İ	ΪÌ	Ť	ΪÌ	Ť	Ť	П	Ì	Ť		Ť	İ	Ĺ	Π	Ť	Ť		T	T	Π	Ť	Ť	Г
Insert new rows ABOVE this one				ΠÌ	ΪÌ	Ì	Ť	Ì	ÌΪ	Ť	Ĺ		Ì	İΪ	Ì	Ϊİ	İ	Ì	İ	Ì	ΪÌ	Ť	Ì		Ì	Ì	İ	Ť	İ	İ	İ		Ì		Ì	Ì	П	İ	İ	













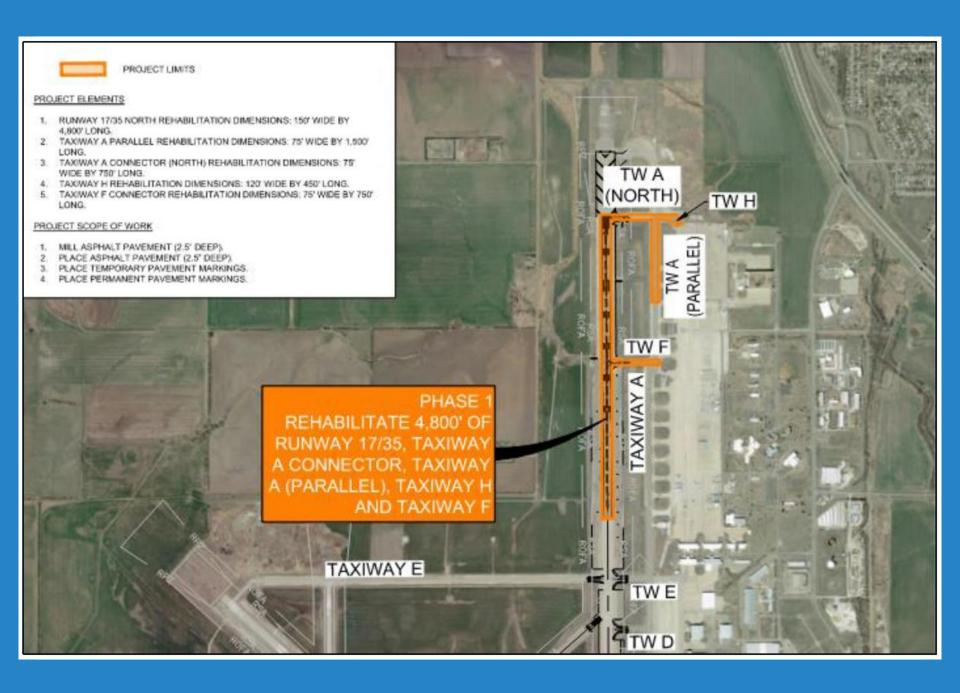


1 8 15 22 29 5 12 19 26 5 12 19 28 2 9 16 23 30 7 14 21 28 4 11 18 25 2 9 16 23 30 6 13 20 27 3 10 17 24 1 8 15 22 29 5 12 19 26 3 10



Legend

Hangar 509 Hangar 600 Hangar 606 Airfield Only



SOURCES AND USES OF FUNDS

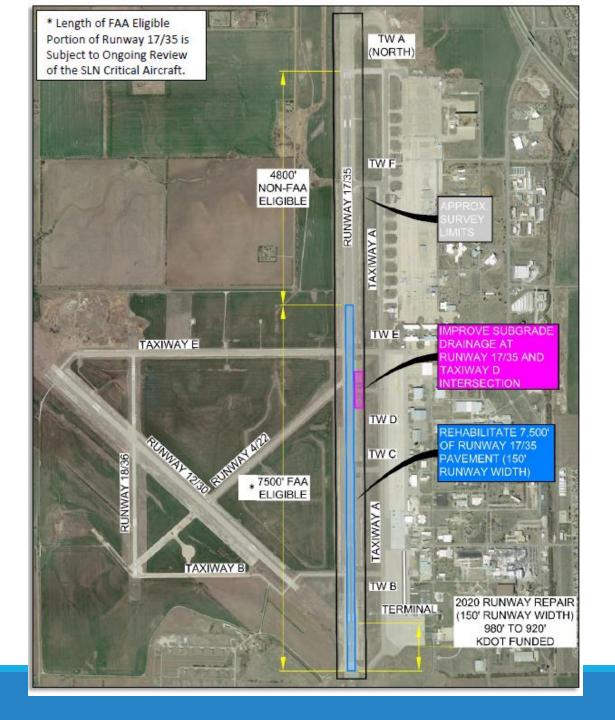
SALINA REGIONAL AIRPORT SALINA AIRPORT AUTHORITY SALINA, KANSAS

Rehabilitate North Runway 17/35 (4,800' x 150')

Aug. 3, 2021

	2021		
SOURCES OF FUNDS			
		_	
Salina Airport Authority (20%) KDOT (80%)		\$	338,237 1,352,948
TOTAL	TOTAL SOURCES =	\$	1,691,185
U SES OF FUNDS			
Project Development Costs Base Bid North Runway 17/35 (APAC - Bid)		s	1,622,849
Construction Observation (Jviation - Lump Sur	m Fee)		68,336
			1,691,185

80/20 Cost Share



PROJECT BUDGET

SALINA REGIONAL AIRPORT SALINA AIRPORT AUTHORITY SALINA, KANSAS Rehabilitate South 7500' Rwy 17/35 F.A.A. A.I.P. P.N 3-20-0072-42-2021

June 23, 2021

Multi-Year Grant

COSTS:		e.	onsor Funding		FAA Funding	TOTAL
ADVERTISING AND ADMINISTRATION	-	эр	onsor Funding		raa runung	TOTAL
Advertisement-Construction Legal Advertising and Adminstration Sub-	otal =	\$	50.10 9.39 \$59.49	_	1,744.90 327.03 2,071.93	\$ 1,795.00 336.42 \$2,131.42
ENGINEERING SERVICES	otai		\$00.40	•	2,011.00	\$2,101142
Basic Services Special Services		\$	9,989.68 8,278.08	\$	347,922.90 288,310.92	\$ 357,912.58 296,589.00
Engineering Services Sub-	otal =		18,267.76		636,233.82	654,501.58
CONSTRUCTION COST Construction Eligible Construction Ineligible (SAA Insurance) Construction Cost Sub-	otal =	\$	102,290.75 1.00 102,291.75	\$	3,562,606.25 - 3,562,606.25	\$ 3,664,897.00 1.00 3,664,898.00
TOTAL PROJECT CO	ST =	\$	120,619.00	\$	4,200,912.00	\$ 4,321,531.00
Truncate cents (fed s	hare)					
			\$120,619.00		\$4,200,912.00	\$ 4,321,531.00
In FFY 2021, ARPA grant to providing funding for local match	2021	\$	1.00	\$	3,116,021.00	\$ 3,116,022.00
	2022 2023		111,111.00 9.440.00		1,000,000.00 84.958.00	1,111,111.00 94,398.00
·	2023_	\$	120,552.00	\$	4,200,979.00	\$ 4,321,531.00

Announcements

- Nellis AFB 34th Weapons Squadron Hangar 600 (East side)
 March 4-26, 2022
- Dynamic Aviation (Targeted Aerial Spraying) Hangar 600 (Rm. 214 & 215) March 7-10, 2022



Adjournment