Salina Airport Authority Board of Directors Regular Meeting

November 21, 2018



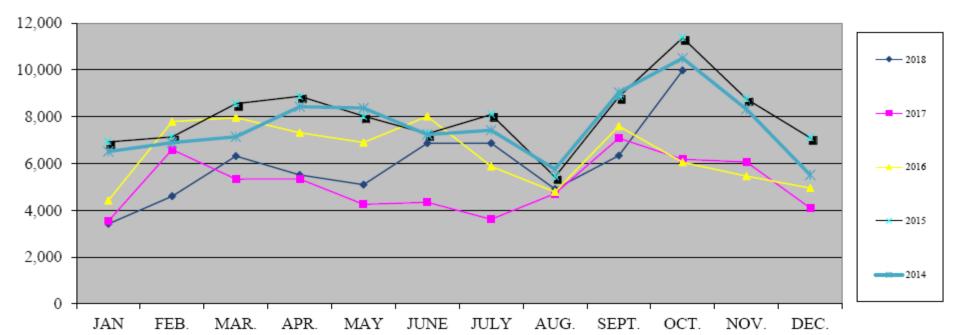
Review of Airport Activity & Financial Reports

Tim Rogers, A.A.E.

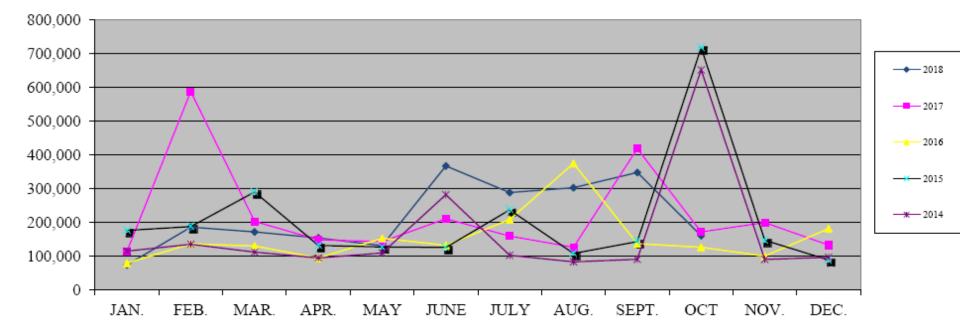
Shelli Swanson, C.M.



Air Traffic



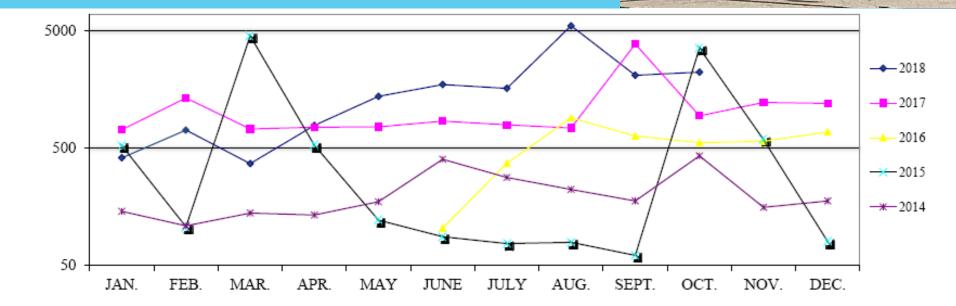




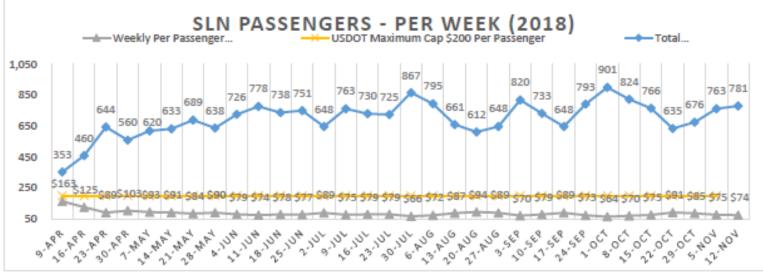
Enplanements

1

DELTA

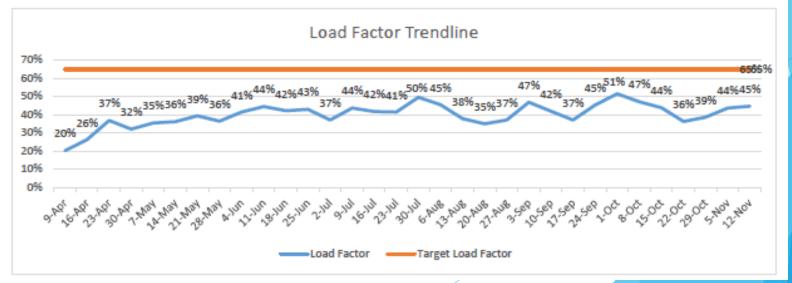


Weekly Enplanements and Load Factor



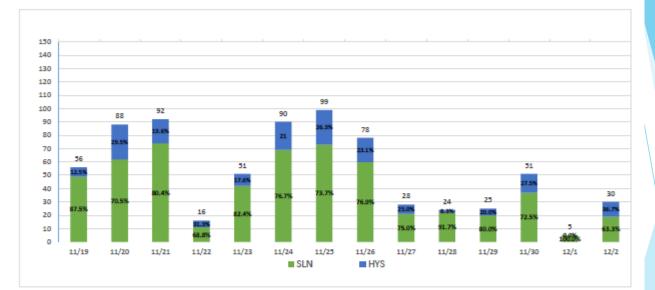
* Subsidy per passenger based on \$57,597/week

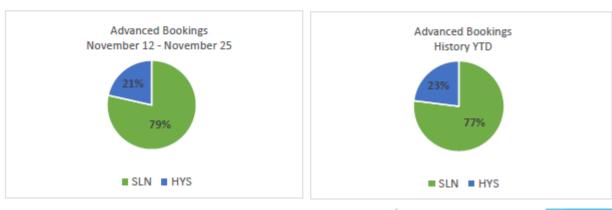
* Passenger numbers reported are unaudited by SKW and subject to change



Advanced Bookings

| 2018 SkyWest Airlines | | | | | | | | | | | | | | |
|---------------------------------|--------|--------|--------|--------|--------|--------|--------|--------|--------|--------|--------|--------|--------|--------|
| Advance Bookings - Enplanements | | | | | | | | | | | | | | |
| Pax Composition (SLN and HYS) | | | | | | | | | | | | | | |
| | Mon | Tue | Wed | Thu | Fri | Sat | Sun | Mon | Tue | Wed | Thu | Fri | Sat | Sun |
| | 11/19 | 11/20 | 11/21 | 11/22 | 11/23 | 11/24 | 11/25 | 11/26 | 11/27 | 11/28 | 11/29 | 11/30 | 12/1 | 12/2 |
| SLN | 49 | 62 | 74 | 11 | 42 | 69 | 73 | 60 | 21 | 22 | 20 | 37 | 5 | 19 |
| HYS | 7 | 26 | 18 | 5 | 9 | 21 | 26 | 18 | 7 | 2 | 5 | 14 | 0 | 11 |
| Total Pax per day | 56 | 88 | 92 | 16 | 51 | 90 | 99 | 78 | 28 | 24 | 25 | 51 | 5 | 30 |
| Load Factor | 37.33% | 58.67% | 61.33% | 10.67% | 34.00% | 60.00% | 66.00% | 52.00% | 18.67% | 16.00% | 16.67% | 34.00% | 10.00% | 60.00% |





Financial Reports

Salina Airport Authority Profit & Loss Budget Performance

October 2018

| | Oct 18 | Jan - Oct 18 | YTD Budget | \$ Over Budge |
|-------------------------------|---------|--------------|------------|---------------|
| Ordinary Income/Expense | | | | |
| Income | | | | |
| Total Airfield revenue | 62,563 | 662,312 | 581,666 | 80,646 |
| Total Building and land rent | 131,877 | 1,179,687 | 1,122,875 | 56,812 |
| Total Other revenue | 33,034 | 315,403 | 148,751 | 166,652 |
| Uncategorized Income | 0 | 0 | 0 | 0 |
| Total Income | 227,474 | 2,157,402 | 1,853,292 | 304,110 |
| Gross Profit | 227,474 | 2,157,402 | 1,853,292 | 304,110 |
| Expense | | | | |
| Total Administrative expenses | 123,632 | 1,297,386 | 1,194,207 | 103,179 |
| Total Maintenance expenses | 74,384 | 674,911 | 623,892 | 51,019 |
| Total Expense | 198,016 | 1,972,297 | 1,818,099 | 154,198 |
| Net Ordinary Income | 29,458 | 185,105 | 35,193 | 149,912 |
| Other Income/Expense | | | | |
| Total Other Income | 217,380 | 3,409,172 | 2,936,885 | 472,287 |
| Total Other Expense | 287,140 | 2,871,399 | 2,871,399 | 0 |
| Net Other Income | -69,760 | 537,773 | 65,486 | 472,287 |
| t Income | -40,302 | 722,878 | 100,679 | 622,199 |

Financial Reports

Salina Airport Authority Capital Additions Budget vs. Actual As of October 31, 2018

5:03 PM

11/14/2018

Accrual Basis

| ASSETS | Oct 18 | Jan - Oct 8 | Annual Budget | +/- Annual Budget | % of Annual Budget |
|--------------------------------|---------|-------------|------------------|----------------------|-----------------------|
| Total Airfeid | 44,268 | 1,644,269 | 1,742,391 | -98,122 | 94% |
| Total Buildings & Improvements | 30,141 | 84,109 | 45,000 | 39,109 | 187% |
| Total Equipment | 3,560 | 158,791 | 56,650 | 102,141 | 280% |
| Total Land | 32,771 | 843,442 | 1,203,000 | -359,558 | 70% |
| Total Fixed assets at cost | 110,740 | 2,730,611 | 3,047,041 | -316,430 | 90% |



Presentation of the Airport Authority's Automobile, Equipment, Commercial Property, Environmental, Workers' Compensation and **Liability Insurance Coverages** for 2019.

Shelli Swanson, C.M.

James Charlesworth, Charlesworth Associates



Consideration of the Renewal of the Insurance Broker Services Agreement with Lockton Companies, LLC, Kansas City, MO


Tim Rogers, A.A.E. Shelli Swanson, C.M.

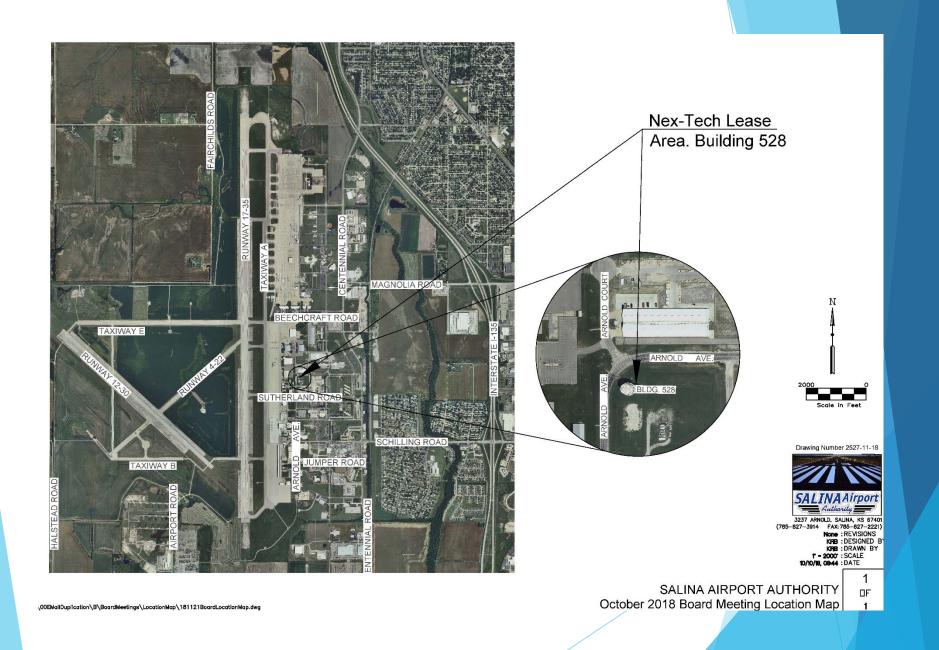
3-Year Term (October 1, 2018 - October 31, 2021)

| 2019 | \$18,000 |
|------|----------|
| 2020 | \$18,500 |
| 2021 | \$19,000 |

Consideration of a Facility/Tower Use Agreement with Nex-Tech, Inc., Lenora, KS for Radio and **Communications** Equipment at 2725 Arnold Avenue

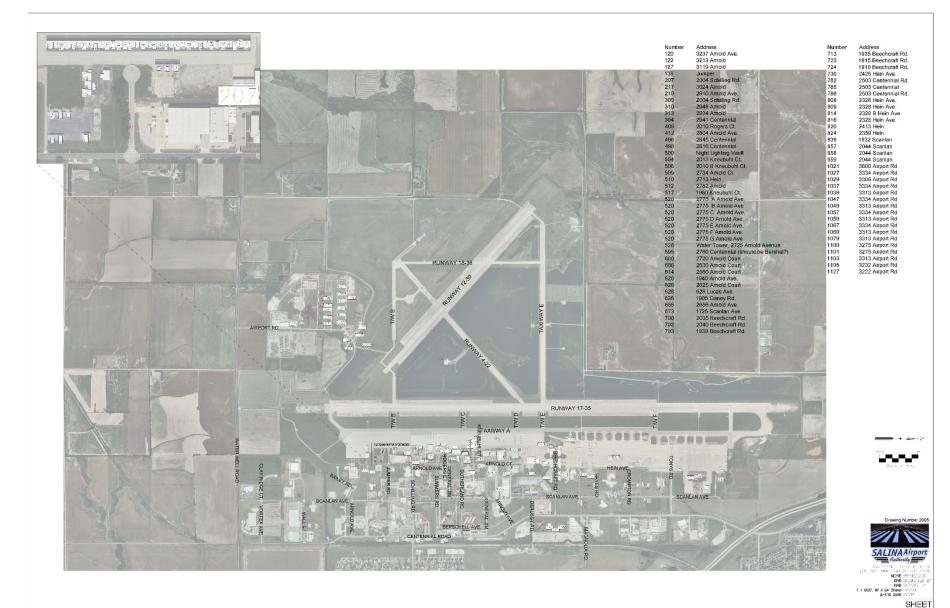
Shelli Swanson, C.M.





Consideration of a Termination Agreement with Tischlerei, LLC. For Unit A, B655.

Tim Rogers, A.A.E.



SALINA AIRPORT AUTHORITY STAFF PLANS Buildings Owned By SAA 5

Presentation of the Draft 2019 Operating Plan and Budget Report

Tim Rogers, A.A.E.

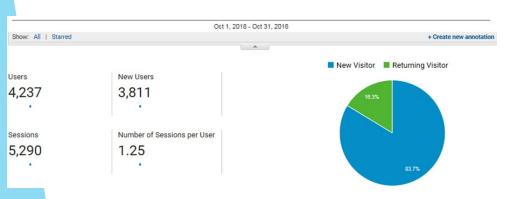
Shelli Swanson, C.M.

2019 Priorities -On Course for Success

- Schilling Project Next Steps
- Hangar H724 Renovation and K-State Global Aeronautics Initiative
- Taxiway Delta Extension, Runway 12/30 and Runway 17/35 design
- Air Service Development and Marketing
- M.J. Kennedy Air Terminal Building Requirements and Study Plan
- Airport and Airport Industrial Center Leasing
- FOL Activity
- Staffing Requirements
- Finance and Administration Priorities
- T-Hangar Construction Feasibility Study

Staff Reports

- Beechcraft Road Reconstruction
- Aircraft Rescue and Fire Fighting (ARFF) Vehicle
- Fossett Plaza
- Terminal Building Overflow Parking Lot
- Terminal Building Signs
- Fly Salina Marketing
- SAA Staff Training









Upcoming Events

- Airport Tours
- Candy Canes and Airplanes
 - Saturday, December 1, 2018
 - 1:00 PM



nabinda Conta at Directori of Institutional Baultia, Karlson State University, 1995 Boward S Hall, Nam ration, KS 66916-681

Polytechnic Campus

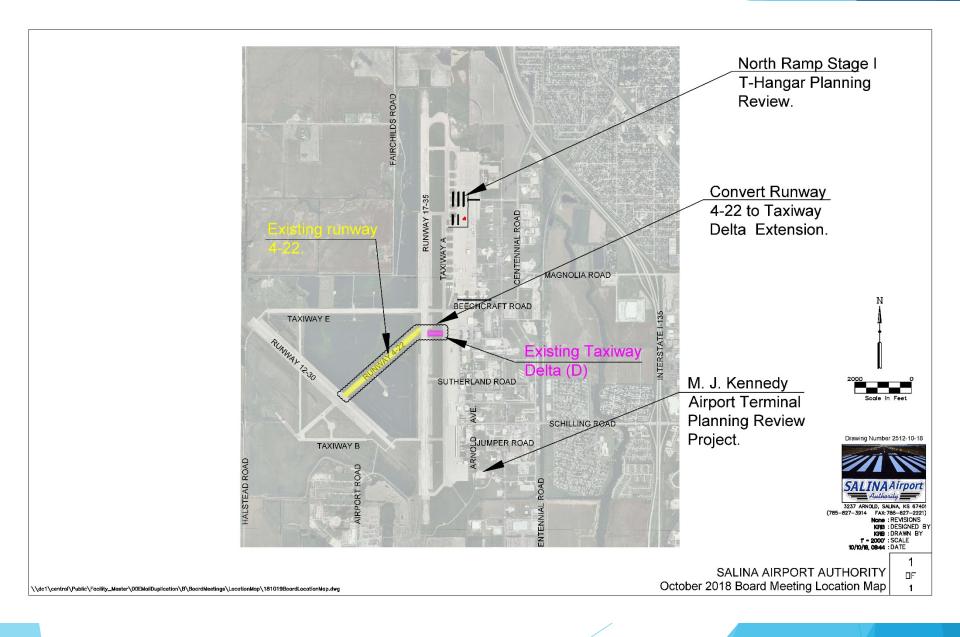
Executive Session



Adjournment

Location Maps

Tim Rogers, A.A.E.



KSLN Tenant and Airfield Diagram

